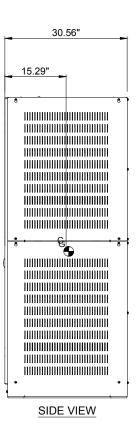


## CAUTION: HIGH VOLTAGE, RISK OF ELECTRICAL SHOCK

- FOLLOW ALL SAFETY PRECAUTIONS WHEN WORKING ON THIS SYSTEM
- ALWAYS WEAR PROPER SAFETY EQUIPMENT INCLUDING EYE PROTECTION



	DRAWING	UPS RATING									
CONFIGURATION		250	kVA	300kVA		400	kVA	500kVA			
	CODE	BREAKER	WIRE	BREAKER	WIRE	BREAKER	WIRE	BREAKER	WIRE		
307	150A	1 x #2	150A	1 x #2	200A	1 x 1/0	250A	1 x 1/0			

THE INFORMATION CONTAINED IN THIS DRAWING IS THE SOLE PROPERTY OF INTRAPACK INDUSTRIES INC. ANY REPRODUCTION IN PART OR WHOLE WITHOUT THE WRITTEN PERMISSION OF INTRAPACK INDUSTRIES INC. IS PROHIBITED.

NO	. DATE	REVISION DESCRIPTION	SY		IGHT: 4,050 I	lbs NO BATTER	IES	ADJACENT REMOTE TOP TERMINAL BATTERY	1
			AKK	JOB NO.	N/A	DATE:	03/03/2021	CABINET SYSTEM - CONFIG #307	I OF
			DESIGNED AND MANUEACTURED BY INTRADACK FOR	QUOTE NO.	N/A	DRAWN BY:	VZ	DRAWING NO.	OF 4
			DESIGNED AND MANUFACTURED BY INTRAPACK FOR  ABB © INTRAPACK 2021	SCALE:	N.T.S.	APPR. BY:		TLE5-24012V-480-6-6D150-250-AR-CJC-CONFIG#307	4

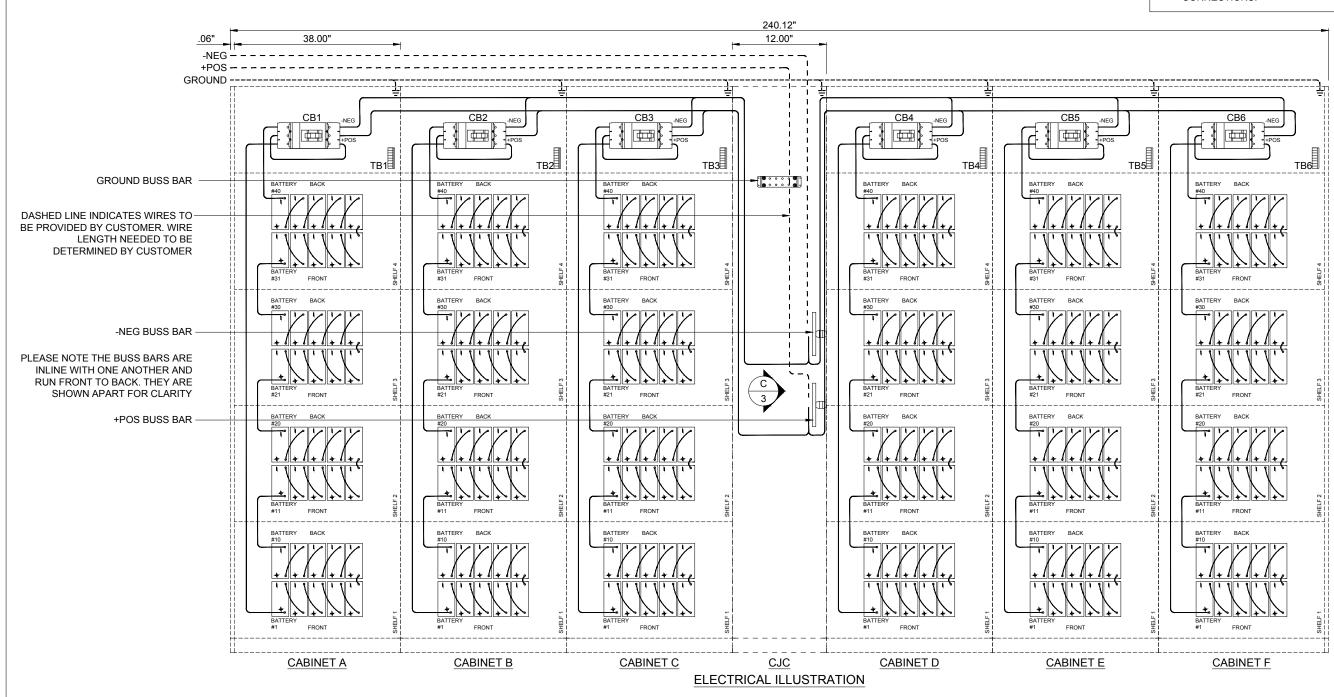
POSITIONING OF COMPONENTS ARE FOR ILLUSTRATION PURPOSES AND MAY NOT BE REPRESENTED IN THE EXACT LOCATION INDICATED.

#### **CAUTION: HIGH VOLTAGE, RISK OF ELECTRICAL SHOCK**

- FOLLOW ALL SAFETY PRECAUTIONS WHEN WORKING ON THIS SYSTEM
- ALWAYS WEAR PROPER SAFETY EQUIPMENT INCLUDING EYE PROTECTION

# **GENERAL NOTES:**

- ONLY QUALIFIED TECHNICIANS SHOULD PERFORM INSTALLATION OR MAINTENANCE OF THIS BATTERY SYSTEM.
- 2. ALL TOOLS SHOULD BE INSULATED TO PREVENT ELECTRICAL SHOCK.
- OPEN DISCONNECTS BEFORE INSTALLATION OR MAINTENANCE.
- CHECK DC VOLTAGE AT BATTERY OUTPUT AND UPS OUTPUT TO ENSURE PROPER POLARITY BEFORE MAKING FINAL CONNECTIONS.



THE INFORMATION CONTAINED IN THIS DRAWING IS THE SOLE PROPERTY OF INTRAPACK INDUSTRIES INC. ANY REPRODUCTION IN PART OR WHOLE WITHOUT THE WRITTEN PERMISSION OF INTRAPACK INDUSTRIES INC. IS PROHIBITED.

NO.	DATE	REVISION DESCRIPTION

DESIGNED AND MANUFACTURED BY INTRAPACK FOR ABB © INTRAPACK 2021

ADJACENT RE	TEM WEIGHT: 4,050 lbs NO BATTERIES				
CABINE	03/03/2021	DATE:	N/A	JOB NO.	
	VZ	DRAWN BY:	N/A	QUOTE NO.	
TLE5-24012V-480-6		APPR. BY:	N.T.S.	SCALE:	

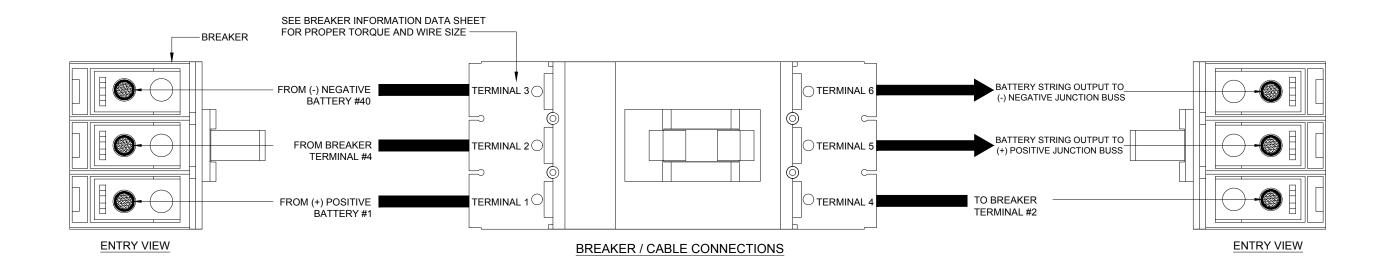
EMOTE TOP TERMINAL BATTERY ET SYSTEM - CONFIG #307 OF DRAWING NO. -6-6D150-250-AR-CJC-CONFIG#307

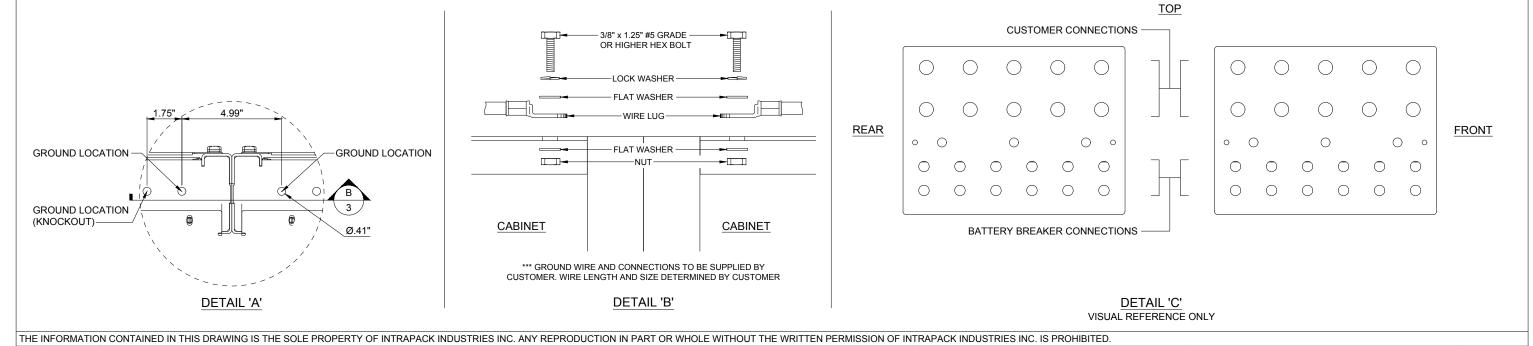
2

4

# CAUTION: HIGH VOLTAGE, RISK OF ELECTRICAL SHOCK

- FOLLOW ALL SAFETY PRECAUTIONS WHEN WORKING ON THIS SYSTEM
- ALWAYS WEAR PROPER SAFETY EQUIPMENT INCLUDING EYE PROTECTION





NO. DATE REVISION DESCRIPTION	SYS	SYSTEM WEIGHT: 4,050 lbs NO BATTERIES				ADJACENT REMOTE TOP TERMINAL BATTERY	3
		JOB NO.	N/A	DATE:	03/03/2021	CABINET SYSTEM - CONFIG #307	<b>5</b>
	DESIGNED AND MANUFACTURED BY INTRAPACK FOR	UOTE NO.	N/A	DRAWN BY:	VZ	DRAWING NO.	<b>1</b>
		SCALE:	N.T.S.	APPR. BY:		TLE5-24012V-480-6-6D150-250-AR-CJC-CONFIG#307	4



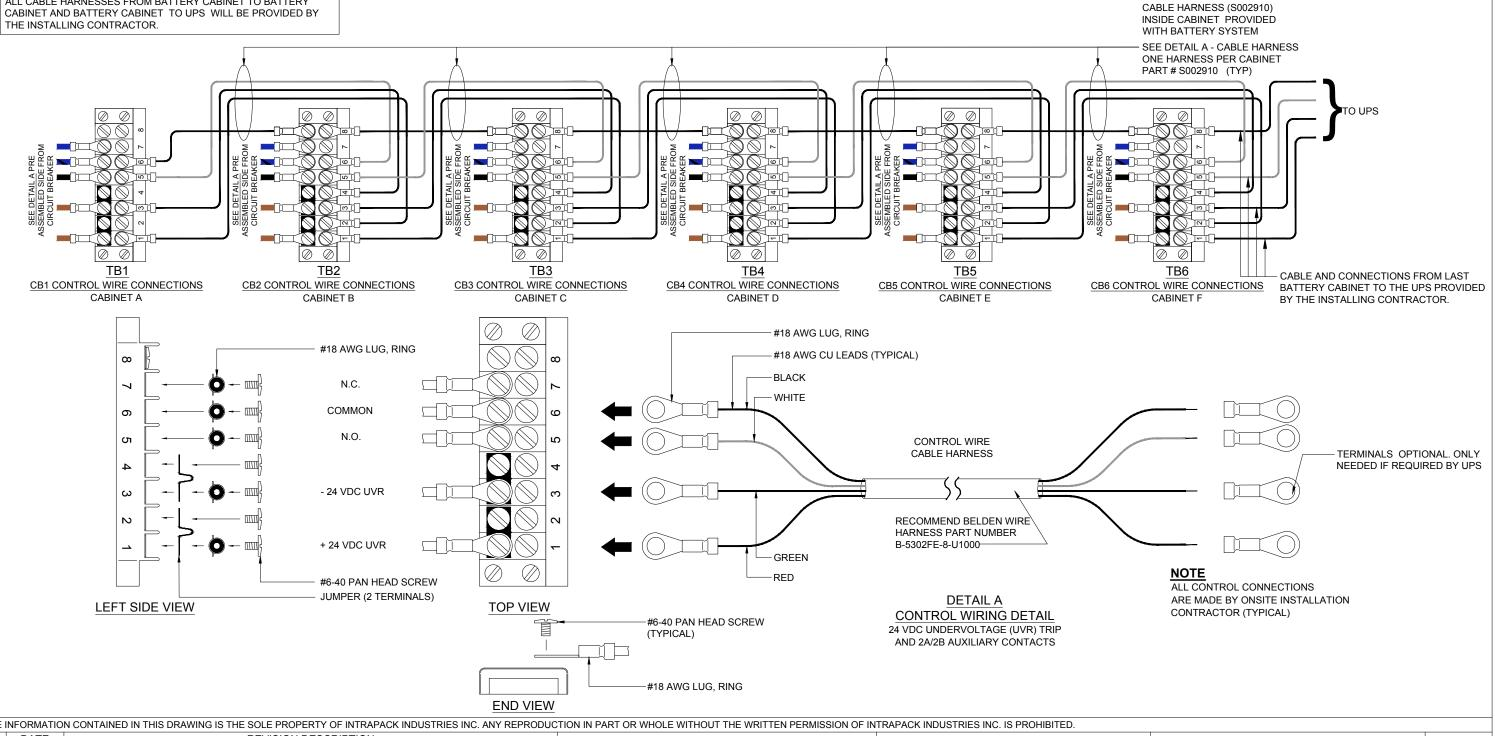
### ADJACENT REMOTE BATTERY CABINET SYSTEM:

ALL CABLE HARNESSES FROM BATTERY CABINET TO BATTERY CABINET WILL BE PROVIDED. THE BATTERY CABINET TO UPS CABLE HARNESS WILL BE PROVIDED BY THE INSTALLING CONTRACTOR.

#### REMOTE BATTERY CABINET SYSTEM:

ADJACENT BATTERY CABINET SYSTEM:

ALL CABLE HARNESSES FROM BATTERY CABINET TO BATTERY



THE INFORMATION CONTAINED IN THIS D	PRAWING IS THE SOLE PROPERTY OF INTRAPACK INDUSTRIES INC	C. ANY REPRODUCTION IN PART OR WHOLE WITHOUT THE WRITTEN	I PERMISSION OF INTRAPACK INDUSTRIES INC. IS PROHIBITED.

NO. DATE REVISION DESCRIPTION	SYSTE	SYSTEM WEIGHT: 4,050 lbs NO BATTERIES				ADJACENT REMOTE TOP TERMINAL BATTERY	1
	<b>AKK</b> JOB	OB NO.	N/A	DATE:	03/03/2021	CABINET SYSTEM - CONFIG #307	<b>+</b>
	DESIGNED AND MANUFACTURED BY INTRAPACK FOR	OTE NO.	N/A	DRAWN BY:	VZ	DRAWING NO.	OF <b>∕</b> I
		CALE:	N.T.S.	APPR. BY:		TLE5-24012V-480-6-6D150-250-AR-CJC-CONFIG#307	4