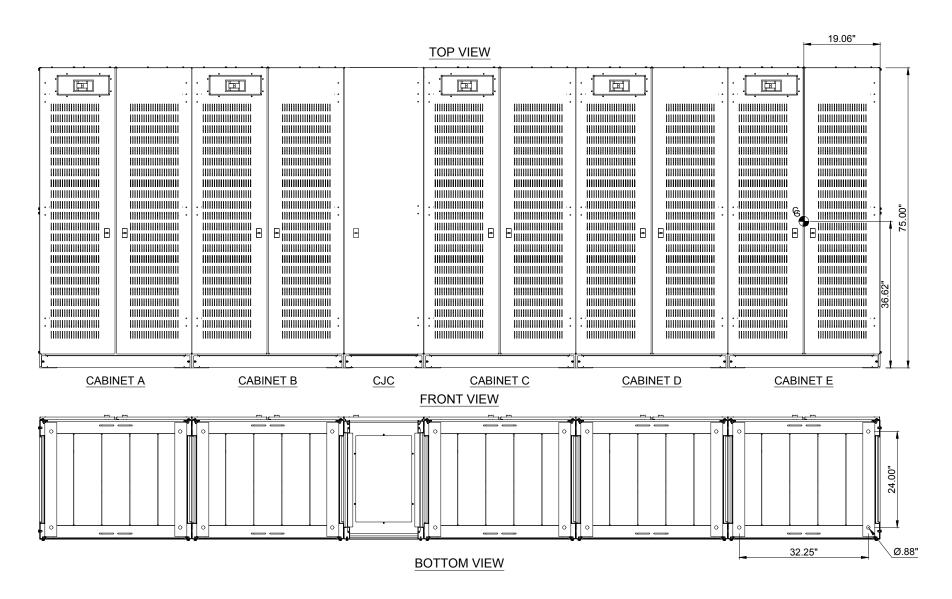


# CAUTION: HIGH VOLTAGE, RISK OF ELECTRICAL SHOCK

- FOLLOW ALL SAFETY PRECAUTIONS WHEN WORKING ON THIS SYSTEM
- ALWAYS WEAR PROPER SAFETY EQUIPMENT INCLUDING EYE PROTECTION



-	30.56"
-	15.29"
8	
	SIDE VIEW

DRAWING	UPS RATING				
CONFIGURATION	1000kVA				
CODE	BREAKER	WIRE			
308	600A	2 x 2/0			

THE INFORMATION CONTAINED IN THIS DRAWING IS THE SOLE PROPERTY OF INTRAPACK INDUSTRIES INC. ANY REPRODUCTION IN PART OR WHOLE WITHOUT THE WRITTEN PERMISSION OF INTRAPACK INDUSTRIES INC. IS PROHIBITED.

NO.	DATE	REVISION DESCRIPTION	A = = = =	SYSTEM WE	IGHT: 3,375	lbs NO BATTER	IES	ADJACENT REMOTE TOP TERMINAL BATTERY	1
			AKK	JOB NO.	N/A	DATE:	03/03/2021	CABINET SYSTEM - CONFIG #308	I
			DESIGNED AND MANUFACTURED BY INTRAPACK FOR	QUOTE NO.	N/A	DRAWN BY:	VZ	DRAWING NO.	OF   <b>4</b>
			ABB © INTRAPACK 2021	SCALE:	N.T.S.	APPR. BY:		TLE5-20012V-480-5-5D600-AR-CJC-CONFIG#308	4

POSITIONING OF COMPONENTS ARE FOR ILLUSTRATION PURPOSES AND MAY NOT BE REPRESENTED IN THE EXACT LOCATION INDICATED.

## CAUTION: HIGH VOLTAGE, RISK OF ELECTRICAL SHOCK

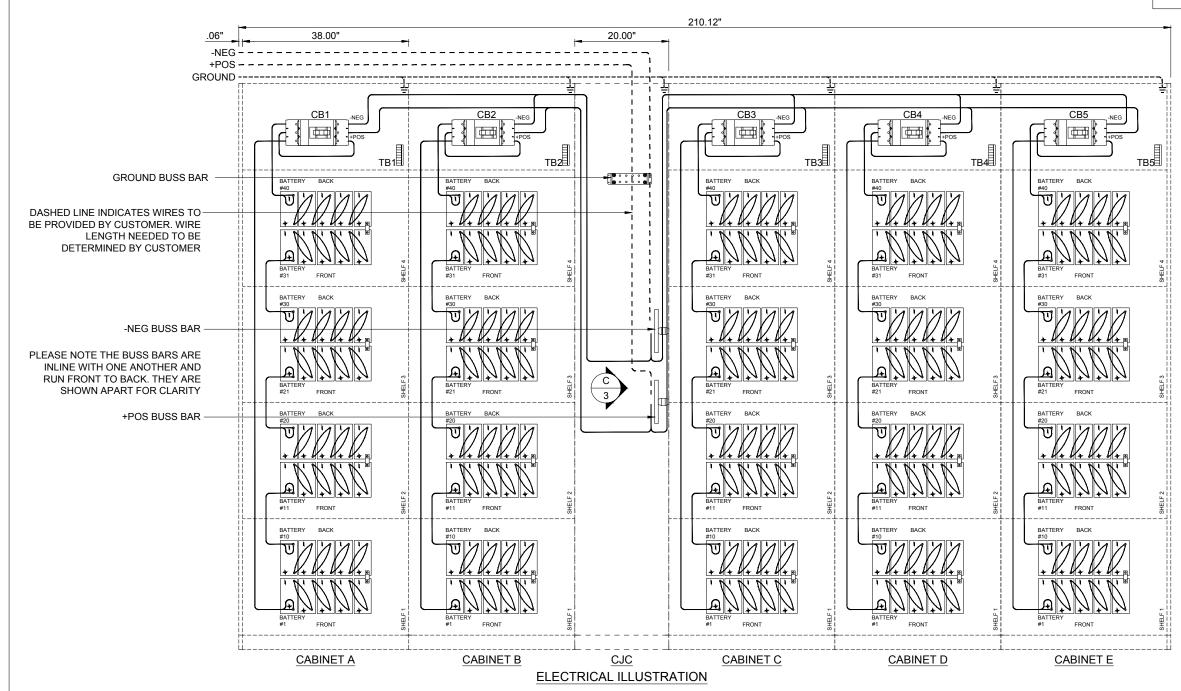
- FOLLOW ALL SAFETY PRECAUTIONS WHEN WORKING ON THIS SYSTEM
- ALWAYS WEAR PROPER SAFETY EQUIPMENT INCLUDING EYE PROTECTION

# **GENERAL NOTES:**

- ONLY QUALIFIED TECHNICIANS SHOULD PERFORM INSTALLATION OR MAINTENANCE OF THIS BATTERY SYSTEM.
- 2. ALL TOOLS SHOULD BE INSULATED TO PREVENT ELECTRICAL SHOCK.
- 3. OPEN DISCONNECTS BEFORE INSTALLATION OR MAINTENANCE.
- 4. CHECK DC VOLTAGE AT BATTERY OUTPUT AND UPS OUTPUT TO ENSURE PROPER POLARITY BEFORE MAKING FINAL CONNECTIONS.

OF

4



THE INFORMATION CONTAINED IN THIS DRAWING IS THE SOLE PROPERTY OF INTRAPACK INDUSTRIES INC. ANY REPRODUCTION IN PART OR WHOLE WITHOUT THE WRITTEN PERMISSION OF INTRAPACK INDUSTRIES INC. IS PROHIBITED.

NO.	DATE	REVISION DESCRIPTION

DESIGNED AND MANUFACTURED BY INTRAPACK FOR ABB © INTRAPACK 2021

SYSTEM WEIGHT: 3,375 lbs NO BATTERIES				ADJACENT REMOTE TOP TERMINAL BATTERY
JOB NO.	N/A	DATE:	03/03/2021	CABINET SYSTEM - CONFIG #308
QUOTE NO.	N/A	DRAWN BY:	VZ	DRAWING NO.
SCALE:	N.T.S.	APPR. BY:		TLE5-20012V-480-5-5D600-AR-CJC-CONFIG#308

# CAUTION: HIGH VOLTAGE, RISK OF ELECTRICAL SHOCK

- FOLLOW ALL SAFETY PRECAUTIONS WHEN WORKING ON THIS SYSTEM
- ALWAYS WEAR PROPER SAFETY EQUIPMENT INCLUDING EYE PROTECTION

3

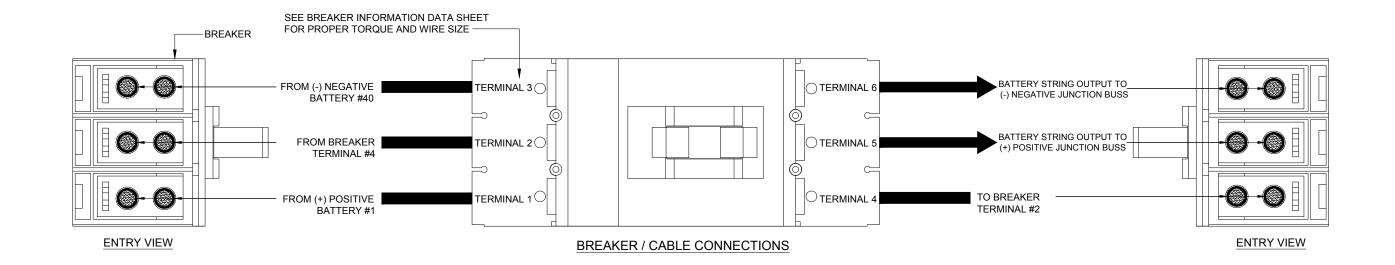
OF

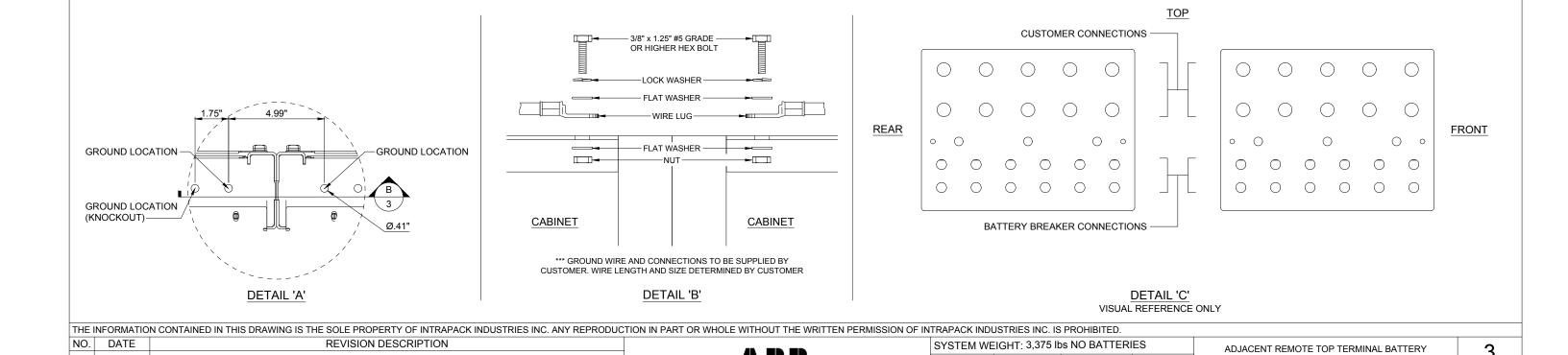
4

CABINET SYSTEM - CONFIG #308

DRAWING NO.

TLE5-20012V-480-5-5D600-AR-CJC-CONFIG#308





DESIGNED AND MANUFACTURED BY INTRAPACK FOR

ABB © INTRAPACK 2021

JOB NO.

QUOTE NO.

SCALE:

N/A

N.T.S.

DATE:

DRAWN BY:

APPR. BY:

03/03/2021

VΖ

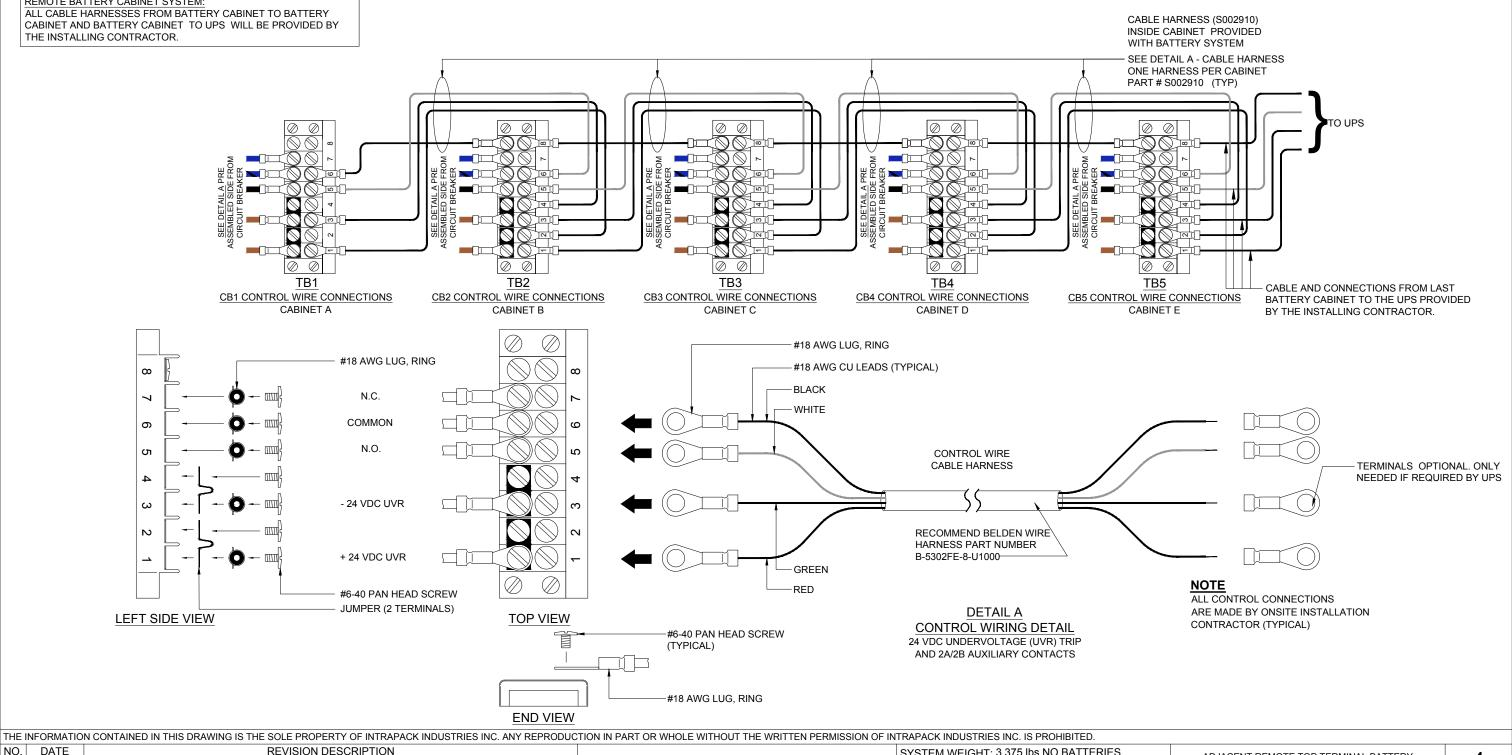


# ADJACENT BATTERY CABINET SYSTEM: ALL CABLE HARNESSES ARE PROVIDED IN BOTH THE BATTERY CABINET TO BATTERY CABINET CONNECTION INCLUDING THE BATTERY CABINET CABLE HARNESS TO THE UPS.

## ADJACENT REMOTE BATTERY CABINET SYSTEM:

ALL CABLE HARNESSES FROM BATTERY CABINET TO BATTERY CABINET WILL BE PROVIDED. THE BATTERY CABINET TO UPS CABLE HARNESS WILL BE PROVIDED BY THE INSTALLING CONTRACTOR.

## REMOTE BATTERY CABINET SYSTEM:



NO. DATE	REVISION DESCRIPTION	ARR		IGHT: 3,375	lbs NO BATTER	IES	ADJACENT REMOTE TOP TERMINAL BATTERY	1
		ABB	JOB NO.	N/A	DATE:	03/03/2021	CABINET SYSTEM - CONFIG #308	<b>T</b>
		DESIGNED AND MANUFACTURED BY INTRAPACK FOR	QUOTE NO.	N/A	DRAWN BY:	VZ	DRAWING NO.	<b>1</b>
		ABB © INTRAPACK 2021	SCALE:	N.T.S.	APPR. BY:		TLE5-20012V-480-5-5D600-AR-CJC-CONFIG#308	4