CYLON

Room Temperature Sensor WRF04PT

The Cylon Room Temperature Sensors are surface mounting room temperature sensors and operating panels, designed for

- temperature measurement
- integrated manual control of HVAC applications (change set point, change occupancy)

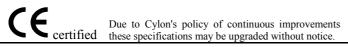


Specifications

Sensor Type:	1x 10k3A1
Measuring range	-35°C to +70°C
Accuracy	±0.2°C from 0°C to 70°C
Potentiometer (P)	5kW 3-wire, max load 0,25W
Occupancy Switch (T)	close contact, max. load 600mW
Connection	Terminal screws, max. 1,5mm ²
Housing	for wall mounting, material ASA, colour pure white, similar to RAL9010
Protection	IP20
Cable entry	from behind or side-mounted entry from top/below
Ambient temperature	< 50°C
Ambient humidity	< 85%rF, no condensation

Norms and Standards

CE-Conformity	89/336/EWG Electromagnetic compatibility
Standards	EN 60730-1: 2000







Installation

Mounting Considerations

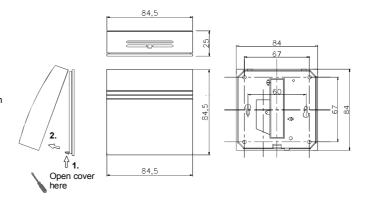
This sensor is attached by means of rawl plugs and screws (not supplied) to the smooth wall surface.

For wiring, the snap-on lid must be separated from the base plate.

The Sensor must be installed at a position in the room that is representative of the typical room temperature.

Direct sunlight and draughts should be avoided.

Conduits into the sensor box must be sealed to avoid any draught causing errors in the sensor reading.



Location and accuracy of room sensors

Sensors should be mounted at locations where the air temperature is representative of the air temperature throughout the room. It is important that the flush mounting socket is completely closed at the wall side, so that the circulation of air may take place only through the gaps in the cover. Otherwise, errors in temperature measurement will occur.

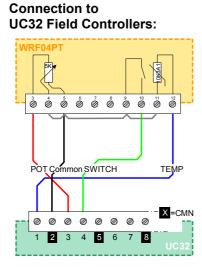
The temperature sensor should not be blocked by furniture etc.

Mounting places next to doors (where draughts may occur) or windows (colder outside wall) should be avoided.

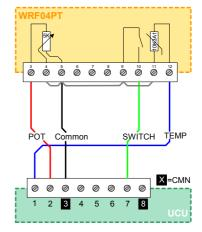
Various wall types (brick, concrete, dividing and hollow brickwork) have different behaviour with regard to thermal variations. A solid concrete wall responds to thermal fluctuations within a room in a much more slowly than a light-weight structure wall. As a result, room temperature sensors installed in flush boxes have a longer response time to variations in air temperature. In extreme cases they may detect the radiant heat of the wall rather than the air temperature in the room. The quicker the thermal response (temperature acceptance) of the wall, or the longer the selected scanning interval of the temperature sensor, the smaller this effect will be.

Terminal Connection

Connection to UC32 Field Controllers:



Connection to UCU Field Controllers:



Note: To avoid self-heating, which can affect the accuracy of measurement, the wire current should not exceed 1mA.

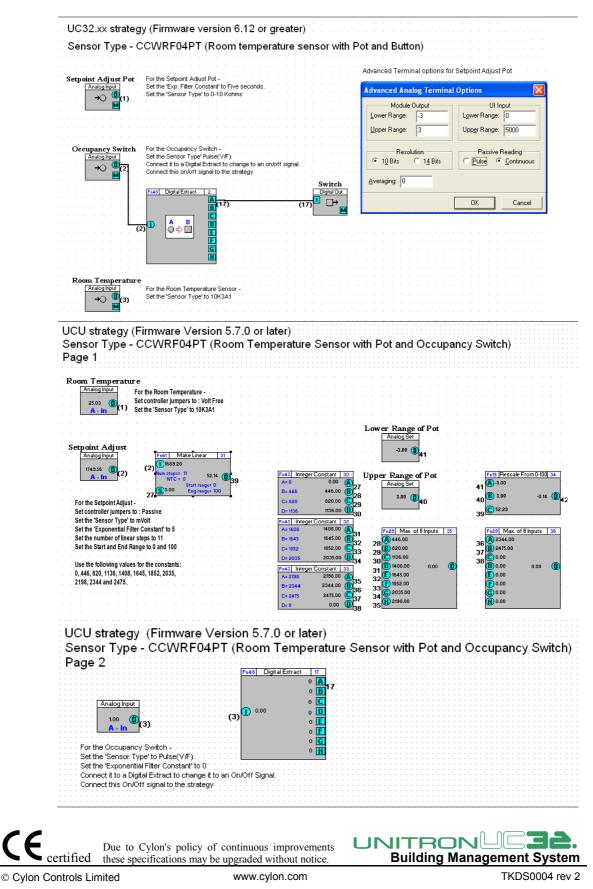






Application:

The following sample strategies show how inputs from these sensors may be processed by UnitronUC32 Field Controllers





ABOUT UNITRONUC32

Cylon sensors are part of the UnitronUC32 range of products, which offers the following benefits:

Unique Flexibility with UniPut[™] I/O

The UnitronUC32 range uniquely presents UniPut I/O, a revolutionary answer to flexible point configuration, offering maximized utilisation of controller capacity along with flexibility in strategy changes. Built on a modern, web-based architecture, the UnitronUC32 range has a wide application scope with the flexibility of being stand-alone or network enabled. Easily customisable, the UnitronUC32 range has optional internal or external keypads for a powerful yet user-friendly interface, matched by extensive monitoring and logging capabilities.

Cost Effective, low entry point for building control.

The UnitronUC32 range offers reduced costs in terms of training, implementation, rollout and maintenance. Modular, extendible packages along with low installation costs mean a low entry point for building control. Advanced web based technology provides expanded facilities for maintenance personnel, while day to day access is offered via intuitive web pages. The future proof UnitronUC32 range provides forward & backward compatibility, meaning an effortless upgrade path for existing Unitron Systems.

Highly programmable and extendable through web enabled HVAC technology

The UnitronUC32 range offers an advanced, web based, 32-bit architecture, with advanced programmability through the UnitronUC32 Engineering Centre. Inbuilt diagnostics along with expanded data logging and strategy storage is further enhanced by UniPut I/O, offering up to 8 Universal inputs, up to 8 UniPut connections (AI/DI/AO/DO) and up to 8 UniPut I/O with relays.

