CAUTION:

HIGH CENTER OF GRAVITY - USE CAUTION WHEN MOVING CABINET

ONLY PERSONNEL TRAINED TO MOVE HEAVY EQUIPMENT SHOULD HANDLE THESE BATTERY SYSTEMS

USE A FORKLIFT OR SIMILAR DEVICE WITH APPROPRIATE LIFTING CAPACITY TO LIFT THE CABINET.

NOTE THE CENTER
OF GRAVITY MEASUREMENT

MOVE SLOWLY WHEN HANDLING. AVOID BOUNCING THE CABINET WHILE MOVING. THE CABINET COULD FALL FORWARD OR SIDEWAYS IF HANDLED ROUGHLY.

CABINET SYSTEMS ARE HEAVY AND COULD WEIGH AS MUCH AS 9,000 LBS PER CABINET OR MORE.

STEPS FOR BATTERY CABINET INSTALLATION PROCEDURE

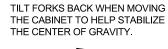
- 1. TO HELP PREVENT DAMAGE, ALL PANELS FROM ALL BATTERY CABINETS SHOULD BE LABELED TO THEIR PROSPECTIVE CABINET, REMOVED AND PUT ASIDE IN A SAFE LOCATION WHILE MOVING THE CABINETS TO FINAL INSTALL POSITION.
- 2. INSTALL AND ALIGN THE FIRST CABINET, THEN EACH CABINET ADJACENT TO EACH OTHER. REFER TO PAGE 3 FOR PROPER LINE UP.
- 3. ROUTE THE POWER CABLES AS SHOWN ON SHEET 4.
- 4. INSTALL SIDE PANEL ONTO THE OPEN SIDES OF THE BATTERY CABINET. INSTALL THE DOORS AND LOCK WHEN NOT OPEN FOR MAINTENANCE.
- 5. THE CABINET MUST BE ANCHORED TO THE FLOOR FOR SEISMIC SENSITIVE AREAS. AND TO MAINTAIN THE SEISMIC INTEGRITY OF THE BATTERY CABINET. ANCHORING HARDWARE IS NOT INCLUDED. CONTACT INTRAPACK TO PURCHASE ANCHORING HARDWARE

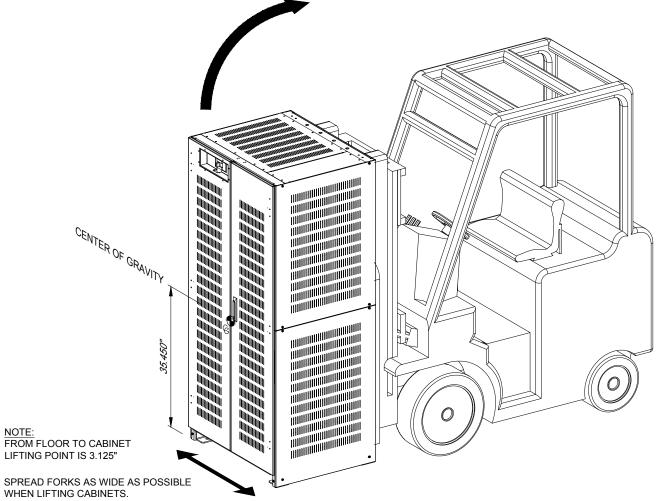
CAUTION: HIGH VOLTAGE, RISK OF ELECTRICAL SHOCK

- FOLLOW ALL SAFETY PRECAUTIONS WHEN WORKING ON THIS SYSTEM
- ALWAYS WEAR PROPER SAFETY EQUIPMENT INCLUDING EYE PROTECTION

> IMPORTANT<

* REVIEW THE DRAWINGS AND READ ALL
INFORMATION BEFORE PROCEEDING WITH MOVING
AND INSTALLING THESE BATTERY CABINETS





MOVING A BATTERY CABINET DO NOT LIFT THE CABINET HIGHER THAN NECESSARY TO CLEAR THE FLOOR WHEN MOVING

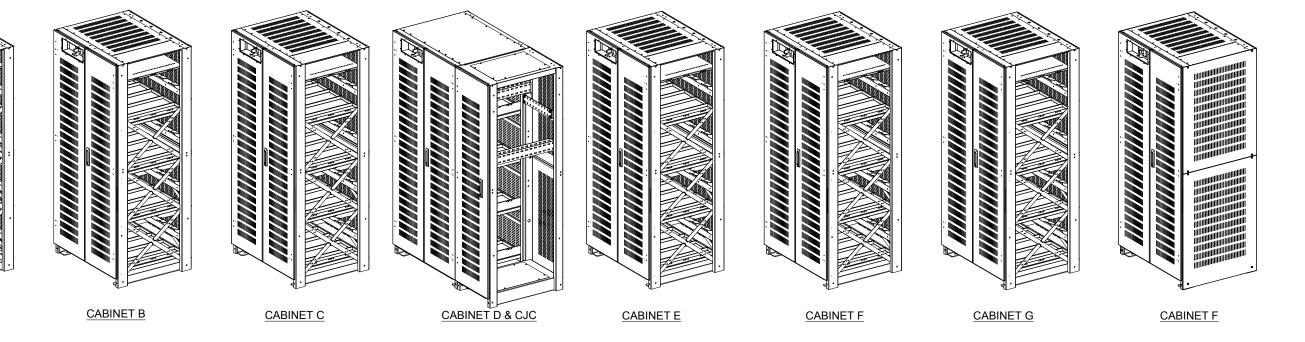


NO BATE	DEL COLON DESCRIPTION	TELL ROBOTION IN TAKE OR WHOLE WITHOUT THE WRITTER	ENVIOLENCE INTO A MORE INDUCTIVE INC. ICT NOT IIBITEB.
THE INFORMATION CONTAINED	D IN THIS DRAWING IS THE SOLE PROPERTY OF INTRAPACK INDUSTRIES INC. AN'	✓ REPRODUCTION IN PART OR WHOLE WITHOUT THE WRITTEN F	PERMISSION OF INTRAPACK INDUSTRIES INC. IS PROHIBITED

NC	. DATE	REVISION DESCRIPTION		® 10650 MARKISON ROAD	SYSTEM WE	IGHT: 46, 920	lbs		ADJACENT REMOTE TOP TERMINAL	1
			IntraPack	DALLAS, TX. 75238 PHONE: 214-348-7105	JOB NO.	N/A	DATE:	02/01/2021	BATTERY CABINET SYSTEM	OF.
			WWW.INTRAPACK.COM	EMAIL: SALES@INTRAPACK.COM	QUOTE NO.	IPC20-1037	DRAWN BY:	VZ	DRAWING NO.	
			WWW.INTRAPACK.COM	© INTRAPACK 2020	SCALE:	N.T.S.	APPR. BY:		IP5-320P545-480-8-8D600-AR-JC	6

CAUTION: HIGH VOLTAGE, RISK OF ELECTRICAL SHOCK

- FOLLOW ALL SAFETY PRECAUTIONS WHEN WORKING ON THIS SYSTEM
- ALWAYS WEAR PROPER SAFETY EQUIPMENT INCLUDING EYE PROTECTION




ISOMETRIC BATTERY CABINET VIEW

CABINET A



THE	FORMATIO	N CONTAINED IN THIS DRAWING IS THE SOLE PROPERTY OF INTRAPACK INDUSTRIES INC. ANY REPRODUCT	TION IN PART OR WHOLE WITHOU	UT THE WRITTEN PERMISSION OF IN	TRAPACK INDU	JSTRIES INC. IS	PROHIBITED.			
NO.	DATE	REVISION DESCRIPTION		SYSTEM WE	IGHT: 46, 920	lbs		ADJACENT REMOTE TOP TERMINAL	2	
			IntraPack	DALLAS, TX. 75238	JOB NO.	N/A	DATE:	02/01/2021	BATTERY CABINET SYSTEM	_
			III (I GI GON	PHONE: 214-348-7105	QUOTE NO.	IPC20-1037	DRAWN BY:	VZ	DRAWING NO.	OF
			WWW.INTRAPACK.COM	EMAIL: SALES@INTRAPACK.COM		11 020-1007		VZ.		6
				© INTRAPACK 2020	SCALE:	N. I .S.	APPR. BY:		IP5-320P545-480-8-8D600-AR-JC	





DC POWER CABLES FROM CJC TO THE UPS PROVIDED BY OTHERS. REFER TO NEC FOR PROPER AWG SIZE



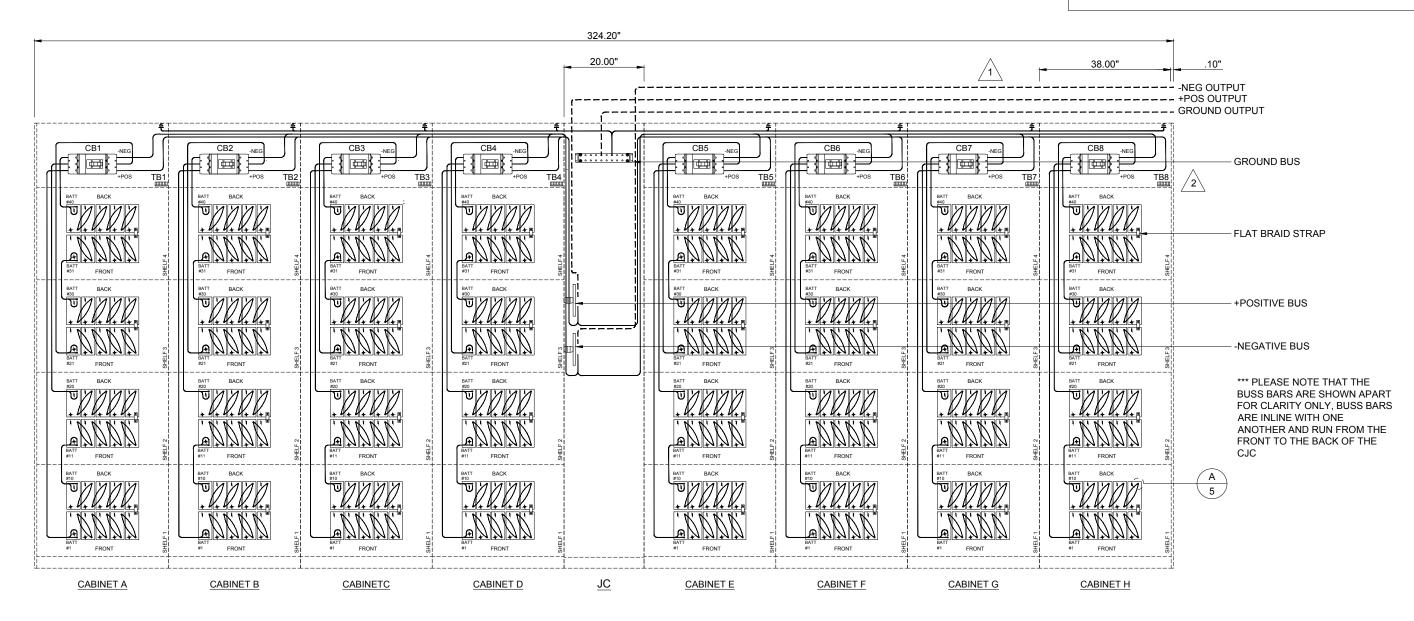
TERMINAL BLOCK TO TERMINAL BLOCK AND TERMINAL BLOCK TO UPS CONTROL WIRING WILL BE 16-20 GA STRANDED, PROVIDED BY OTHERS POSITIONING OF COMPONENTS ARE FOR ILLUSTRATION PURPOSES AND MAY NOT BE REPRESENTED IN THE EXACT LOCATION INDICATED.

CAUTION: HIGH VOLTAGE, RISK OF ELECTRICAL SHOCK

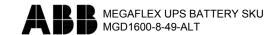
- FOLLOW ALL SAFETY PRECAUTIONS WHEN WORKING ON THIS SYSTEM
- ALWAYS WEAR PROPER SAFETY EQUIPMENT INCLUDING EYE PROTECTION

GENERAL NOTES:

- ONLY QUALIFIED TECHNICIANS SHOULD PERFORM INSTALLATION OR MAINTENANCE OF THIS BATTERY SYSTEM.
- 2. ALL TOOLS SHOULD BE INSULATED TO PREVENT ELECTRICAL SHOCK.
- 3. OPEN DISCONNECTS BEFORE INSTALLATION OR MAINTENANCE.
- CHECK DC VOLTAGE AT BATTERY OUTPUT AND UPS OUTPUT TO ENSURE PROPER POLARITY BEFORE MAKING FINAL CONNECTIONS.



ELECTRICAL ILLUSTRATION

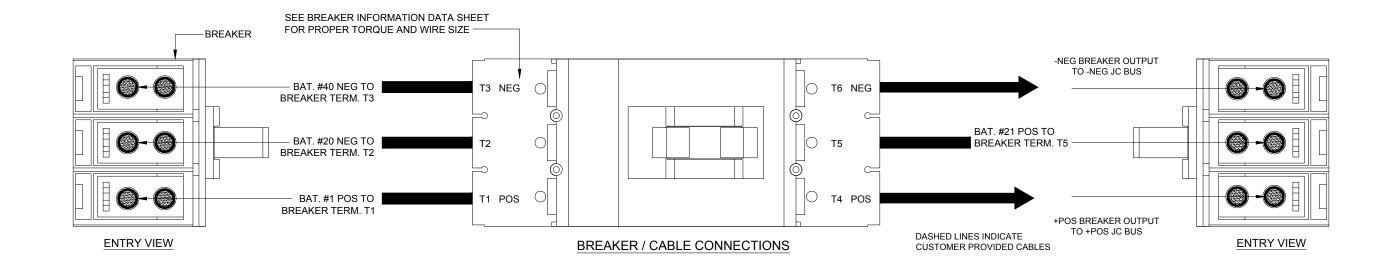


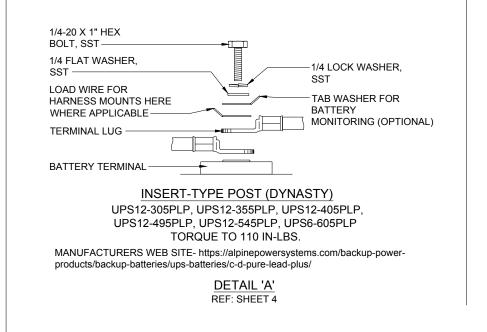
of 6

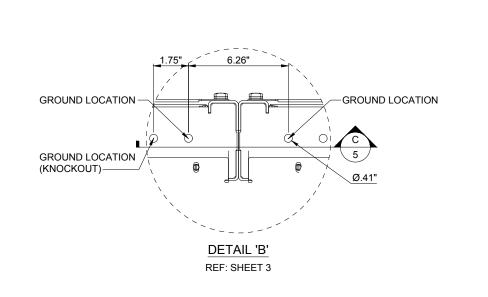
THE	INFORMATIO	N CONTAINED IN THIS DRAWING IS THE SOLE PROPERTY OF INTRAPACK INDUSTRIES INC. ANY REPRODUC	TION IN PART OR WHOLE WITHO	UT THE WRITTEN PERMISSION OF IN	TRAPACK IND	USTRIES INC. IS	PROHIBITED.		
NO.	DATE	REVISION DESCRIPTION		® 10650 MARKISON ROAD	SYSTEM WE	EIGHT: 46, 920	lbs		ADJACENT REMOTE TOP TERMINAL
			IntraPack	DALLAS, TX. 75238	JOB NO.	N/A	DATE:	02/01/2021	BATTERY CABINET SYSTEM
				PHONE: 214-348-7105 EMAIL: SALES@INTRAPACK.COM	QUOTE NO.	IPC20-1037	DRAWN BY:	VZ	DRAWING NO.
			WWW.INTRAPACK.COM	© INTRAPACK 2020	SCALE:	NTS	APPR RY		IP5-320P545-480-8-8D600-ARIC

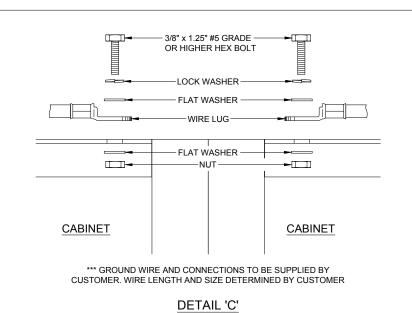
CAUTION: HIGH VOLTAGE, RISK OF ELECTRICAL SHOCK

- FOLLOW ALL SAFETY PRECAUTIONS WHEN WORKING ON THIS SYSTEM
- ALWAYS WEAR PROPER SAFETY EQUIPMENT INCLUDING EYE PROTECTION









MEGAFLEX UPS BATTERY SKU MGD1600-8-49-ALT

THE INFORMATION CONTAINED IN THIS DRAWING IS THE SOLE PROPERTY OF INTRAPACK INDUSTRIES INC. ANY REPRODUCTION IN PART OR WHOLE WITHOUT THE WRITTEN PERMISSION OF INTRAPACK INDUSTRIES INC. IS PRO	HE INF	IFORMATION	CONTAINED II	N THIS DRAWING	IS THE SOLE PRO	PERTY OF INTRAF	PACK INDUSTRIES I	NC. ANY REPRODUC	CTION IN PART O	OR WHOLE WITHOUT	THE WRITTE	N PERMISSION	OF INTRAPACK II	NDUSTRIES INC	C. IS PROHIB
--	--------	-------------------	--------------	----------------	-----------------	-----------------	-------------------	------------------	-----------------	------------------	------------	--------------	-----------------	---------------	--------------

1111		N CONTAINED IN THIS DRAWING IS THE SOLE PROPERTY OF INTERPACT INDUSTRIES INC. ANT REPRODUC								
NO	DATE	REVISION DESCRIPTION		® 10650 MARKISON ROAD	SYSTEM WE	EIGHT: 46, 920	lbs		ADJACENT REMOTE TOP TERMINAL	5
			IntraPack	DALLAS, TX. 75238	JOB NO.	N/A	DATE:	02/01/2021	BATTERY CABINET SYSTEM	J
			IIILI AF ALR	PHONE: 214-348-7105	JOB NO.	IN/A	DATE.	02/01/2021	BATTERT GABINET GTGTEM	OF
					QUOTE NO.	IPC20-1037	DRAWN BY:	VZ	DRAWING NO.	
			WWW.INTRAPACK.COM	EMAIL: SALES@INTRAPACK.COM		NTO				6
				© INTRAPACK 2020	SCALE:	N.T.S.	APPR. BY:		IP5-320P545-480-8-8D600-AR-JC	



ALL CABLE HARNESSES ARE PROVIDED IN BOTH THE BATTERY CABINET TO BATTERY CABINET CONNECTION INCLUDING THE BATTERY CABINET CABLE HARNESS TO THE UPS.

ADJACENT REMOTE BATTERY CABINET SYSTEM:

ALL CABLE HARNESSES FROM BATTERY CABINET TO BATTERY CABINET WILL BE PROVIDED. THE BATTERY CABINET TO UPS CABLE HARNESS WILL BE PROVIDED BY THE INSTALLING CONTRACTOR.

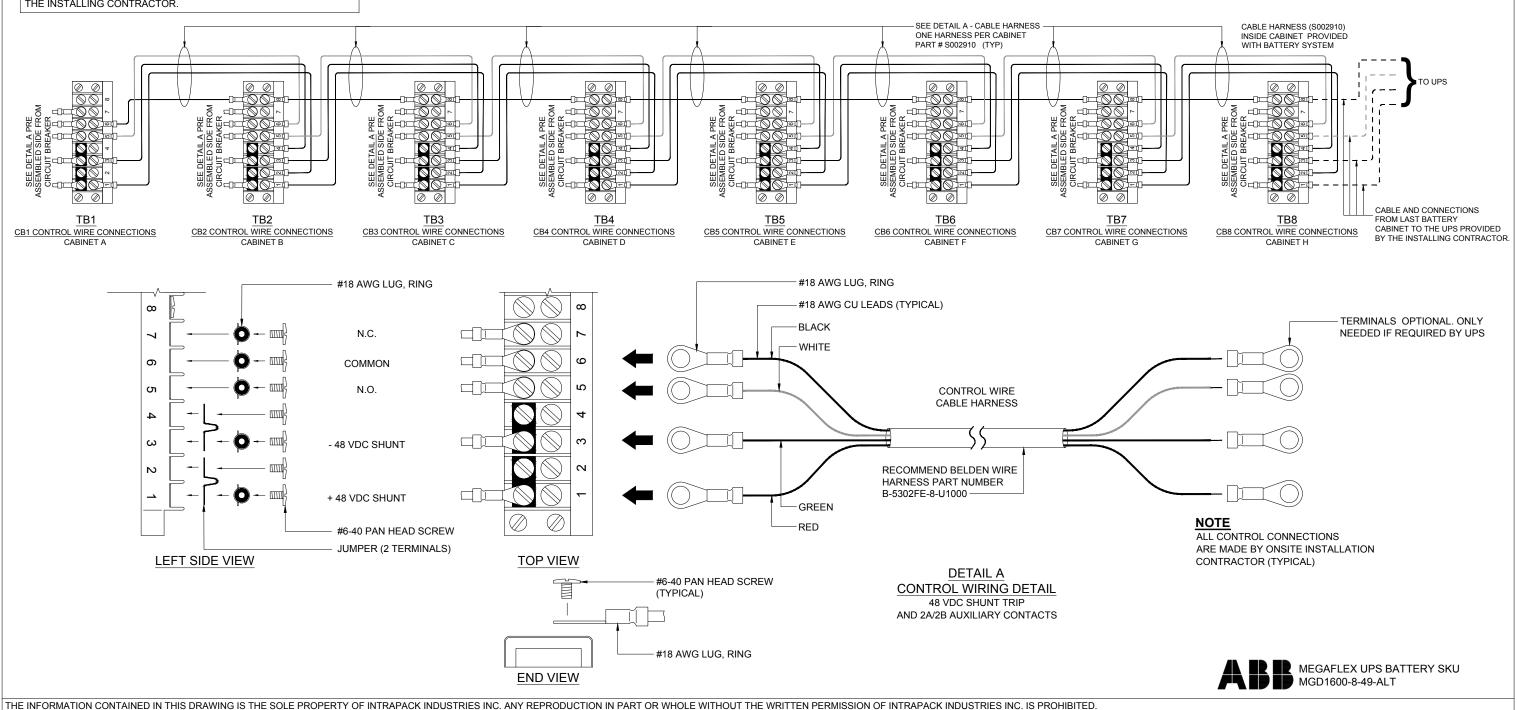
REMOTE BATTERY CABINET SYSTEM:

NO. DATE

REVISION DESCRIPTION

ALL CABLE HARNESSES FROM BATTERY CABINET TO BATTERY CABINET AND BATTERY CABINET TO UPS WILL BE PROVIDED BY THE INSTALLING CONTRACTOR.

CONTROL WIRING ROUTING



® 10650 MARKISON ROAD

PHONE: 214-348-7105

© INTRAPACK 2020

EMAIL: SALES@INTRAPACK.COM

DALLAS, TX. 75238

WWW.INTRAPACK.COM

SYSTEM WEIGHT: 46, 920 lbs

N/A

IPC20-1037

N.T.S.

DATE:

DRAWN BY:

APPR. BY:

02/01/2021

VΖ

JOB NO.

QUOTE NO.

SCALE:

ADJACENT REMOTE TOP TERMINAL

BATTERY CABINET SYSTEM

DRAWING NO.

IP5-320P545-480-8-8D600-AR-JC

6

OF

6