

THREE-PHASE STANDALONE UPS SYSTEM

TLE Series UPS 40–150kVA/kW 480VAC Highly efficient and scalable



TLE UPS systems – overview

Introduction

The TLE Series UPS is a robust, high performance 480/277VAC UPS system suitable for a broad range of mission-critical applications including data centers, data closets, healthcare/medical, telecommunications, transportation, commercial buildings, and industrial critical processes.





Design and performance

The TLE Series UPS uses double conversion technology via a true on-line VFI (voltage frequency independent) design. The IGBT Rectifier provides low input current harmonic distortion and a high input power factor to minimize input feeder sizing. The IGBT Inverter with transformerless output ensures low output voltage distortion and fast transient response to high crest factor loads or step loads.

Multi-mode efficiency

The TLE Series UPS can operate up to 98.9% efficiency when utilized in EcoMode operation. EcoMode continuously monitors the output voltage and frequency, and will instantaneously switch to double conversion mode and inverter usage during voltage and/or frequency disturbances to insure compliance with the ITI (CBEMA) curves for operation on sensitive IT server or other critical loads.

Redundant Parallel Architecture ("RPA")

Redundant Parallel Architecture can be used on TLE Series UPS for up to six (6) modules, for redundancy or capacity means. The RPA system design eliminates single points of failure by using redundant controls and an integrated bypass static switch in each UPS module. The RPA system allows for flexibility in output paralleling cabinet design and usage, including load growth scaleability/expansion capabilities.

Site services and remote monitoring

ABB Critical Power Services offers a wide array of site services, including product startup, preventative maintenance and emergency maintenance. ABB's iUPSguard software allows for remote monitoring of key subsystems within the UPS module and battery, allowing for proactive dispatching and problem resolution when emergency repairs are required.

Features and benefits

- Transformerless design at 277/480VAC to reduce footprint and weight, yet increase reliability.
- High input power factor and use of a IGBT Rectifier eliminates the use of oversized input feeders, and maximizes standby generator compatibility.
- High switching frequency IGBT Inverter provides best-in-class transient response and low output voltage distortion. An output voltage waveform that closely resembles utility power!
- Compact footprint and low audible design, allows for use in most commercial and industrial buildings.
- Reliable paralleling of UPS modules via ABB's RPA design, which eliminates any and all common mode failure points.
- Wide band of acceptable AC input voltage and frequency, that eliminates nuisance transfers to the battery plant, thus maximizing battery jar life.

- Internal battery management and monitoring system (SBM) that enhances battery life and reduces cost of operation. Also eliminates need for costly 3rd party bolt-on battery monitoring systems.
- Optional maintenance bypass capabilities, via external wrap-around cabinetry.
- Optional 208VAC output, via matching stepdown transformer cabinetry.
- Optional output distribution cabinet with panelboard or subfeed circuit breakers.
- Seismic rated IBC and OSHPD listed.
- Two year parts and labor warranty.



TLE Series ease of installation and improved serviceability

Front access

TLE Series is designed to have front access for all the critical components that reduces mean time to repair (MTTR).

Scalability and slide out construction

The TLE Series UPS scales vertically to up to 150kW, and all sub-assemblies are designed to easily slide out for fast maintenance and service. Now you can replace fans, caps, etc. as needed without having to replace the entire power block.

Improved diagnostic

TLE Series new diagnostic features allows to store different wave forms and also provides fan failure detection as well as warning on capacitor life that improves UPS availability and enhances preventive maintenance capabilities.

Standard safety and maintenance feature

To provide enhanced safety and protection the TLE Series UPS has standard built in back-feed protection.



TLE UPS system – display and control panel features

Advanced user interface

The TLE Series UPS is equipped with menu-driven touch screen display panel provides easy to read details on UPS status and metering, parameter settings, UPS configuration. This user-friendly display panel provides:

- Critical measurement of input, output and battery included with mimic diagram.
- Quick operational status.
- Measurement and operational status of RPA system.
- Different access level for user and service.
- Multi-language communication interface supporting: English, German, Italian, Spanish, French, Finnish, Polish, Portuguese, Czech, Slovakian, Chinese, Swedish, Russian and Dutch.





Commands

- Command 1Command 2
- Command 2



RPA

RPA parallel system

Input performance

Clean input performance

The TLE Series IGBT based rectifier and innovative control algorithm ensures an input Total Harmonic Distortion (THDi) of less than 3% and draws a pure sinusoidal waveform from the mains. This also provides UPS input power factor of 0.99.

Advantages

- Saving in the sizing of upfront equipment
 e.g. emergency generators, cablings, and circuit
 breakers
- No disturbances to nearby equipment; eliminate perturbation and outage on upfront electrical equipment, avoiding also any investigation and analysis cost due to malfunction

Programmable soft start

The programmable soft start allows the rectifier to ramp up in a programmable time period thus eliminating in-rush current.

This feature reduces the need of oversizing the input power system (gensets, feeder cables, and overcurrent devices).

Generator compatibility

User-programmable features such as slew rate, phase angle rate-of-change and voltage rate-ofchange allow the UPS to quickly sync to a genset during emergency back-up.

Output performance

Total Harmonic Distortion (THD)

A distorted output voltage waveform affects the proper function of the load's equipment. The TLE Series has very low output voltage THD, even with connected 100% unbalanced or 100% non-linear loads.

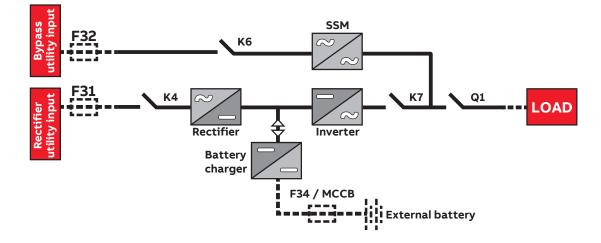
Unity output power factor

- TLE Series with unity output power factor provides more real power. kVA equals KW – no derating with any load.
- Suitable for modern power supply application with unit or capacitive power factor (e.g. new servers generation), crest factor up to 3:1.

Transient response

Transient response is very fast due to control algorithms which ensure very high dynamic stiffness. This reduces the need to oversize the UPS for pulse load applications.

UPS block diagram



Redundant Parallel Architecture (RPA) system configurations

ABB provides RPA, a unique technology that can parallel UPS modules with true redundancy by eliminating any single point of failure. RPA provides a scalable paralleling technique that reduces operating footprint and increases system reliability by eliminating the need for external paralleling equipment and cabinets (centralized bypass and master control). One of the UPS modules in the system intelligently takes the leadership role, while the other UPS modules have access to all control parameters. If one UPS fails to operate, the load is automatically redistributed among the others. If the lead UPS fails to operate, then another UPS automatically takes on the leadership role. ABB's RPA technology is implemented by distributing the control electronics within each UPS module in the system.

RPA system advantages

No single points of failure

The RPA system provides complete redundancy of all critical components, allows paralleling of up to 6 units for increased load capacity or redundancy.

Scalable

The system can be easily expanded for higher capacity and redundancy without any interruption to the critical load or transfer to bypass.

Distributed control logic

Each module in an RPA system has its own operational controller. Each one continuously communicates with all others in order to manage the entire system like a team.

Redundant communication

Redundant high speed bus and control electronics provide higher system reliability.

Online maintenance

N+1 configurations allow maintenance on any single module in the system while other modules provide online protection with battery backup.

Sequential soft start

Provides sequential soft start of each module to reduce instantaneous load on input feeders during mains recovery. This helps avoid over-rating of generator and overheating of cable and fuses.

Smaller footprint

RPA eliminates the centralized control and external static bypass cabinet.

01 Standard RPA™ configuration: True redundancy with distributed control and bypass

RPA configuration

Configurable up to 6 units in parallel

- Future expansion
- Safe and reliable power supply
- Redundant communication bus
- · Easy to install and maintain
- Easy system upgrade/downgrade
- Maintenance operation without
 load interruption

01



Lithium-ion battery system for ABB UPS solutions

Product description

Key features and benefits



Up to 50% reduced footprint and volume
Lower rental fees and more room for UPS' power expansion



- Up to 80% reduced weight
- Reduced civil engineer overhead – more room for UPS's power expansion



15 years design life
10 years performance warranty – lower total cost of ownership



Up to 3 times higher in power efficiency
Buy what you need – less battery modules for same power discharge



Battery management
 system
 Higher safety
 protection. Reduced
 maintenance costs and
 risks for unexpected
 outages

Switchgear

Switched-mode power supply (SMPS)

Battery module



Lithium-ion battery solutions for standby applications like:

- Data centers (e.g. co-location, control rooms)
- Healthcare (e.g. hospitals and medical centers)
- Building infrastructures (e.g. financial institutions, education centers)
- Transportation (e.g. railway and airport infrastructure)
- Manufacturing (e.g. food & beverage industry)

Lithium-ion battery benefits:

- Low TCO
- Long lifespan
- High reliability
- Lightweight
- Reduced footprint and volume
- Wide operating temperature range
- Short charging time
- High safety level
- Scalable

TLE Series power capability

General data	TLE 40 UL S1	TLE 50 UL S1	TLE 80 UL S1	TLE 100 UL S1	TLE 120 UL S1	TLE 150 UL S1			
Тороlоду	VFI, double conve	ersion							
Nominal output power	40kW	50kW	80kW	100kW	120kW	150kW			
Overall efficiency in VFI mode	Up to 96%								
Overall efficiency in SEM mode (Super Eco Mode)	Up to 99%								
Audible noise level	62 dB(A)								
Operating temperature range	UPS: 32°F to 104	JPS: 32°F to 104°F/ 0°C to 40°C (122°F /50°C subjected to conditions)							
Protection degree	IP 30 (IEC 60529	2 30 (IEC 60529 – ANSI/NEMA 60529)							
Standards	UL 1778, UL mar	king							
Seismic	All kVA: IBC 2015,	ASCE, and OSHPD							
EMC (Electromagnetic Compatibility)	EN/IEC 62040-2								
Electrostatic discharge immunity	4kV contact / 8k	V air discharge							
Color	RAL 9005 (Black))							
Service access	Front and top ac	cess only							
External cable connections	Bottom at the fro	ont of the cabinet or	top with lateral side	ecar					
Paralleling (RPA version)	Up to 6 units for	redundancy or capa	city in RPA configura	ation (option)					
Rectifier									
Standard input voltage	Nominal: 3 x 480	V + N							
Rectifier accepted ph-ph voltage range	410V – 550V (wid	der voltage range su	bject to de-rated loa	ads)					
Input frequency	60 Hz +/-10% (5-	60 Hz +/-10% (54 ÷ 66 Hz)							
Power factor	0.99								
Input current THD	<3% at 100%								
Inverter									
Nominal output voltage (on-site programmable)	3 x 480V + N								
Output frequency	60 Hz								
Output voltage tolerance: static	+/-1%								
Output voltage tolerance: dynamic (at load step 0 – 100 – 0%)	+/- 3%	+/- 3%							
– output voltage THD for 100% linear load	<3%	<3%							
– output voltage THD for 100% non-linear load (EN 62040)	<5%								
Output frequency tolerance: free-running	+/-0.1%								
Overload capability (at 25°C ambient temperature)	105% continuous, 110% – 10 minutes, 125% – 1 minute, 150% – 30 seconds								
Bypass									
Voltage limits for inverter/ bypass load transfers	+/- 10% (adjustable)								
Overload on bypass	198A continuous – 270 for 1 minute – up to 3000A for 10ms, non repetitive								
Primary components	Static switch (SCR) on bypass Electromechanic contactors (backfeed protection) on bypass and inverter								
Interfacing									
Standard interfacing features	RS232 serial port, EPO, Customer Interface board, 3-ph SNMP/MODBUS/WEB plug-in Adapter, Black Box for standard intelligent Diagnostics								
Physical data									
Weights	849 lbs / 385 Kg		992 lbs / 450 Kg			1147 lbs / 520 Kg			
Floor loading	152 lbs/sq. ft / 7	′42 Kg/m²	178 lbs/sq. ft / 8	67 Kg/m²		205 lbs/sq. ft / 1002 Kg/m²			
Dimensions (WxDxH)	23.62 x 34.06 x 6	4.17 inches / 600 x	865 x 1630 mm						

Changes to the product or to the information contained in this brochure are reserved; so are errors and omissions. Please reference ABB order confirmations and submittal documentation packages for job specific configurations.



TLE UPS – battery systems

Battery	
Battery type	Valve regulated lead-acid (VRLA), NiCad, Lithium-ion, Wet Cell
DC system	545VDC float voltage. 2.27VDC/cell., 240 cells

Battery cabinet system applications – VRLA batteries

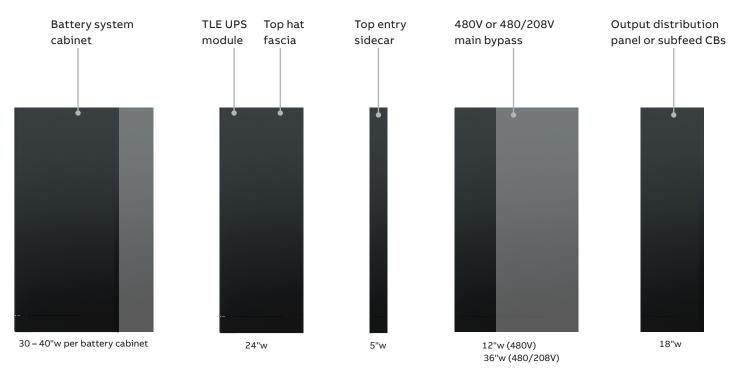
UPS power rating	Battery runtime	No. of batteries	No. of battery cabinets	Cabinet width (in)	Assembly width (in)	Cabinet depth (in)	Cabinet height (in)	Cabinet weight (lbs)	Assembly weight (lbs)
	5	40	1	29.8"	29.8"	29.5"	75.0"	1,180 lbs	1,180 lbs
	8	40	1	29.8"	29.8"	29.5"	75.0"	1,500 lbs	1,500 lbs
	12	40	1	29.8"	29.8"	29.5"	75.0"	1,620 lbs	1,620 lbs
40kVA	21	40	1	29.8"	29.8"	29.5"	75.0"	2,140 lbs	2,140 lbs
40kW	31	40	1	40.0"	40.0"	29.5"	75.0"	2,860 lbs	2,860 lbs
	41	40	1	40.0"	40.0"	29.5"	75.0"	3,220 lbs	3,220 lbs
	50	40	1	40.0"	40.0"	29.5"	75.0"	3,500 lbs	3,500 lbs
	73	40	1	40.0"	40.0"	29.5"	75.0"	4,620 lbs	4,620 lbs
	6	40	1	29.8"	29.8"	29.5"	75.0"	1,500 lbs	1,500 lbs
	7	40	1	29.8"	29.8"	29.5"	75.0"	1,620 lbs	1,620 lbs
	14	40	1	29.8"	29.8"	29.5"	75.0"	2,140 lbs	2,140 lbs
	23	40	1	40.0"	40.0"	29.5"	75.0"	2,860 lbs	2,860 lbs
50kVA 50kW	29	40	1	40.0"	40.0"	29.5"	75.0"	3,220 lbs	3,220 lbs
JONW	38	40	1	40.0"	40.0"	29.5"	75.0"	3,500 lbs	3,500 lbs
	54	40	1	40.0"	40.0"	29.5"	75.0"	4,620 lbs	4,620 lbs
	58	80	2	40.0"	40.0"	29.5"	75.0"	2,860 lbs	5,720 lbs
	77	80	2	40.0"	40.0"	29.5"	75.0"	3,220 lbs	6,440 lbs
	6	40	1	29.8"	29.8"	29.5"	75.0"	2,140 lbs	2,140 lbs
	10	40	1	40.0"	40.0"	29.5"	75.0"	2,860 lbs	2,860 lbs
	15	40	1	40.0"	40.0"	29.5"	75.0"	3,220 lbs	3,220 lbs
	19	40	1	40.0"	40.0"	29.5"	75.0"	3,500 lbs	3,500 lbs
30kVA 30kW	28	40	1	40.0"	40.0"	29.5"	75.0"	4,620 lbs	4,620 lbs
	31	80	2	40.0"	80.0"	29.5"	75.0"	2,860 lbs	5,720 lbs
	41	80	2	40.0"	80.0"	29.5"	75.0"	3,220 lbs	6,440 lbs
	50	80	2	40.0"	80.0"	29.5"	75.0"	3,500 lbs	7,000 lbs
	73	80	2	40.0"	80.0"	29.5"	75.0"	4,620 lbs	9,240 lbs
	6	40	1	40.0"	40.0"	29.5"	75.0"	2,140 lbs	2,860 lbs
	10	40	1	40.0"	40.0"	29.5"	75.0"	2,860 lbs	3,220 lbs
	13	40	1	40.0"	40.0"	29.5"	75.0"	3,220 lbs	3,500 lbs
100kVA 100kW	19	40	1	40.0"	40.0"	29.5"	75.0"	3,500 lbs	4,620 lbs
	22	80	2	40.0"	80.0"	29.5"	75.0"	4,620 lbs	5,720 lbs
	29	80	2	40.0"	80.0"	29.5"	75.0"	2,860 lbs	6,440 lbs
	38	80	2	40.0"	80.0"	29.5"	75.0"	3,220 lbs	7,000 lbs
	54	80	2	40.0"	80.0"	29.5"	75.0"	3,500 lbs	9,240 lbs
	63	120	3	40.0"	120.0"	29.5"	75.0"	4,620 lbs	10,500 lbs

TLE UPS – battery systems (cont.)

UPS power rating	Battery runtime	No. of batteries	No. of battery cabinets	Cabinet width (in)	Assembly width (in)	Cabinet depth (in)	Cabinet height (lbs)	Cabinet weight (lbs)	Assembly weight (lbs)
	7	40	1	40.0"	40.0"	29.5"	75.0"	3,220 lbs	3,220 lbs
	9	40	1	40.0"	40.0"	29.5"	75.0"	3,500 lbs	3,500 lbs
	15	40	1	40.0"	40.0"	29.5"	75.0"	4,620 lbs	4,620 lbs
	17	80	2	40.0"	80.0"	29.5"	75.0"	2,860 lbs	5,720 lbs
120kVA 120kW	23	80	2	40.0"	80.0"	29.5"	75.0"	3,220 lbs	6,440 lbs
	29	80	2	40.0"	80.0"	29.5"	75.0"	3,500 lbs	7,000 lbs
	42	80	2	40.0"	80.0"	29.5"	75.0"	4,620 lbs	9,240 lbs
	50	120	3	40.0"	120.0"	29.5"	75.0"	3,500 lbs	10,500 lbs
	73	120	3	40.0"	120.0"	29.5"	75.0"	4,620 lbs	13,860 lbs
	5	40	1	40.0"	40.0"	29.5"	75.0"	3,500 lbs	3,500 lbs
	9	40	1	40.0"	40.0"	29.5"	75.0"	4,620 lbs	4,620 lbs
	12	80	2	40.0"	80.0"	29.5"	75.0"	2,860 lbs	5,720 lbs
	17	80	2	40.0"	80.0"	29.5"	75.0"	3,220 lbs	6,440 lbs
150kVA 150kW	21	80	2	40.0"	80.0"	29.5"	75.0"	3,500 lbs	7,000 lbs
13000	30	80	2	40.0"	80.0"	29.5"	75.0"	4,620 lbs	9,240 lbs
	38	120	3	40.0"	120.0"	29.5"	75.0"	3,500 lbs	10,500 lbs
	54	120	3	40.0"	120.0"	29.5"	75.0"	4,620 lbs	13,860 lbs
	78	160	4	40.0"	160.0"	29.5"	75.0"	4,620 lbs	18,480 lbs

Changes to the product or to the information contained in this brochure are reserved; so are errors and omissions. Please reference ABB order confirmations and submittal documentation packages for job specific configurations.

TLE UPS – matching accessories



Notes:

- 1. Top Hat Fascia used only when matching accessories purchased.
- 2. Maintenance Bypass cabinet has mechanical or electric interlock option. 480/208V cabinet has K-13 transformer within.
- 3. Output distribution cabinet max 1 panelboard or max 6 subfeed CB's.

TLE UPS system – monitoring and connectivity

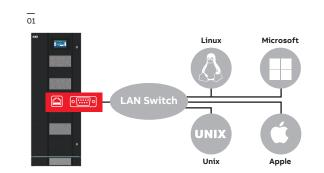
UPS module status/alarm monitoring

ABB Data Protection software can communicate with the UPS over RS-232, USB or SNMP to receive status information and measurement values of the UPS. In case of a critical condition (time on battery, remaining battery autonomy time or low battery) for the load, the software starts a controlled shutdown. An enhanced alarm management system provides the possibility to start applications and send messages and e-mails for every upcoming or disappearing alarm.

iUPSGuard diagnostic monitoring

ABB's iUPSGuard is a cloud based remote monitoring solution for UPS, providing status monitoring and alarm notification that supports all ABB UPS product lines, anytime, anywhere. iUPSGuard notifies personnel of critical alarms and events via email or SMS, allowing a user or ABB technician to make timely decisions on critical conditions. With comprehensive data collection and analysis iUPSGuard is not only a remote monitoring and diagnostics (RM&D) system, but the core of the integrated service offering ABB Power Diagnostics.

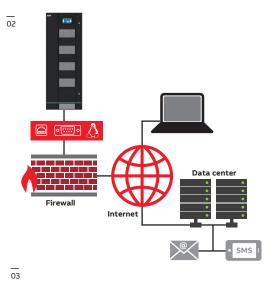
- 24x7 monitoring of UPS status and operating parameters, alarms notification through email and SMS.
- Highly secure and efficient data transmission, SSL encrypted with unidirectional communication.
- iUPSGuard can communicate through various channels and monitors single UPS or parallel UPS systems through web/SNMP card.
- Detailed reporting system of iUPSGuard provides valuable information on equipment operating conditions and trends over period of time.
- Predictive algorithm to anticipate issues.



Battery plant monitoring via ABB SBM system

SBM is a comprehensive and programmable management and monitoring system that protects the UPS battery string life. Batteries are prevented from overcharging and deep discharging.

- During UPS startup, the SBM is programmed with specific battery information.
- Calculates true battery autonomy and remaining battery backup time during utility outage.
- Measures the volts per cell of the battery system and compensates for temperature and load.
- Programmable features allow the user to select the frequency and type of battery tests that are performed. Frequency range can be from once per week to annually. Test type range can be from deep cycle to 3-min discharges.
- All tests logged in the UPS events menu and any failure is reported.
- All tests done automatically with the UPS on-line. Manual tests can be performed at any time.





02 iUPSGuard diagnostic monitoring

03 Battery plant monitoring via ABB SBM system

Our UPS protects your critical load. Our service protects your UPS investment.

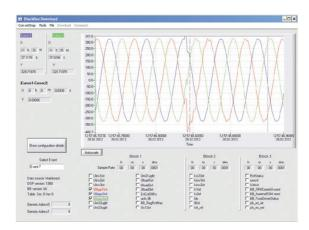
ABB's UPS Services offerings range far beyond standard product support: from on-site services for risk-reducing installation and startup, to availability services to help you proactively reduce downtime and meet your service-level commitments. From installation to product retirement, warranty upgrades to remote monitoring, proactive care to 24/7 problem resolution, you can rely on ABB's Weld service organization for all your electrical infrastructure support needs.

- 24/7 emergency service
- Spare part kits
- Product replacement / return
- Equipment rentals
- Battery and capacitor replacements
- Maintenance service contracts
- Remote monitoring and diagnostics
- Technical services
- Training for maintenance staff
- Product training
- Web-based training



Improved diagnostic capability

- Waveform capture, diagnostic and trend analysis.
- Diagnostic details accessible to service personnel.
- Simultaneous acquisition of 32 channels.
- Sampling frequency up to 10kHz.
- Smart trigger capability with up to 16 independent trigger sources to record only specific events with pre/post trigger data acquisition.
- 8 buffers to record up to 8 events without losing older events.



Notes	

Ν	0	t	e	S



ABB Inc.

5900 Eastport Boulevard Richmond, VA 23231-4453 USA Tel: +1 800 292 3739 Fax: +1 804 236 4047

ABB.com

Additional information

We reserve the right to make technical changes to the product and to the information in this document without notice. The agreed conditions at the time of the order shall apply. ABB assumes no responsibility for any errors or omissions that may appear in this document. We reserve all rights in this document and in the information contained therein. Without prior written approval from ABB, reproduction, disclosure to third parties or use of any information, in whole or in part, is strictly forbidden.

© Copyright 2021 ABB Inc. All rights reserved. Specifications subject to change without notice.

