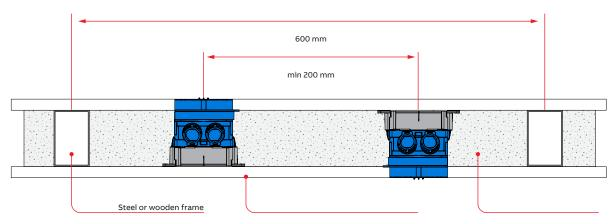


INSTALLATION INSTRUCTION 03/23 PEM1144/411041A

# Installation instructions for System Ideal boxes in EI30 fire-rated walls

ABB's System Ideal boxes are tested to be used in EI30 fire-rated walls. Fire resistance of structures has been tested at VTT Expert Services Ltd according to standards EN 1366-6:2009 and EN 1363-1 (Test reports no. VTT-S-04586-13 and no. VTT-S-03182-12).



1 layer of min. 12,5 mm gypsum board

Rock wool 30kg/m³

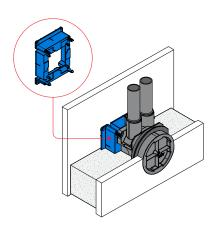
### Minimum requirement for wall structure:

- 12,5 mm standard gypsum board on both sides of the wall
- Steel or wooden frame c/c 600 mm
- 70 mm rock wool insulation (Min. density 30 kg/m3)\*
- When boxes are installed on opposite sides of the wall c/c min 200 mm
- Ø74 mm hole for AU60.1, AU5.6 and AU60.5 boxes
- Ø84 mm hole for AU67 boxes
- · Rock wool needs to be installed behind boxes and inside box supports

 $^*$ AU60.10FR mounting box needs to be used if glass wool (Min. density 10 kg/m3) is used for insulation

# APPROVED INSTALLATION FOR SINGLE BOXES:

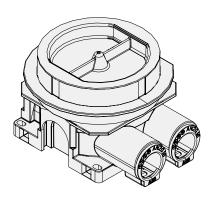
Installation:





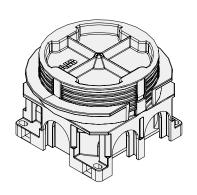
#### **APPROVED SINGLE BOXES:**

AU60.1



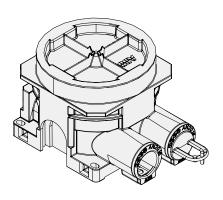
- Installation height max 2900 mm from floor (or min 100 mm from ceiling).
- Approved installation: with plastic box support AS27 or AS27.12

AU60.5



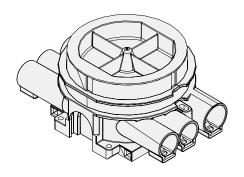
- Installation height max 2900 mm from floor (or min 100 mm from ceiling).
- Approved installation: with plastic box support AS27 or AS27.12

AU5.6



- Installation height 2100 mm from floor (or min 100 mm from ceiling)
- Approved installation: with plastic box support AS27 or AS27.12

AU67



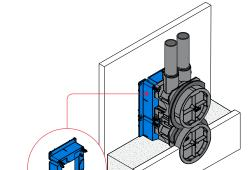
- Installation height max 2900 mm from floor (or min 100 mm from ceiling).
- Approved installation: with plastic box support AS27 or AS27.12

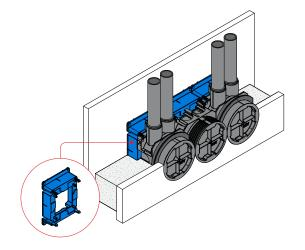


#### **APPROVED INSTALLATIONS FOR COMBINATIONS:**

Installations:

A B





#### **VERTICAL COMBINATION**

- Max installation height max 1100 mm from floor
- Maxi 2 boxes\*
- Approved boxes AU60.1, AU5.6, AU60.5
- Approved installations: with plastic box support AS27 or AS27.12

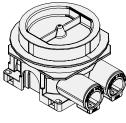
\*AU60.10FR mounting box needs to be used with 3 box vertical combination

# HORIZONTAL COMBINATION

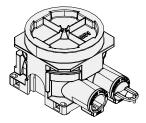
- Max installation height 300 mm from floor
- Max 3 boxes\*
- Approved boxes AU60.1, AU5.6, AU60.5
- Approved installations: with plastic box support AS27 or AS27.12

\*AU60.10FR mounting box needs to be used with 4 box horizontal combination

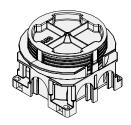
# **APPROVED BOXES FOR COMBINATIONS:**







AU5.6



AU60.5

# Example installation:

