

PRODUCT ENVIRONMENTAL PROFILE Environmental Product Declaration

EasyLine XLP3 Fuse Switch Disconnector





REGISTRATION NUMBER		IN COMPLIANCE WITH PCR-ED4-EN-2021 09 06
ABBG-00133-V01.01-EN		SUPPLEMENTED BY PSR-0005-ED2-EN-2016 03 29
VERIFIER ACCREDITATION NUMBER		INFORMATION AND REFERENCE DOCUMENTS
VH42		www.pep-ecopassport.org
DATE OF ISSUE		VALIDITY PERIOD
03-2023		5 years
INDEPENDENT VERIFIC	CATION OF THE DECLARATION AND D	ATA, IN COMPLIANCE WITH ISO 14025: 2006
INITEDNIAL D	EVERNAL E	

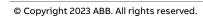
INTERNAL □ EXTERNAL ⊠

THE PCR REVIEW WAS CONDUCTED BY A PANEL OF EXPERTS CHAIRED BY JULIE ORGELET (DDEMAIN)

PEP ARE COMPLIANT WITH XP C08-100-1 :2016 OR EN 50693:2019

THE ELEMENTS OF THE PRESENT PEP CANNOT BE COMPARED WITH ELEMENTS FROM ANOTHER PROGRAM.

DOCUMENT IN COMPLIANCE WITH ISO 14025: 2006 « ENVIRONMENTAL LABELS AND DECLARATIONS. TYPE III ENVIRONMENTAL DECLARATIONS.)







EPD Owner	ABB Oy, Smart Power, P.O. Box 622,FI-65101 Vaasa, Finland www.abb.com
Manufacturer name and address	ABB Xiamen Low Voltage Equipment Co. Ltd. Xiamen, Fujian, China, 361006
Company contacts	EPD_ELSP@in.abb.com
Reference product	XLP3 Fuse Switch Disconnector
Description of the product	EasyLine range of fuse switch-disconnectors ensures high protection and reliable operation in critical power applications, distribution boards, switch-boards, capacitor banks. A wide range of cable terminals and Snap-On accessories make the installation easy and fast. EasyLine can be fitted into different distribution systems by means of busbar adapters
Functional unit	The functional unit to this study is a single Fuse switch disconnector which establishes, supports and interrupts for 20 years rated currents in normal conditions of circuit characterized by the current Ith, including any conditions specified for overload in operation characterized by the current le, for the operating voltage Ue
	Ue = Rated voltage (V) = 500 Ith = Rated current in continuous operation (A) = 630 Ie = Overcurrent (A) = 1008
Other products covered	XLP3-6BC, XLP3-EFM-6BC
Reference lifetime	20 years
Product category	Electrical, Electronic and HVAC-R Products
Use Scenario	The use phase has been modeled based on the sales mix data (2021), and the corresponding low voltage electricity countries mix
Geographical representativeness	Raw materials & Manufacturing: [China / Global] Assembly: [China] Distribution / Use: [Global] specific sales mix EoL: [Global]
Technological representa- tiveness	Materials and processes data are specific for the production of XLP Fuse Switch Disconnector
LCA Study	This study is based on the LCA study described in the LCA report 1SCC311169D0201
EPD type	Products family declaration
EPD scope	"Cradle to grave"
Year of reported primary data	2021
LCA software	SimaPro 9.3.0.3 (2021)
LCI database	Ecoinvent v3.8 (2021)
LCIA methodology	EN 15804:2012+A2:2019

© Copyright 2023 ABB. All rights reserved.						
Approved	Public	ABBG-00133-V01.01-EN	1SCC311178D0201	A.002	en	2/19
STATUS	SECURITY LEVEL	PEP ECOPASSPOR REG. NUMBER	DOCUMENT ID.	REV.	LANG.	PAGE



Contents

ABB Purpose & Embedding Sustainability	4
General Information	4
Constituent Materials	6
LCA background information	7
Functional unit and Reference Flow	
System boundaries and life cycle stages	7
Temporal and geographical boundaries	
Boundaries in the life cycle	8
Data quality	8
Environmental impact indicators	9
Allocation rules	
Limitations and simplifications	10
Energy Models	
Inventory analysis	11
Environmental impacts	14
Additional environmental information	18
References	
110101010000	

STATUS	SECURITY LEVEL	PEP ECOPASSPOR REG. NUMBER	DOCUMENT ID.	REV.	LANG.	PAGE
Approved	Public	ABBG-00133-V01.01-EN	1SCC311178D0201	A.002	en	3/19





ABB Purpose & Embedding Sustainability

ABB is a leading global technology company that energizes the transformation of society and industry to achieve a more productive, sustainable future. By connecting software to its electrification, robotics, automation and motion portfolio, ABB pushes the boundaries of technology to drive performance to new levels. With a history of excellence stretching back more than 130 years, ABB's success is driven by about 105 thousand talented employees in over 100 countries.

ABB's Electrification business offers a wide-ranging portfolio of products, digital solutions and services, from substation to socket, enabling safe, smart and sustainable electrification. Offerings encompass digital and connected innovations for low voltage and medium voltage, including EV infrastructure, solar inverters, modular substations, distribution automation, power protection, wiring accessories, switchgear, enclosures, cabling, sensing and control. ABB is committed to continually promoting and embedding sustainability across its operations and value chain, aspiring to become a role model for others to follow. With its ABB Purpose, ABB is focusing on reducing harmful emissions, preserving natural resources and championing ethical and humane behavior.



General Information

Located in Xiang'an Torch Industrial Park of Xiamen, ABB Xiamen Hub, with an investment of 2 billion yuan (approximate \$300 million) and covering an area of ~ 430000 square meters, officially came into service on Nov. 2018. It integrated eight ABB companies in Xiamen to create smarter production workshop and workplace with higher efficiency through optimized resource allocation and unified management. ABB in Xiamen, with nearly 3,500 employees in total, has a full range of businesses including R&D, manufacturing, engineering, sales and services, as well as ABB China's supply chain management and corporate functions.

The ABB Xiamen Hub is ABB's biggest manufacturing centre for middle & low voltage switchgears and air circuit breakers. With powerful R&D and innovation capability, it is home to:

- One of ABB's largest R&D centres for NeoGear and MNS low-voltage systems
- ABB's first digitally connected remote service centre in China
- ABB Technology Experience Centre covering full ABB solution & focusing on user experience

As a modernized large industrial park, ABB Xiamen Hub widely implements environment friendly materials, energy - saving technique and intelligent solutions. They include BMS system for centralized control and monitoring of equipment, PMCS solution for comprehensive management of energy consumption, i-Bus® intelligent building control system for lighting control, rainwater recovery system, and electric vehicle charging facility. With all these solutions, ABB Xiamen Hub has set an example for building a green, low - carbon and intelligent industrial park.

Approved	Public	ABBG-00133-V01.01-EN	1SCC311178D0201	A.002	en	4/19
STATUS	SECURITY LEVEL	PEP ECOPASSPOR REG. NUMBER	DOCUMENT ID.	REV.	LANG.	PAGE



EasyLine - XLP product cluster

EasyLine range of fuse switch-disconnectors ensures high protection and reliable operation in critical power applications, distribution boards, switchboards, capacitor banks. A wide range of cable terminals and Snap-On accessories make the installation easy and fast. EasyLine can be fitted into different distribution systems by means of busbar adapters. The degree of protection from the front is IP30 in closed position and IP20 in open position. EasyLine fuse switch disconnectors can be padlocked in closed and open positions

EasyLine XLP Product rating

Fuse Switch Disconnector	XLP3
Rated voltage [V]	500
Rated current [A]	630
Utilization Category	AC22B
Number of Poles	3

Table 1: Technical characteristics of XLP3 Fuse Switch Disconnectors (Refer Technical catalogue for complete details).

Approved	Public	ABBG-00133-V01.01-EN	1SCC311178D0201	A.002	en	5/19
STATUS	SECURITY LEVEL	PEP ECOPASSPOR REG. NUMBER	DOCUMENT ID.	REV.	LANG.	PAGE





Constituent Materials

XLP3

The representative product is XLP3 fuse switch disconnector which weighs 4.32 kg including its installed accessories, paper documentation and packaging.

Materials	Name	IEC 62474 MC	[g]	Weight %
	Unsaturated Polyester (UP)	M-301	1160	26.80%
Plastics	Polyamide (PA)	M-258	910.53	21.10%
	Polycarbonate (PC)	M-254	799.29	18.50%
	Polyethylene (PE)	M-251	10	0.20%
	PolyPropylene (PP)	M-252	11	0.20%
Metals	Cu and CU alloys	M-121	825.34	19.10%
Metais	Steel	M-119	390.91	9.10%
Others	Paper / Cardboard	M-341	215.23	5.00%
Total			4322.3	100.0%

Table 2: Weight of materials XLP3

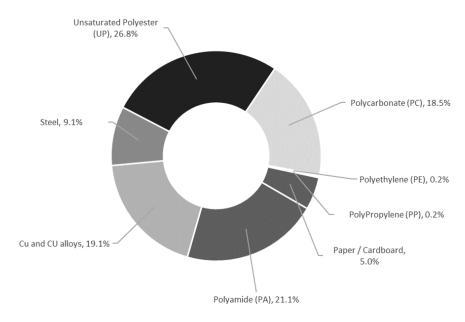


Figure 1: Composition of XLP3 Fuse Switch Disconnector

Packaging for XLP3 weight the following substance composition.

Materials	Unit	XLP3
Corrugated Cardboard	g	208.75
Polyethylene	g	10
Polypropylene	g	10.76

Table 3: Weight of materials XLP3 - Packaging

Along the whole XLP3 product cluster a set of different build configurations have been covered by this analysis. Main differences consist of the number of poles, trip unit type, and

STATUS SECURITY	LEVEL PEP ECOPASSPOR REG.	NUMBER DOCUMENT ID.	REV.	LANG. P	PAGE
Approved Public	ABBG-00133-V01.01	1-EN 1SCC311178D0	201 A.002	en 6	5/19



short circuit breaking capacity. The LCA SimaPro model has been fully parametrized to fulfill each different configuration.



LCA background information

Functional unit and Reference Flow

The functional unit is the reference unit used to quantify the performance of the service delivered by a product to the user. The main purpose of the functional unit is to provide a reference to which inputs and outputs are related in the LCA.

The functional unit to this study is a single Fuse switch disconnector which establishes, supports and interrupts for 20 years rated currents in normal conditions of circuit characterized by the current Ith, including any conditions specified for overload in operation characterized by the current Ie, for the operating voltage Ue.

Fuse Switch Disconnector	XLP00
Ue = Rated voltage (V)	500
Ith = Rated current in continuous operation (A)	630
le = Overcurrent (A)	1008

The Reference Flow of the study is a single fuse switch disconnector (including its packaging and accessories) with mass described in table 3.

System boundaries and life cycle stages

The life cycle of the fuse switch disconnector, an EEPS (Electronic and Electrical Products and Systems), is a "from cradle to grave" analysis and covers the following main life cycle stages: manufacturing, including the relevant acquisition of raw material, preparation of semi-finished goods, etc. and processing steps; distribution; installation, including the relevant steps for the preparation of the product for use; use including the required maintenance steps within the RSL (reference service life of the product) associated to the reference product; end-of-life stage, including the necessary steps until final disposal or recovery of the product system.

The following table shows the stages of the product life cycle and the information stages according to EN 50693:2019 [3] for the evaluation of electronic and electrical products and systems.

Approved	Public	ABBG-00133-V01.01-EN	1SCC311178D0201	A.002	en	7/19
STATUS	SECURITY LEVEL	PEP ECOPASSPOR REG. NUMBER	DOCUMENT ID.	REV.	LANG.	PAGE



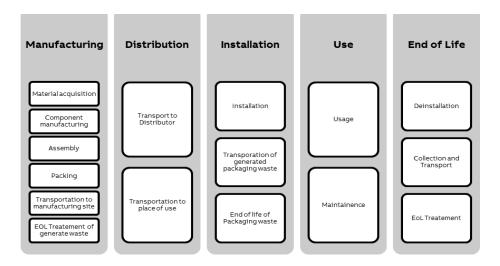


Table 4: Phases for the evaluation of construction products according to EN50693:2019 [3].

Temporal and geographical boundaries

The ABB component suppliers are sourced within China. All primary data collected from ABB are from 2021, which is a representative production year. Secondary data are also representative for this year, as provided by Ecoinvent [6].

The selected Ecoinvent [6] processes in the LCA model have a global representativeness, Due to the unclear origin of each component. In this way, a conservative approach has been adopted.

Boundaries in the life cycle

As indicated in the PCR capital goods such as buildings, machinery, tools and infrastructure, the packaging for internal transport which cannot be allocated directly to the production of the reference product, may be excluded from the system boundary.

Infrastructures, when present, such as processes deriving from the ecoinvent [6] database have not been excluded.

Data quality

In this PEP, both primary and secondary data are used. Site specific foreground data have been provided by ABB. Main data sources are the bill of materials & drawings which are available on the ERP (SAP) & Windchill. For all processes for which primary are not available, generic data originating from the ecoinvent database [6], allocation cut-off by classification, are used. The ecoinvent database available in the SimaPro software [7] is used for the calculations.

The data quality characterized by quantitative and qualitative aspects, is presented in Appendix 1. Each data quality parameter has been rated according to DQR tables from Chapter 7.19.2.2 of the Product Environmental Footprint Guide v.6.3 to give an indication of geography, technology and temporal representativeness.

Approved	Public	ABBG-00133-V01.01-EN	1SCC311178D0201	A.002	en	8/19	
STATUS	SECURITY LEVEL	PEP ECOPASSPOR REG. NUMBER	DOCUMENT ID.	REV.	LANG.	PAGE	



Environmental impact indicators

The information obtained from the inventory analysis is aggregated according to the effects related to the various environmental issues. According to "PCR-ed4-EN-2021 09 06" and EN 50693 [3] the environmental impact indicators must be determined using the characterization factors and impact assessment methods specified in EN 15804:2012+A2:2019 [8].

PCR-ed4-EN-2021 09 06 and the EN 50693:2019 [3] standard establish four indicators for climate change: Climate change (total) which includes all greenhouse gases; Climate change (fossil fuels); Climate change (biogenic) which includes the emissions and absorption of biogenic carbon dioxide and biogenic carbon stored in the product; Climate change (land use) - land use and land use transformation. Other indicators as per the PCR[1].

Approved Public ABBG-00133-V01.01-EN 1SCC311178D0201 A.002 en 9/19	STATUS	SECURITY LEVEL	PEP ECOPASSPOR REG. NUMBER	DOCUMENT ID.	REV.	LANG.	PAGE
	Approved	Public	ABBG-00133-V01.01-EN	1SCC311178D0201	A.002	en	9/19



Allocation rules

An allocation key is used for consumptions related to the manufacturing process in the production site, as well for company waste. Since the factory produces several products (different ACB, MCCB, Fusegear and Contactor products) only a part of the environmental impact has been allocated to the XLP production line.

All these flows have been allocated and divided by the total number of XLP Fuse Switch Disconnectors produced in 2021.

Limitations and simplifications

Raw materials life cycle stage includes the extraction of raw materials as well as the transport distances to the manufacturing suppliers. These distances are assumed to be 1000 km assuming no specific data available (PCR-ed4-EN-2021_09_06, ch 2.5.3). This distance has been added to the one already included in the market processes used for the model, as a result of a conservative choice made by the LCA operators.

Application of grease lubricant on the Fuse Switch Disconnector operating mechanism has been excluded since it is negligible. Surface treatments like galvanizing, tin and silver plating as well as their related transport processes (back and forth from the finishing suppliers) have been considered in the LCA model. Scraps for metal working and plastic processes are included when already defined in Ecoinvent [6].

Printed circuit boards (PCB) have been modelled with a representative cluster dataset including: every single component, the unpopulated board as well as the surface mounting technology (SMD) process. For some components with no equivalent on ecoinvent database [6], the dataset "Electronic component, passive, unspecified (GLO)| market for | Cut-off, S" was used.

Energy Models

LCA Stage	EN 15804:2012 +A2:2019 module	Energy model	Notes
Raw material extraction and processing	A1-A2	Electricity, {RoW} market group for Cut-off Electricity, {GLO} market group for Cut-off	Based on materials and supplier's locations
Manufacturing	А3	ABB Green Mix Low Voltage	Specific Energy model for ABB Xiamen, manufacturing plant, 100% renewable
Installation (Packaging EoL)	A 5	Electricity, {GLO} market group for Cut-off	
Use Stage	B1	Electricity, [country]x market for Cut-off, S **	Low voltage, based on 2021 country sales mix
EoL	C1-C4	Electricity, {GLO} market group for Cut-off	

Table 5: Energy models used in each LCA stage

STATUS	SECURITY LEVEL	PEP ECOPASSPOR REG. NUMBER	DOCUMENT ID.	REV.	LANG.	PAGE	
Approved	Public	ABBG-00133-V01.01-EN	1SCC311178D0201	A.002	en	10/19	
@ Committee 2022 ADD All violete recovered							





Inventory analysis

In this PEP, both primary and secondary data are used. Site specific foreground data have been provided by ABB. For data collection, Bills of Material (BOM) extracted from ABB's internal SAP and Windchill ERP were used. They are a list of all the components and assemblies that constitute the finished product, organized by hierarchy level. Each item is matched with its code, quantity, weight and supplier. The BOMs were then processed, adding material, surface area, volume and weight data, taken from technical drawings/datasheets. Finally, the manufacturing process and surface treatment were assigned, according to information provided by R&D personnel. Road distances between the suppliers and ABB were calculated using Google Maps, and marine distances using Distances & Time (Searates).

All primary data collected from ABB are from 2021, which was a representative production year. The ecoinvent cut-off by classification system processes [6] are used to represent the LCA model

To improve both the inventory and modelling phase of the product, a specific modular dataset framework has been adopted. Raw materials and Manufacturing processes datasets from Ecoinvent database [6] have been clustered and listed inside two distinct mater data tables ABB Raw Materials and ABB Materials & Processes. Data used in the analysis is not older than 10 years.

Manufacturing stage

The Fuse Switch Disconnectors are composed of a multitude of components, all of which are made from of numerous materials. Most of the inputs to the products' manufacturing stage are already produced component parts.

All the fuse switch disconnector's components have been modelled according to their specific raw materials and manufacturing processes.

The single use packaging as well as paper documentation are also included in the analysis in the manufacturing stage. ABB receives unpackaged product from supplier, sorts, packs and delivers to the customer according to the orders.

Most of the inputs to the products' manufacturing stage are already produced component parts from the supply chain.

The entire supplier's network has been modelled with the calculation of each transportation stage, from the first manufacturing supplier to the next.

All the distances from the last subassembly suppliers' factories to the ABB facility have been calculated.

The energy mix used for the production phase is representative for ABB production site and includes renewable energy only.

The complete energy mix has been modelled considering the documents on energy origins provided to ABB for the year 2021.

Approved	Public	ABBG-00133-V01.01-EN	1SCC311178D0201	A.002	en	11/19	
STATUS	SECURITY LEVEL	PEP ECOPASSPOR REG. NUMBER	DOCUMENT ID.	REV.	LANG.	PAGE	



Distribution

The transport distances from ABB manufacturing plant to the distribution centers (regional distribution centers / local sales organizations) have been calculated considering the specific 2021 sales mix data for XLP product cluster (SAP ERP sales data as a source). The Distribution mix is representative of entire product cluster including reference product and products listed in the extrapolation tables.

The other parameter affecting the environmental impact for this LCA stage is the total mass of the product (including its packaging). Different mass values for each specific configuration covered by this study have been considered in the model.

As per PSR, additional distance of 1000km is considered to account for the last mile delivery distance

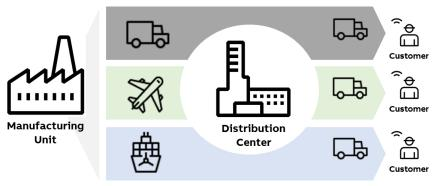


Figure 2: Distribution methodology.

Installation

The installation phase only implies manual activities, and no energy is consumed. This phase also includes the disposal of the packaging of the Fuse switch Disconnector.

For the disposal of the packaging after installation of the product at the end of its life, a transport distance of 1000 km (according to PCR [1]) was assumed.

The actual disposal site is unknown and is managed by the customer. The disposal scenario of the packaging was calculated based on the latest China Materials Recycling Association data available.

STATUS	SECURITY LEVEL	PEP ECOPASSPOR REG. NUMBER	DOCUMENT ID.	REV.	LANG.	PAGE
Approved	Public	ABBG-00133-V01.01-EN	1SCC311178D0201	A.002	en	12/19



Use

Use and maintenance are modelled according to the PCR [1].

During the use phase, XLP Fuse Switch Disconnectors dissipate some electricity due to power losses. They are calculated according to the data provided in the catalogue of the fuse switch disconnector and following the PCR [1] & PSR [2] rules:

Parameters		
lu	[A]	630
lu	[%]	50
h/year	[h]	8760
RSL	[years]	20
Time operating coefficient	[%]	30

Table 6: Use phase parameters

The formula for the calculation of the electricity consumed is shown below and it is described as follows, where P_{use} is the power consumed by the switch at a given value of current:

$$E_{use} [kWh] = \frac{P_{use} * 8760 * RSL * \alpha}{1000}$$

The above calculations have been performed according to the number of poles (3) on which relevant current flows during use phase.

The Energy model used for this phase was built based on the 2021 actual sales mix data for the specific XLP product (SAP ERP sales data as a source). This approach has been taken since this list of countries will be the most representative also for the other products listed in the extrapolation tables.

From Ecoinvent [6] database, the low voltage electricity country mix for each country(x) has been selected with its respective percentage on the total sales mix (Electricity, low voltage [country]x | market for | Cut-off, S).

Since no maintenance happens during the use phase, the environmental impacts linked to this procedure have been considered as null in the analysis.

End of life

The end-of-life stage is modelled according to PCR [1] and IEC/TR 62635 [9]. The percentages for end-of-life treatments of materials are taken from IEC/TR 62635 [9].

Since no specific data is available, the transport distances from the place of use to the place of disposal are assumed to be 1000 km (local/domestic transport by lorry, according to PCR [1]).

Approved	Public	ABBG-00133-V01.01-EN	1SCC311178D0201	A.002	en	13/19	
STATUS	SECURITY LEVEL	PEP ECOPASSPOR REG. NUMBER	DOCUMENT ID.	REV.	LANG.	PAGE	





Environmental impacts

XLP3

The following table show the environmental impact indicators of the life cycle of a XLP3 Fuse Switch Disconnector as indicated by PCR [1] and EN 50693:2019 [3]. The indicators are divided into the contribution of the processes to the different stages (manufacturing, distribution, installation, use and end-of-life).

Impact category	Unit	Total	Manuf	Distr	Install	Use	EoL
GWP-total	kg CO2 eq	9.84E+02	3.50E+01	1.44E+00	1.83E-01	9.46E+02	1.31E+00
GWP-fossil	kg CO2 eq	9.76E+02	3.48E+01	1.43E+00	3.47E-02	9.38E+02	1.30E+00
GWP-biogenic	kg CO2 eq	7.60E+00	1.23E-01	1.34E-03	1.48E-01	7.31E+00	1.13E-02
GWP-luluc	kg CO2 eq	7.66E-01	2.49E-02	8.21E-04	9.16E-06	7.39E-01	7.68E-04
ODP	kg CFC11 eq	1.17E-05	1.95E-06	2.87E-07	5.13E-09	9.31E-06	1.06E-07
AP	mol H+ eq	5.38E+00	4.50E-01	9.75E-03	1.36E-04	4.91E+00	6.09E-03
EP-freshwater	kg P eq	2.82E-01	3.27E-02	1.47E-04	1.94E-06	2.49E-01	2.56E-04
EP-marine	kg N eq	1.08E+00	5.12E-02	3.36E-03	5.26E-05	1.02E+00	3.82E-03
EP-terrestrial	mol N eq	1.13E+01	5.35E-01	3.67E-02	5.27E-04	1.07E+01	1.40E-02
POCP	kg NMVOC eq	2.96E+00	1.54E-01	1.05E-02	1.51E-04	2.79E+00	4.07E-03
ADP-m&m	kg Sb eq	2.37E-02	2.05E-02	3.98E-06	5.79E-08	3.18E-03	1.20E-06
ADP-fossil	МЈ	9.43E+03	4.81E+02	2.11E+01	3.52E-01	8.91E+03	1.26E+01
WDP	m3	1.34E+02	2.39E+01	9.77E-02	4.78E-03	1.10E+02	1.04E-01
PENRE	МЈ	9.36E+03	4.13E+02	2.11E+01	3.52E-01	8.91E+03	1.26E+01
PENRM	МЈ	6.85E+01	6.85E+01	0.00E+00	0.00E+00	0.00E+00	0.00E+00
PENRT	МЈ	9.43E+03	4.81E+02	2.11E+01	3.52E-01	8.91E+03	1.26E+01
PERE	МЈ	1.09E+03	3.42E+01	3.87E-01	4.53E-03	1.06E+03	9.09E-01
PERM	МЈ	3.67E+00	3.67E+00	0.00E+00	0.00E+00	0.00E+00	0.00E+00
PERT	МЈ	1.10E+03	3.79E+01	3.87E-01	4.53E-03	1.06E+03	9.09E-01
SM	kg	6.42E-01	6.42E-01	0.00E+00	0.00E+00	0.00E+00	0.00E+00
RSF	МЈ	0.00E+00	0.00E+00	0.00E+00	0.00E+00	0.00E+00	0.00E+00
NRSF	МЈ	0.00E+00	0.00E+00	0.00E+00	0.00E+00	0.00E+00	0.00E+00
FW	m3	4.55E+00	7.48E-01	3.43E-03	1.60E-04	3.80E+00	4.08E-03
HWD	kg	3.67E-03	9.74E-04	5.21E-05	8.66E-07	2.62E-03	1.68E-05
N-HWD	kg	8.21E+01	4.31E+00	1.57E+00	3.64E-02	7.44E+01	1.82E+00
RWD	kg	1.10E-02	7.39E-04	1.35E-04	2.23E-06	1.01E-02	5.64E-05
MfR	kg	3.17E+00	2.88E-01	0.00E+00	1.18E-01	0.00E+00	2.77E+00
MfER	kg	1.73E-01	0.00E+00	0.00E+00	9.71E-02	0.00E+00	7.57E-02
Efp	disease inc.	6.70E-05	2.68E-06	1.75E-07	2.74E-09	6.40E-05	1.04E-07
IrHH	kBq U-235 eq	3.98E+01	1.85E+00	1.05E-01	1.62E-03	3.78E+01	7.63E-02
ETX FW	CTUe	2.69E+04	4.03E+03	1.91E+01	4.65E-01	2.29E+04	2.21E+01
HTX CE	CTUh	3.43E-07	9.95E-08	7.08E-10	1.61E-11	2.41E-07	1.27E-09
HTX N-CE	CTUh	2.22E-05	1.18E-05	1.86E-08	6.52E-10	1.03E-05	7.69E-08
IrLS	Pt	2.14E+03	2.25E+02	2.14E+01	3.82E-01	1.88E+03	1.02E+01

Table 7: Impact indicators for XLP3

Impact category	Unit	XLP3
Biogenic Carbon content of the product	kg	3.45E-03
Biogenic Carbon content of the associated packaging	kg	3.78E-02

Table 8: Inventory flow other indicators

STATUS	SECURITY LEVEL	DOCUMENT ID.	REV.	LANG.	PAGE	
Approved	Public	ABBG-00133-V01.01-EN	1SCC311178D0201	A.002	en	14/19
© Copyright 2023 ABB. All rights reserved.						



GWP-total	Global Warming Potential total (Climate change)
GWP-fossil	Global Warming Potential fossil
GWP-biogenic	Global Warming Potential biogenic
GWP-luluc	Global Warming Potential land use and land use change
ODP	Depletion potential of the stratospheric ozone layer
AP	Acidification potential
EP-freshwater	Eutrophication potential - freshwater compartment
EP-marine	Eutrophication potential - fraction of nutrients reaching marine end compartment
EP-terrestrial	Eutrophication potential -Accumulated Exceedance
POCP	Formation potential of tropospheric ozone
ADP-m&m	Abiotic Depletion for non-fossil resources potential
ADP-fossil	Abiotic Depletion for fossil resources potential, WDP

Resource use indicators

PERE	Use of renewable primary energy excluding renewable primary energy resources used as raw material
PERM	Use of renewable primary energy resources used as raw material
PERT	Total use of renewable primary energy resources (primary energy and primary energy resources used as raw materials)
PENRE	Use of non-renewable primary energy excluding non-renewable primary energy resources used as raw material
PENRM	Use of non-renewable primary energy resources used as raw material
PENRT	Total use of non-renewable primary energy resources (primary energy and primary energy resources used as raw materials)

Secondary materials, water and energy resources

SM	Use of secondary materials
RSF	Use of renewable secondary fuels
NRSF	Use of non-renewable secondary fuels
FW	FW: Net use of fresh water

Waste category indicators

HWD	Hazardous waste disposed
N-HWD	Non-hazardous waste disposed
RWD	Radioactive waste disposed

Output flow indicators

MfR	Materials for recycling
MfER	Materials for energy recovery

Others indicators

Efp	Emissions of Fine particles
IrHH	Ionizing radiation, human health
ETX FW	Ecotoxicity, freshwater
HTX CE	Human toxicity, carcinogenic effects
HTX N-CE	Human toxicity, non-carcinogenic effects
IrLS	Impact related to Land use / soil quality

Approved	Public	ABBG-00133-V01.01-EN	1SCC311178D0201	A.002	en	15/19	
STATUS	SECURITY LEVEL	PEP ECOPASSPOR REG. NUMBER	DOCUMENT ID.	REV.	LANG.	PAGE	



Extrapolation for Homogeneous environmental family

This LCA covers different build configurations than the representative product. All the analyzed configurations have the same main functionality, product standards and manufacturing technology

The different life cycle stages can be extrapolated to other products of the same homogeneous environmental family by applying a rule of proportionality to the parameters in the following tables, divided by different life cycle stages

LCA Phase: Manufacturing

Impact category	GWP-total	GWP-fossil	GWP- biogenic	GWP-luluc	ООР	АР	EP- freshwater	EP-marine	EP-terrestrial	POCP	ADP-minerals & metals	ADP-fossil	WDP
XLP3	1.00	1.00	1.00	1.00	1.00	1.00	1.00	1.00	1.00	1.00	1.00	1.00	1.00
XLP3-6BC	1.08	1.07	2.09	1.12	1.08	1.03	1.03	1.05	1.05	1.06	1.00	1.06	1.03
XLP3-EFM-6BC	1.18	1.18	2.20	1.38	1.21	1.16	1.19	1.16	1.17	1.19	1.07	1.16	1.08

Table 9: Manufacturing phase Extrapolation factors for XLP3

Reference product: XLP3

LCA Phase: Distribution

Distribution	GWP [kg CO2]	Factor
XLP3	1.44E+00	1
XLP3-6BC	1.67E+00	1.16
XLP3-EFM-6BC	1.71E+00	1.19

Table 10: Distribution phase Extrapolation factors for XLP3

LCA Phase: Installation

 $In stall at ion phase impacts \ are \ common \ across \ all \ variants \ of \ the \ Fuse \ Switch \ Disconnectors.$

LCA Phase: Use

Use Phase	In [A]	P _{use} [W]	E use [kWh]	Factor
XLP3 XLP3-6BC XLP3-EFM-6BC	630	18	946.08	1

Table 11: Use phase Extrapolation factors for XLP3

STATUS	SECURITY LEVEL	PEP ECOPASSPOR REG. NUMBER	DOCUMENT ID.	REV.	LANG.	PAGE			
Approved	Public	ABBG-00133-V01.01-EN	1SCC311178D0201	A.002	en	16/19			



LCA Phase: End of Life

Frame	GWP-total	GWP-fossil	GWP-biogenic	GWP-luluc	ООР	АР	EP-freshwater	EP-marine	EP-terrestrial	POCP	ADP-minerals & metals	ADP-fossil	WDP
XLP3	1.00	1.00	1.00	1.00	1.00	1.00	1.00	1.00	1.00	1.00	1.00	1.00	1.00
XLP3-6BC	1.05	1.06	1.00	1.04	1.14	1.06	1.02	1.03	1.10	1.10	1.13	1.09	1.04
XLP3-EFM-6BC	1.08	1.08	1.05	1.07	1.17	1.09	1.05	1.05	1.13	1.13	1.16	1.12	1.07

Table 12: End of Life phase Extrapolation factors for XLP3

Approved Public ABBG-00133-V01.01-EN 1SCC311178D0201 A.002 en 17/19	STATUS	STATUS SECURITY LEVEL PEP ECOPASSPOR REG. NUMBER DOCUMENT ID. REV. LANG. PAGE									
	Approved	Public	ABBG-00133-V01.01-EN	1SCC311178D0201	A.002	en	17/19				





Additional environmental information

According to the waste treatment scenario calculation in Simapro [7], based on the recycling rate in the technical report IEC/TR 62635 Edition 1.0 [9] Table D.6, the following recyclability potentials were calculated. The recyclability potential is calculated based on the product weight (excluding packaging).

	XLP3
Recyclability potential	67.6%

Table 13: Recyclability potential of XLP3

Approved Public ABBG-00133-V01.01-EN 1SCC311178D0201 A.002 en 18/19	STATUS	STATUS SECURITY LEVEL PEP ECOPASSPOR REG. NUMBER DOCUMENT ID. REV. LANG. PAGE									
	Approved	Public	ABBG-00133-V01.01-EN	1SCC311178D0201	A.002	en	18/19				



References

- [1] PCR "PEP-PCR-ed4-EN-2021_09_06" Product Category Rules for Electrical, Electronic and HVAC-R Products (published: 6th September 2021)
- [2] PSR "PSR-0005-ed2-EN-2016 03 29" SPECIFIC RULES FOR Electrical switchgear and control gear Solutions (Circuit breakers)
- [3] EN 50693:2019 Product category rules for life cycle assessments of electronic and electrical products and systems
- [4] ISO 14040:2006 Environmental management -Life cycle assessment Principles and framework
- [5] ISO 14044:2006 Environmental management Life cycle assessment Requirements and guidelines
- [6] ecoinvent v3.8 (2021). ecoinvent database version 3.8 (https://ecoinvent.org/)
- [7] SimaPro Software version 9.3.0.3 PRé Sustainability
- [8] UNI EN 15804:2012+A2:2019: Sustainability of constructions Environmental product declarations (September 2019)
- [9] IEC/TR 62635 Guidelines for end-of-life information provided by manufacturers and recyclers and for recyclability rate calculation of electrical and electronic equipment Edition 1.0 2012-10

STATUS	SECURITY LEVEL	PEP ECOPASSPOR REG. NUMBER	DOCUMENT ID.	REV.	LANG.	PAGE
Approved	Public	ABBG-00133-V01.01-EN	1SCC311178D0201	A.002	en	19/19