

## **Economic vital signs**

Quarterly trends, data and indicators 2023

U.S. economic growth in Q1 2023



(annualized est.) up from 2.6% in Q4 2022

Unemployment rates

**January** +517,000

**February** +311,000


March 3.5% +236,000

**Non-residential** construction 2023 growth forecast




**Total** construction spending





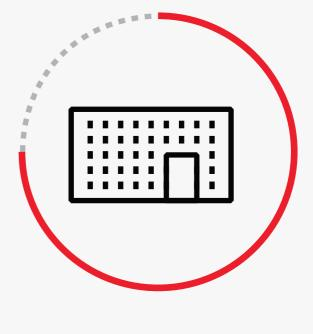
**Non-residential** 

18.8% from March 2022



**Educational** 

10.7% from March 2022



Office

**15.3**% from March 2022



from March 2022

**Commercial** 

from March 2022



from March 2022

**Electrical** equipment and components

Feb YTD

**Shipments** 

**Orders** 

Feb YTD











**Manufacturing** growth pace slowed at the end of Q1



**Production declined** 

this quarter



**Output forecast** shows decrease in 2023