

CASESTUDY

Enterprise Ireland

Payback on Investment within 12 Months



01 Enterprise Ireland head office Enterprise Ireland head office is set across 3 blocks totalling 15,200 sq. metres and is located at East Point business park in Dublin's North docklands. As a government agency, Enterprise Ireland is committed to the improvement of energy efficiency of 33% by 2020.

ABB Cylon[®] Active Energy Solution

In 2010, the gas and electricity meters for the enterprise offices were connected to the ABB Cylon® Active Energy Manager. Using the Active Energy tool, a key anomaly was identified:

- Using the spectral analysis tool, it was clearly identified that there was as high base load energy consumption outside of core operating hours. On questioning it emerged that there was no reason for this high baseload and on further investigation it emerged that there was an issue with the integration between the ABB Cylon® BMS interface and the VRV air conditioning system resulting in the air conditioning operating 24/7.
- Using the Cylon BEMS, the suspected integration anomaly was corrected on a single floor and using the spectral analysis, the energy engineer was able to validate the correction and implement it on the second floor.

"Within 12 months of installation, the ABB Cylon® Active Energy service enabled us to make sustainable energy savings while maintaining occupant comfort. We have recouped our original investment in the project and continue to make on-going annual savings." Fran McGrory, Facilities Manager, Enterprise Ireland

- By setting a target based on before the correction using the Configure Target in the Analysis section, the energy engineer was able to calculate the savings achieved as a result of the correction.
- By using the alarms tool, the energy engineer is able to be alerted should the energy profile for the building deviate from the revised target consumption going forward indicating building drift.

Project Summary

Enterprise Ireland experienced significant reduction in energy usage resulting in the following savings between 2011 and 2014

14%

- Electrical Savings:
- Natural Gas Savings: 48%
 - Circa 1M KgCo, since 2011
- Co2 savings: Circa 1M K
 Payback on Investment: 12 Months
- Applications:
- Type of Building:
- Size of Building: 15,2

Savings Since 2011


Over 1.1m Kwhrs of electricity saved Over 65k m³ of gas saved

- 12 Months Active Energy Manager
- Office Buildings across 3 blocks 15,200 m²

The identification, correction and ongoing monitoring of this error using the Active Energy and ABB Cylon® BEMS tools resulted in a significant energy cost saving to the customer.

The energy manager also uses the Analysis tool in Active Energy to track energy saving projects such as the installation of CO_2 room sensors to control the AHU extract fans on each floor and the turn off of central printing stations out of hours.

Spectral Analysis View | January 2011



Colour block indicates energy consumption during working hours. Dark blue indicates what the out of hours or base load energy consumption should be which was part of a test completed by Enterprise Ireland to highlight that their base load was too high as indicated by the light blue.

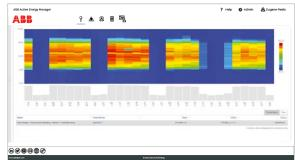
The energy meters in each block were connected to the ABB Cylon® Active Energy Manager service. With the information gathered by the Active Energy Manager tool, the ABB Cylon® team and the onsite facilities team were then able to optimise the operation of the building whilst improving and maintaining occupancy comfort levels.

Energy saving initiatives were identified on Active Energy Manager and undertaken in the following areas:-

Appropriate Location of Temperature Sensors

- Relocating outside temperature sensors to the north facing wall of the building to give more accurate data to the Building Management System.
- Switching off gas boilers and associated heating pumps when the outside air temperature is above 15DegC.

Spectral Analysis View | April 2011



This is the profile of the building for the month after the correction of the integration issue between the BMS and the VRV air conditioning system.

Air Conditioning Adjustments


- Reduction in the AHU run time by 50% through the installation of CO_2 room sensors on the 4 floors in block A. This allowed the fresh air and extract AHU for each floor to be switched off when the CO_2 level is below a certain threshold.
- Correction of integration between the BMS interface and the VRV air conditioning system resulting in the air conditioning only operating as required
- Increasing the communication room air conditioning temperature set point
- Using the light switch to enable/disable the air conditioning for the meeting rooms

Building Management System

- House-keeping: programming holidays on the BMS and eliminating unnecessary energy consumption
- Using the BMS interface to the VRV air conditioning system to increase the dead band between heating and cooling set points.

The installation of Active Energy grew beyond the initial office into the regional offices and there are now 8 offices, Headquarters and 7 regional offices and 91 data logs connected to Active Energy across Ireland, including gas, electricity, water meters, sensors e.g. temperature and CO₂ and hours run.

Overspend Cusum feature | Jan 2012 to Dec 2014



Represents the sum of the daily savings or total savings achieved over the period from the installation of the CO_2 sensors to control the AHU Extract fans. A total of \notin 3.5k was saved for this meter over the two year period.

Definition: Spectral Analysis feature automatically applies colour for every 15/30 minute interval over the period shown in the graph. Red is the highest and dark blue is the lowest. Each bar is a day ranging from 00:00 to 24:00. An office block should show a pattern of colour during the day with dark blue outside of core operating hours.



Time Period Comparison View

Time Period Comparison View



Total Electricity Consumption | Virtual Meter of all Electricity Meters| Month of December compared for 2010, 2011, 2012, 2013, 2014, 2015

Comparison of the same month for 6 years showing a continuous fall in energy consumption year on year. In December 2015, electricity consumption was 36% lower than December 2010

Total Gas Consumption | Virtual Meter of all Gas Meters| Month of December compared for 2010, 2011, 2012, 2013, 2014, 2015

Comparison of the same month for 6 years showing a continuous fall in energy consumption year on year. In December 2015, gas consumption was 77% lower than December 2010

ABB Cylon[®] Active Energy Manager Benefits

Continuous Energy Efficiency: The ABB Cylon® Active Energy Manager tool can provide real time energy consumption data that allows the facilities team to monitor energy consumption in the entire building and take corrective action where appropriate thus improving energy efficiency on a continuous basis.

Project Tracking: The ABB Cylon® Active Energy Manager can also be used to track the performance of energy saving measures across the buildings, ensuring the return on investment can be accurately determined for the various energy reduction technologies deployed.

Central Monitoring: The Active Energy Manager solution allows the onsite facilities team to centrally monitor the energy consumed by individual buildings in multiple geographical locations via the user friendly and intuitive interface.

Real Time Monitoring: Even a well-designed energy efficient building requires continuous monitoring to prevent building performance drift. The ABB Cylon® Active Energy Manager solution gathers information in real time (every 15 minutes) providing energy and facility management teams with the most up to date information, allowing them to react to performance anomalies efficiently and effectively.

Definition: A Virtual Meter is a calculated meter in Active Energy and is used to provide more meaningful information to the user e.g. total electricity consumption; total gas consumption; total lighting consumption; residual electricity consumption. A Virtual meter can be calculated by addition, subtraction, multiplication, division or a combination of the above. A virtual meter is prepared by the bureau.

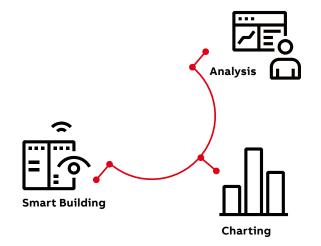


ABB Cylon® Smart Building Solutions' comprehensive Building Automation and Controls portfolio integrates key building systems such as energy, HVAC, HVAC drives, lighting, fire safety, security, and workplace management. Serving industries including commercial buildings, workplaces, hospitals, schools, campuses, stadiums, enterprises, and more. Our holistic offering creates value for our customers and provides connected experiences to increase productivity, optimize processes, and ultimately provide higher tenant satisfaction. For more information visit new.abb.com/buildings

ABB's Electrification Business Area is a global leader in electrical products and solutions, operating in more than 100 countries, with over 200 manufacturing sites. Our 50,000+ employees are dedicated to delivering safe, smart and sustainable electrification. With ABB AbilityTM enabled digital solutions at its core, our portfolio protects, connects and optimizes the flow of electrical energy for smarter electricity distribution for utilities, industry, buildings, infrastructure and mobility. For more information visit **go.abb/electrification**