EPC Fixture Mounted Series

Emergency power control for generator and mini inverters. Supplies power to switched lighting fixtures.



Mechanical specifications

- UL94-5VA rating
- Shipping weight: 8 oz
- · Damp location
- Temperature: 32°F 140°F (0°C 60°C)
- · Color: Black
- Body size: 4.9" x 0.9" x 1.2"

Emergency Operation:

 The EPC-2-FM-E & EPC-2-FM-D-E will operate any lamp type in the designated fixture for the duration of the generator or mini inverter supply.

Initial illumination:

• The EPC-2-FM-E & EPC-2-FM-D-E will operate the designated lamp at full light output

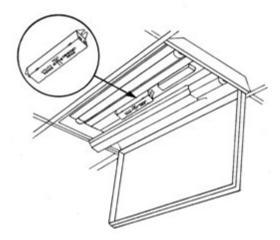
Approval:

• UL924 Listed

Wiring diagrams:

· Visit our website: http://www.emergi-lite.com

Mounting



Housing

 Compatible with LED, fluorescent and incandescent lamp types including standard, energy-saving, and electronic AC drivers and ballasts¹

Mounting

· Mounts directly to fixture or panel mount

Options

- 0-10V Dimming standard on the EPC-FM-2-D-E model
- Advanced Diagnostics standard EPC-2-FM-E and EPC-2-FM-D-E

Lamp types

 During utility power interruption, automatically connects generator or inverter circuit to emergency fixture and bypasses switching control to full light output for duration of inverter or generator supply

Lumen output

- Allows switching control of emergency fixtures during normal operation
- Allows auxiliary generator power on a switched lighting fixture

Power requirements

• Dual voltage 120/277V 60Hz

Approvals

 Meets or exceeds all National Electrical Code and Life Safety Code Emergency Lighting Requirements

Warranty (subject to proper installation and maintenance)

Unit has a five-year warranty
Detailed warranty terms located on page 178 or online at:
www.emergi-lite.com/usa/files/EL_Warranty.pdf

¹When using EPC-FM-2-E and EPC-FM-2-D-E to control more than 10 emergency ballasts with a high corrective power factor capacitor, consult factory for more information regarding inrush currents.



How to order

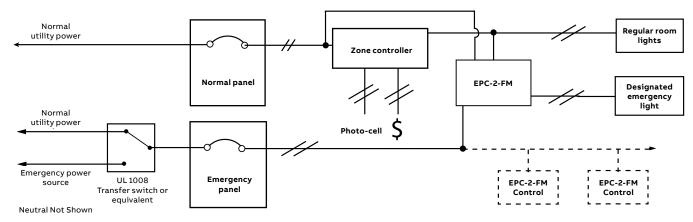
Series

EPC-2-FM-E= Emergency transfer switch fixture mounted with Advanced Diagnostics

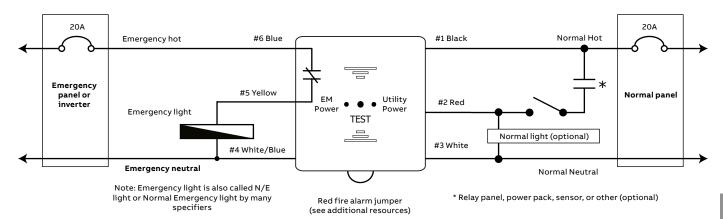
EPC-2-FM-D-E= Emergency transfer switch fixture mounted with Advanced Diagnostics and 0-10 dimming

Example: EPC-2-FM-E

Single line drawing



Wiring diagram



Specifications

Electrical	
Model number	EPC-2-FM
Sensing input	120V-277V
LED load rating	1A (120-277V)
Ballast load rating	5A (120-277V)
Incandescent load	360W (120V)/600W (277V)
Warranty	Five-year replacement warranty

Mechanical	
Mounting	Fixture mount, panel mount
Rating	UL94-5VA, Damp location rated
Shipping weight/Color	8 oz./Black
Temperature	32°F - 32°F (0°C - 60°C)
-	<u>-</u>
Body size	125mm X 25.4 mm X 30mm (L X H X W)