

DATASHEET

OVR PV T2 40-1000 P

Surge Protective Devices



Type 2 SPDs for Photovoltaic applications are capable of discharging the lightning currents within an electrical system resulting from indirect lightning events. They have effective voltage protection ratings keeping damaging voltage peaks from exceeding the withstand voltages of the protected equipment.

Application

They are typically installed inside the string/combiner boxes or inside the PV Inverter. Additional PV SPDs may be required for an optimal protection if cable lengths between SPDs are greater than 32ft.

Technical specifications and standards



Type 2 / UL Type 1 C.A



Imax: 40 kA



Up < 4 k\



— IEC 61643-31 UL 1449 5th ed

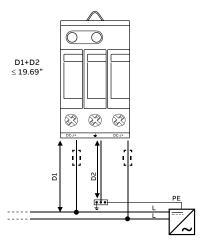
Key features		
Protection mode	DC+ to DC- / DC+ to G / DC- to G	
Number of protected lines	2	
End of life indicator	Green = functional / Red = replace	
Technology	Thermally protected varistor	

Electrical performances			
Maximal discharge current	Imax (8/20μs)	40	kA
Nominal discharge current	In (8/20μs)	20	kA
Maximal continuous operating voltage	UCPV	1000	VDC
Intended power system application (UL)	VPVDC	1000	VDC
Voltage protection level	Up (DC+ to DC- / DC+ to G / DC- to G)	4	kV
Voltage protection rating (UL)	VPR	3	kV
Surge circuit current rating	Iscpv	10	kA
Surge circuit current rating (UL)	SCCR	10	kAIC
Back up protection		Not needed up to Iscpv	
Leakage current	Icpv, Ipe	Check Installation Leaflet	μА
Response time		< 25	ns

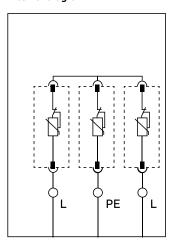
Mechanical features				
Dimensions	LxWxD	3.54 x 2.12 x 2.87	in	
Max. Solid/ Stranded wire (max)		4 - 2	AWG	
Stripping length		0.47	in	
Tightening torque		35.4	lbs	
Maximal altitude		6561	ft	
Operating temperature		-40 to 176	F	
Relative humidity		95 (non condensing)	%HR	
Degree of protection		IP 20		
Enclosure material rating and color		UL 94 V-0 / Grey RAL 7035		
Weight		.66 (300g)	lbs	

Replacement cartridge				
Product ID / Model no	OVR PV T2 40-1000 C	2CTB802402R1000		

Installation wiring



Internal diagram



Physical dimensions

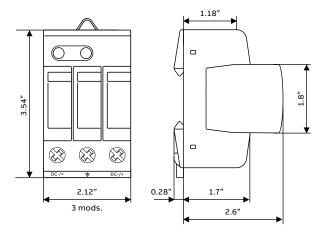


ABB Inc. 305 Gregson Drive, Cary, NC 27511 United States We reserve the right to make technical changes or modify the contents of this document without prior notice. With regard to purchase orders, the agreed particulars shall prevail. ABB Inc. does not accept any responsibility whatsoever for potential errors or possible lack of information in this document.

We reserve all rights in this document and in the subject matter and illustrations contained therein. Any reproduction, disclosure to third parties or utilization of its contents – in whole or in parts – is forbidden without prior written consent of ABB Inc. © 2022 ABB All rights reserved