

Medium voltage products

# ABB Electrification Products Division Technical Specification - UniSec

Project: Customer: Issuer: Ref.:





## **Table of Contents**

1	GENERAL SPECIFICATION: UNISEC (CCCMF)12KV	. 3
1.1	General Data / Type of apparatus	. 3
1.2	Electrical Data	. 3
1.3	Additional Data	. 4
1.4	Auxiliary supply and wiring data	. 4
1.5	Switchgear Accessories	. 4
1.6	Switchgear Composition: Unisec (CCCmF)12KV	. 5
2	TYPICAL UNIT DESCRIPTION	6
2.1	Panel: SDC	. 6
2.2	Panel: UMP	. 7
2.3	Panel: SFC	8



## 1 General Specification: Unisec (CCCmF)12KV

#### 1.1 General Data / Type of apparatus

Air insulated MV switchgear for secondary distribution type UniSec



#### • Type:

- Application:
- Additional technical requests:

-----

Domestic

Standard IEC 62271-200

Switch disconnector type SF6

ABB standard FAT (One day)

IP3X

• Internal Arc Classification (IAC): Front Accessibility (AF) ATTENTION: IAC A-F version - No access to rear and sides of the Swg while is in service. Installation distances to be respected.

> Yes -5°C /40°C

-5°C

≤1000 m

• Type of apparatus:

• Degree of protection:

- Packing:
- FAT Factory acceptance test:
- Customer approval of documents
- Ambient temperature (Mim/Max):
- Storage temperature:
- Altitude:

#### 1.2 Electrical Data

Rated voltage:	12kV
• Service voltage:	11kV
<ul> <li>Power frequency withstand voltage:</li> </ul>	28kV
• BIL:	75kV
Rated frequency:	50Hz
• Rated busbar current:	630A
<ul> <li>Rated short circuit current:</li> </ul>	25kA
<ul> <li>Rated short circuit current duration:</li> </ul>	1s
• Peak current:	62.5kA
<ul> <li>Arc test current 1s (According to IEC 62271-200):</li> </ul>	16 kA



## 1.3 Additional Data

1.3 Additional Data				
<ul> <li>Internal lighting</li> </ul>	Yes			
<ul> <li>Anti-Condensation heater of self-regulating type</li> </ul>	Yes, in cable compartment			
<ul> <li>Voltage presence indicating system</li> </ul>	Fixed lamps, type VPIS			
<ul> <li>Address labels on functional units</li> </ul>	Yes			
• Mimic diagrams	Yes			
Routine test reports	Yes			
<ul> <li>Our ABB standard drawing template</li> </ul>	Yes			
• Switchgear colour	RAL 7035			
• Busbars treatment	Insulated			
1.4 Auxiliary supply and wiring data				
<ul> <li>Local control voltage:</li> </ul>	230VAC			
<ul> <li>Auxiliary control voltage for Electromechanical lock on ES mechanism:</li> </ul>	230VAC			
<ul> <li>Control circuits cross section</li> </ul>	1 mm <sup>2</sup>			
<ul> <li>Voltage circuits cross section</li> </ul>	1.5 mm <sup>2</sup>			
<ul> <li>Current circuits cross section</li> </ul>	2.5 mm <sup>2</sup>			
<ul> <li>Earthing circuits cross section</li> </ul>	2.5 mm <sup>2</sup>			
<ul> <li>Interconnection circuits cross section</li> </ul>	2.5 mm <sup>2</sup>			
Wiring cable type	Standard, PVC			
<ul> <li>Wiring cable rated voltage</li> </ul>	ABB standard			
Wiring cable colors	STANDARD			
<ul> <li>Colour of Auxiliary AC</li> </ul>	Black			
<ul> <li>Colour of Auxiliary DC</li> </ul>	Black			
Colour of CT circuits	Black			
• Colour of VT circuits	Black			

Yellow/Green

Colour of Earthing circuits

### 1.5 Switchgear Accessories

- 1 Operating handle for switch disconnector
- 1 Lifting hooks
- 1 Left end cover 1700 mm, painted
- 1 Right end cover 1700 mm, painted



			Overall dimensions (*)		
Description	Qty	Weight (Kg)	Width (mm)	Depth (mm)	Height(mm)
<b>SDC (6</b> 30 A) <i>H01, H02, H03</i>	3	263	500	1070	1700
UMP (630 A) H04	1	247	750	1180	2000
<b>SFC</b> (630 A) <i>H05</i>	1	286	500	1070	1700
Sidewalls			54		
	-	1222	2804	1180	2000

#### 1.6 Switchgear Composition: Unisec (CCCmF)12KV

(\*) Dimensions calculate panel + accessories, lv box, IAC protection, .... For additional details, please refers to UniSec catalogue.

ABB wishes to highlight that values of dimensions and weights provided herein are preliminary and may change after final design preparation, based on final scope of supply and installation details of the switchgear. As a consequence, provided values of dimensions and weights are NOT to be considered as final but only for standard reference purposes.

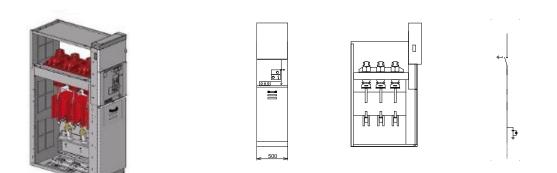
ACCORDINGLY, YOU EXPRESSLY ACKNOWLEDGE AND AGREE THAT VALUES OF DIMENSIONS AND WEIGHTS PROVIDED HEREIN ARE NEITHER FINAL NOR BINDING AND THAT THE RESULT OF THEIR USE IS NEITHER FEASIBLE NOR ACCURATE NOR ERROR FREE



## 2 Typical Unit Description

#### 2.1 Panel: SDC

(630 A, 2: H01, H02, H03)



- 1 Panel type SDC, LSC2A Switch disconnector unit 500 mm
- 1 Cable entry for 1-phase cables up to 300 mm2 (Single core)
- 1 Voltage presence indicator with fixed lamps type VPIS
- 1 Anti condensation heater for cable compartment 230VAC
- 1 Internal light
- 1 Installation and operating manual in English
- 1 Insulated bar
- 1 GSec Three position switch-disconnector and with earthing switch and 1-spring operating device
- 1 low voltage compartment for 500 mm functional unit
- 1 Necessary auxiliary circuit and MCBs are automatically included as per factory stds according panel configuration/selections.

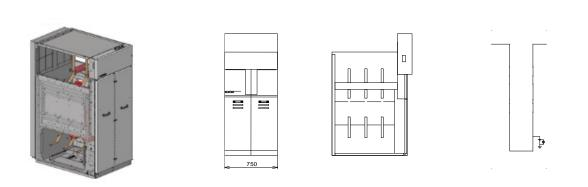
#### Additional Data

1 EARTH FAULT INDICATOR



#### 2.2 Panel: UMP

(630 A, 1: H04)

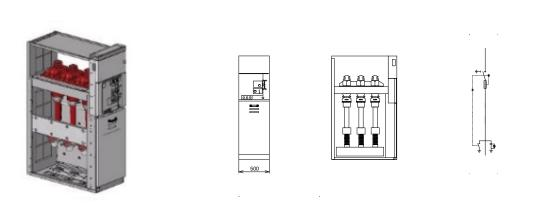


- 1 Panel type UMP, LSC2A Universal Metering Panel 750 mm
- 1 Voltage presence indicator with fixed lamps type VPIS
- 1 Sealable door lock
- 1 Insulated bar
- 1 Wide low voltage compartment for 750 mm functional unit
- 1 Necessary auxiliary circuit and MCBs are automatically included as per factory stds according panel configuration/selections.
- Generic Cast Epoxy DIN CT 12kV, Ip=X A
   (X: to be determined by the client, burdens will be adjusted accordingly)
- 3 Core1 : Is=1A; 10VA; 0.5; fs 5 Frequency: 50Hz
- 3 Voltage Transformer Phase-earth
- 3 Core 1 : Us=0,11/V3 kV; 50-100 VA; 0.5
- 3 Core 2 : Us=0,11/3 kV; 100 VA; 3P
  - Frequency: 50Hz

#### Additional Data

- 1 Smart Load Device
- 3 Ammeter
- 1 Voltmeter+7 position Selector switch
- 1 Space for multifunction meter





- 1 Panel type SFC, LSC2A Switch-fuse combination unit with cable 500 mm
- 1 Cable entry for 1-phase cables up to 95 mm2 (Single core)
- 1 Voltage presence indicator with fixed lamps type VPIS
- 1 Operating Handle for Switch-disconnector and Earthing switch
- 1 Anti condensation heater for cable compartment 230VAC
- 1 Internal light
- 1 Insulated bar
- 1 GSec Three position switch-disconnector and with earthing switch and 2-spring operating device

3 HV fuse 12 kV – UP to 100 A - ABB CEF

- 1 Downstream earthing switch with limited making capacity (2kA)
- 1 Fuse base
- 1 Fuse tripping
- 1 Indication of fuse status
- 1 Low voltage compartment for 500 mm functional unit
- 1 Necessary auxiliary circuit and MCBs are automatically included as per factory stds according panel configuration/selections.