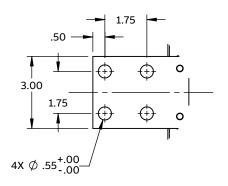
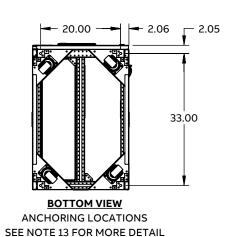


## NOTES:

- 1. INSTALLATION SHALL COMPLY WITH ALL APPLICABLE NATIONAL, STATE, AND LOCAL CODES.
- REFER TO PRODUCT DOCUMENTATION FOR ADDITIONAL DETAILS PRIOR TO SITE PREPARATION OR INSTALLATION.



DETAIL E SCALE 1 : 4 GROUND AND NEUTRAL BUS DETAILS



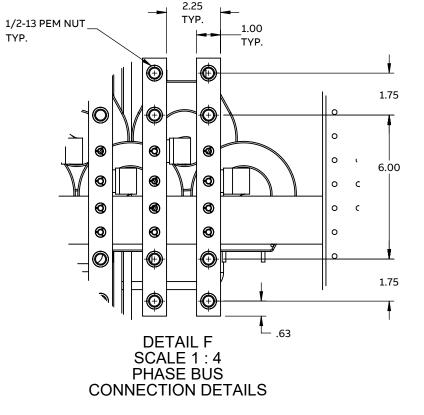


ABB OUTLINE DWG, 250A SS4

Document ID DRW-00095319 A0

Scale Page 1:24 2 / 2

Division/Dept. Power Protection