

# safety products **Safety lock** GKey

GKey is a robust safety lock with a die cast housing for hinged and sliding doors.

GKey offers an interlocking function reaching PL e/SIL 3 with high level coding. Power is needed to unlock GKey which makes GKey a safety lock.

GKey is fitted with a rear escape release button and manual unlocking (auxiliary release).

GKey offers four positions for 22 mm pilot devices.





# Safety and protection

# Escape release

The door can always be opened from inside the danger zone using the escape release button.

## **High level coding**

A standard mechanical interlock combined with RFID coding offers high level coding.

## Lockout function

GKey can be padlocked off for safe working.



# Easy to install

## Integrated buttons

There are four positions in the key housing that can be used for integrating push buttons, switches or pilot lights.



# Reliable in extreme conditions

## **Robust design**

Made of die cast aluminum alloy with a robust construction, GKey is ideal for use in mechanically demanding environments.

# **Ordering details**

GKey



GKey4 RU



FHS GKey4



**RHS GKey MKey** 



SCS GKey MKey



CE3P-10R-02



C2SS1-10B-20



CP1-11C-10



MA1-8130



### Ordering Details

For a complete safety lock, a switch and a mounting plate with front handle must be ordered separately. Rear handle, spring catch, pilot devices and blanking plugs for the unused positions are available and also ordered separately.

#### Switches

All models are fitted with an escape release button and delivered with a high level coded RFID actuator.

Material (body)	Positions for pilot devices	Manual unlock	Туре	Order code
Die cast	4	Yes	GKey4 RU	2TLA050304R0002

Mounting plate with front handle

The handle can be mounted on hinged doors and sliding doors, on the left or on the right. Note that door and frame must be aligned when the door is closed.

Each order code includes a mounting plate for the switch and a front handle.

Type of handle	ype of handle Material (mounting plates and sliding bolt)		Order code
Sliding	Die cast	FHS GKey4	2TLA050310R0032

#### Accessories - Rear handle and spring loaded catch

The spring loaded catch prevents from closing the door by mistake. When the sliding handle is in open position, the catch must be pulled in order to be able to push back the handle to closed position.

Type of handle	Material	Description	Туре	Order code
Sliding	Die cast	Rear handle	RHS GKey MKey	2TLA050040R0510
		Spring catch	SCS GKey MKey	2TLA050040R0511

#### Accessories - Pilot devices

Pilot devices and blanking plugs must be ordered separately. Make sure that the total amount is 4, so that all holes in GKey4 are covered.

Description	Contacts	Illuminated	Voltage	Туре	Order code
Emergency stop button	2NC	No	24 V AC/DC	CE3P-10R-02	1SFA619501R1051
Selector switch	2NO	No	24 V AC/DC	C2SS1-10B-20	1SFA619200R1026
Push button Green	1NO	Yes	24 V AC/DC	CP1-11G-10	1SFA619100R1112
Push button Yellow	1NO	Yes	24 V AC/DC	CP1-11Y-10	1SFA619100R1113
Push button Blue	1NO	Yes	24 V AC/DC	CP1-11L-10	1SFA619100R1114
Push button White/Clear	1NO	Yes	24 V AC/DC	CP1-11C-10	1SFA619100R1115
Push button Black	1NO	No	24 V AC/DC	CP2-10B-10	1SFA619101R1016
Blanking plug Black				MA1-8130	1SFA611920R8130
Legend plate holder (without insert)				KA1-8120	1SFA616920R8120

#### More information

For more optional pilot devices, pre-printed legend plate inserts and other accessories, please see the Compact range of ABB pilot devices:

http://new.abb.com/low-voltage/products/pilot-devices

# Technical data

GKey

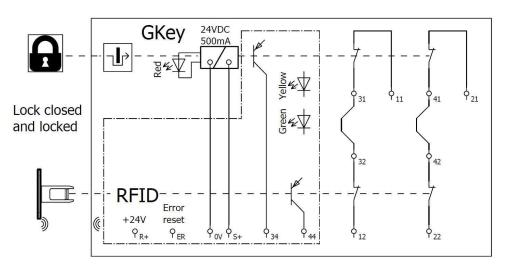
## Technical data

Approvals	cUus		
Conformity	((		
	2006/42/EC		
	EN 60947-5-3 EN ISO 14119		
	EN ISO 13849-1		
	EN 62061 UL 508		
Functional safety data	02,000		
EN 62061:2005+A1:2013	SIL3		
	PFH = $4.77 \times 10^{10}$ (corresponds to $4.8\%$ of SIL3),		
	PFD = 4.18 x 10 <sup>-5</sup> (corresponds to 4.2% of SIL3) Proof test interval T, = 20 a		
EN ISO 13849-1:2008	PL e (if both channels are used in conjunction with a SIL3/PL e control device),		
	Category 4, MTTF <sub>d</sub> = 1100 a, DC high		
Assumptions	d <sub>op</sub> = 365d, h <sub>op</sub> = 24h		
If the product usage differs fror	n these assumptions (different load, operating frequency, etc.) the values must be adjusted accordingly.		
Electrical data			
Operating voltage	+24 VDC ± 10%		
Holding force	3000 N		
Mechanical data			
Connection	M20 (x3)		
Operating temperature	-25 °C +40 °C		
Protection class	IP65. (If pilot devices have better protection class a higher rating can be achieved.)		

#### More information

For more information, e.g. the complete technical information, see product manual: GKey  $\underline{\rm 2TLC010048M0201}$ 

### Electrical connection

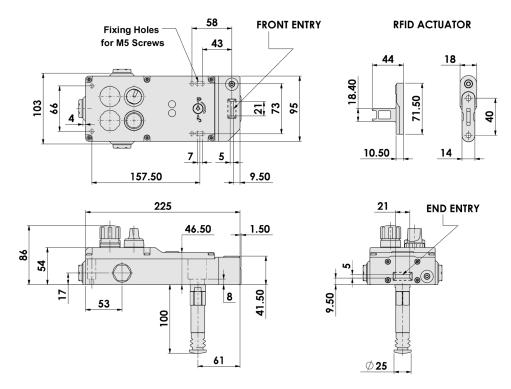


Actuator must be in place and RFID coding verified for the safety contacts to close.

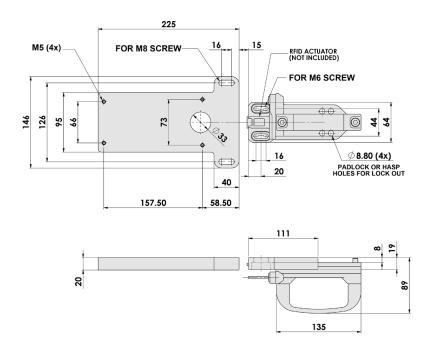
# **Dimension drawings**

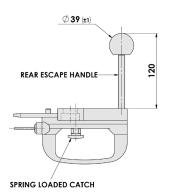
GKey

# Dimensions - GKey4 switch and actuator



Dimensions - FHS GKey4 with rear handle and spring loaded catch





All dimensions in mm



– CONTACT ABB AB Jokab Safety Varlabergsvägen 11 SE-434 39 Kungsbacka Tel. +46 (0)21-32 50 00

www.abb.com/jokabsafety

#### — Note

We reserve the right to make technical changes or modify the contents of this document without prior notice. With regard to purchase orders, the agreed particulars shall prevail. ABB does not accept any responsibility whatsoever for potential errors or possible lack of information in this document. We reserve all rights in this document and in the subject matter and illustrations contained therein. Any reproduction, disclosure to third parties or utilization of its contents – in whole or in parts – is forbidden without prior written consent of ABB. Copyright© 2018 ABB. All rights reserved.