

MEDIUM VOLTAGE PRODUCT

VT Guard Pro / VT Guard Pro – D

Solution for Ferroresonance Elimination



01 Experimental demonstration of VT Guard Pro effectiveness

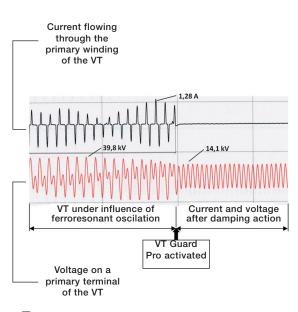
02 Connection of VT Guard Pro to open delta configuration (connection of the VT Guard Pro-D described in User manual)

Description

VT Guard Pro is an advanced security device that protects MV inductive voltage transformers (VTs) against ferroresonant oscillations. It is designed to be used in open-delta connection of three single-phase VTs. Ferroresonant oscillations may be initiated by transient events (such as switching operations) in power networks. The undamped ferroresonant oscillations are dangerous to the equipment installed due to large overcurrents and overvoltages which may lead to permanent damage of the equipment. VT Guard Pro belongs to a new family of advanced protection devices that protect VTs against ferroresonant phenomena by proper and prompt damping action (Fig. 1), without creating excessive power consumption (as in the case of using ordinary damping resistors) during normal operation of the network.

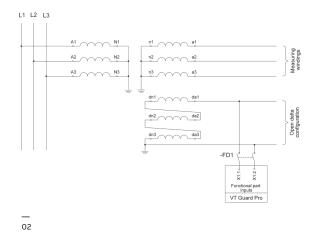
VT Guard Pro and VT Guard Pro-D

Two versions of the VT Guard Pro are available. Both versions are identical from the functionality point of view (damping ability), but the VT Guard Pro–D has extended functions that allow self-diagnosis and enable possibility of cooperation with superior system. This diagnostic feature allows the device to check itself (functionality of its circuits) and is able to send information about its state to a superior system.



Application

VT Guard Pro should be connected in open delta configuration of three single-phase VTs, as it is shown in Fig. 2. VT Guard Pro may be used together with earth-fault protection already connected in open delta (VT Guard Pro should be connected in parallel to the earth-fault protection).



Advantages

- Lower resistance than in standard damping resistor (provides better damping ability)
- Mounted in the LV compartment on DIN rail
- Small size
- Applicable to MV instrument voltage transformers, with residual windings
- One VT Guard Pro protects all 3 voltage transformers in open delta connection
- High reliability (redundancy circuits)
- Advanced setting (time delay, threshold voltage)

VT Guard Pro-D offers additional functions

- Device status indication by LED + auxiliary contact
- Cooperation with superior system

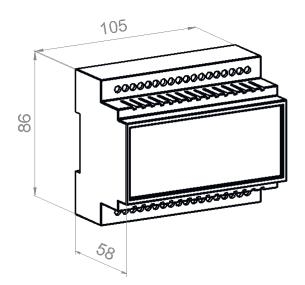
Technical parameters

	Device part	Rated operational voltage	Ue	100/110	V AC
		Max. operational current	l e,max	10 A/0.2 s	
		Voltage range	U	0-110	V AC
		Nominal frequency	f _n	50/60	Hz
		Time delay	t _d	0.4; 1.4; 2.4; 3.4	S
		Threshold voltage	U _t	20; 25; 30	V
	Diagnostic	Rated control supply voltage	Us	100/V3; 100/3	V AC
		Voltage range	U	33 -110	V AC
		Nominal frequency	f _n	50/60	Hz
	Auxiliary contacts	Rated control circuit voltage	U _c	230 (max. 100 mA)	V AC
				220 (max. 100 mA)	V DC

Operating ambient temperature	-25°C to +50°C
Storage & transportation temperature	-40°C to +85°C
Humidity	up to 90 %
Protection class	IP 20

Note:	
VT Guard Pro contains:	Functional part only
VT Guard Pro-D contains:	Functional, Diagnostic and Auxiliary contacts

Dimensional Drawing





CONTACT US ABB s.r.o. ELDS Brno Videnska 117, 619 00 Brno, Czech Republic Tel.: +420 547 152 021 +420 547 152 854 Fax: +420 547 152 626 E-mail: kontakt@cz.abb.com

NOTE

We reserve the right to make technical changes or modify the contents of this document without prior notice. With regard to purchase orders, the agreed particulars shall prevail. ABB does not accept any responsibility whatsoever for potential errors or possible lack of information in this document. We reserve all rights in this document and in the subject matter and illustrations contained therein. Any reproduction, disclosure to third parties or utilization of its contents in whole or in parts - is forbidden without prior written consent of ABB.

Copyright© 2021 ABB All rights reserved