



MEDIUM VOLTAGE AIS ANSI SWITCHGEAR

# **Advance and Advance 27**

Non-arc-resistant MV ANSI switchgear



# **Agenda**

#### Advance and Advance 27

- Ratings, dimensions and qualifications
- MV ANSI circuit breakers for Advance and Advance 27
- Design features
- Auxiliary compartments
- Enclosures
- Accessories
- Key options
- Key differentiators and values





## Ratings, dimensions and qualifications

#### Metal-clad non-arc-resistant switchgear

**Voltage ratings:** Advance = 5, 8.25 and 15 kV; Advance 27 = 27 kV

**Continuous current ratings:** 5-15 kV - 1200, 2000, 3000 A, (4000 AFAC\*); 27 kV – 1200/2000 A

**Interruption ratings:** 5-15 kV - 25, 31.5, 40, 50 and 63 kA; 27 kV – 16, 25 kA

**Enclosure type:** Category B

**Enclosure dimensions:** 36"w x 95"h x 85/92"d (27 kV is 92"d only)

Rear 10" or 20" extensions and front 10" extensions available

Outdoor enclosure: Outdoor Non-Walk-in (ODNWI); Single Row Walk-in (ODSRWI) or eHouse/PDC

ODNWI is ABB design, tested and UL certified to C37.20.2

ODSRWI design is by Switchgear Power Systems (third-party)

**Certifications:** Advance = C37.20.2-1993; UL; CSA\*\*; Advance 27 = C37.20.2-1993; UL

**Seismic qualified to:** UBC-1997, IBC-2012, CBC-2013, ASCE 7-10, IEEE 693-2005

SDS = 2.0 g, SS = 3.0 g, Ip = 1.5 for z/h = 1

\* 4000 A is forced air cooled rating

\*\*CSA available for 5/15 kV only



#### MV ANSI circuit breakers

#### **Key features and values**

- All breakers have integrated racking trucks
- Roll-on-floor options are available to allow breakers in lower compartments to be rolled directly into the frame without the use of ramps or lift trucks
- ADVAC® breakers require the least amount of maintenance of all spring-charged mechanism breakers on the market today
  - SmartCoil quick change technology included with ADVAC Model 4 breakers
- AMVAC<sup>™</sup> breakers require the least amount of maintenance of all breakers on the market
- AMVAC comes standard with a 5-year warranty







AMVAC™ Model 4

**ADVAC® Classic** 

Breaker	Voltage class (kV)	Continuous current (A)	Interrupt (kA)	Close and latch (kA, peak)	BIL (kV, peak)	Low frequency withstand (kV)
ADVAC M4	5, 8.25,15	1200, 2000, 3000	25, 31.5, 40, 50	65, 82, 104, 130	60, 95	19, 36
AMVAC M4	5, 15, 27*	1200, 2000, 3000	25, 31.5, 40, 50	65, 82, 104, 130	60, 95, 125*	19, 36, 60*
ADVAC Classic	5, 15	1200, 2000, 3000	63	164	60, 95	19, 36

<sup>\*</sup>AMVAC 27 ratings = 1200 and 2000 A, 25 kA maximum, breaker is UL certified to 28.5 kV ADVAC breaker not available for Advance 27



# **Advance**

#### Generator circuit breakers

#### **ADVAC G generator circuit breakers**

Tested to new combined IEC 62271- C37.013 standards

- 50 kA GFF/50 kA SFF Advance/SafeGear
  - Non-UL version released Q4-2017
  - UL version to be released when 50/63 GCB is completed
- 25 kA GFF/40 kA SFF Advance/SafeGear
  - UL version released Q4-2017
  - 50 kA GFF/63 kA SFF for use in SafeGear HD platform only. Currently in development



#### **Customer values**

Tested to the latest global standard IEC/IEEE 62271-37-013

Enables compact and full protection and connection of small power generators

Tested for out-of-phase switching and dccomponents up to 130%

Withstand higher TRV values than breakers tested to previous C37.013a standard

Tested to the higher duty M2 mechanical endurance classification

Can be used with the ABB SmartRack® electric racking system

**GFF – Generator Fed Fault** 

SFF – System Fed Fault



# Design features

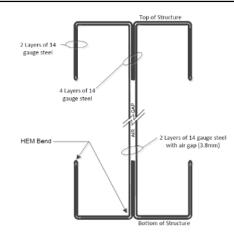
#### **Galvanized steel construction**





- High reflectivity increases visibility in compartments
- Corrosive resistant-suitable for use in unusual environment conditions
- Modular construction provides isolated LV compartments for increased personnel safety

#### Hem bending



- Superior strength and rigidity
- Reduced sharp edges for increased safety
- Reduces arc propagation between compartments
- Forms a self-supporting structure

#### **Delrin technology**



PT, CPT and CPT fuse primary connections use Delrin tipped primary contacts

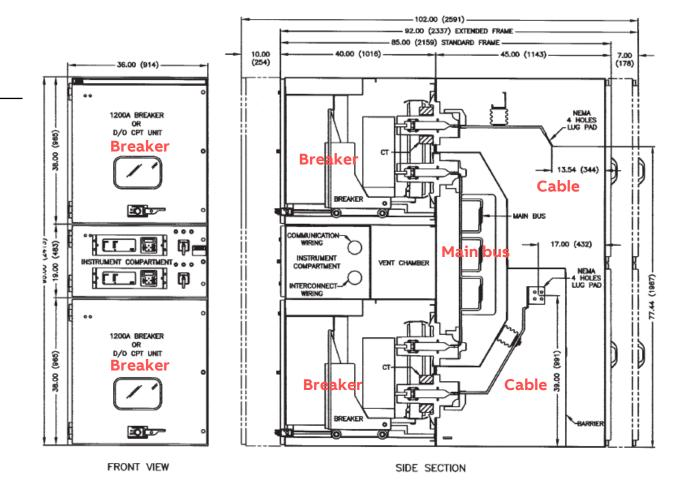
- Increased personnel safety by eliminating arcing during racking
- Negates the need for shutters in auxiliary device compartments



# Design features

#### **Compartments**

- Breaker top or bottom, one-high or two-high (stacked)
- Instrument LV compartment isolated from HV
- Auxiliary compartments
- Main bus compartment
- Cable compartment
- Vent chamber (used for cooling in Advance)
- 10-inch front extension can be added allows relays and instruments to be located on breaker doors
- Customized depths available when needed
- Modular design offers great flexibility in design configurations, increased personnel safety and robust structural integrity.





# Design features

#### **Cable compartments**

Insulated boots for cable connections

Cable support structures

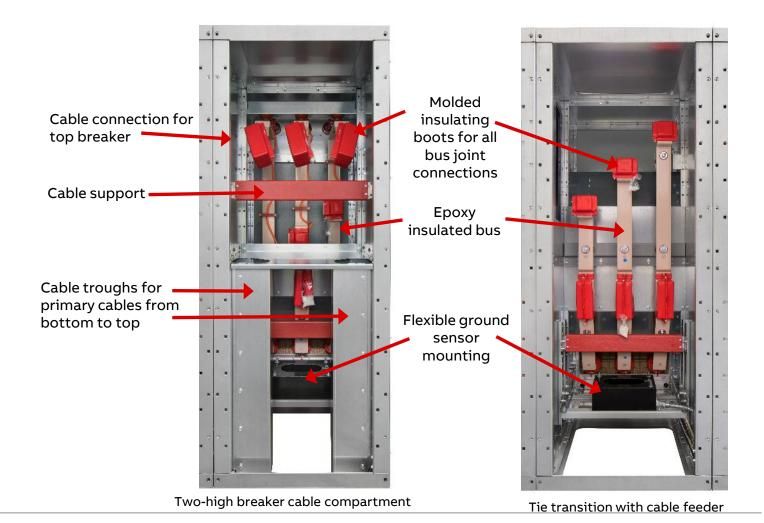
Adjustable ground sensors mounting

Cables routed through segregation barriers to meet metal-clad construction requirements

Floor cover plates available for snubbing up cable conduits

Galvanized steel construction makes it easier to see inside the cable compartments

Ample room for cable pulling and bend radius





# Design features

#### **Breaker compartments**

- Automatic primary and secondary disconnects
- Shutters to cover primary contacts
  - Advance standard: grounded metal, Lexan available. Advance 27 standard: Lexan
- Breaker position indicator
- Large viewing window on breaker door for quick, easy breaker position verification
- · Dead front design when breaker is installed
- Breaker-to-door interlock available
- Closed-door racking for personnel safety
- Current transformers located on bushings
- SmartRack remote racking system available
   Keeps operators away from switchgear



Advance Breaker Compartment




Advance 27 breaker compartment

#### **Customer values**

- Closed-door racking provides a higher degree of operator safety than typical open-door racking
  - SmartRack remote racking available
     Improves operator safety
- Automatic primary and secondary contacts for increased reliability
- Large viewing windows and position indicators – safely determine the breaker position within the frame
- Automatic shutters for ensuring all primary parts are not exposed



# Breaker compartment

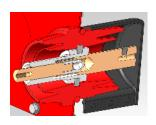




# **Auxiliary compartments**

#### PT, CPT and CPT fuse compartments

- Closed-door racking
- Delrin snuffer contact technology
- PTs Wye-Wye, Open Delta, Broken Delta
- CPT 5, 10 or 15 kVA, single-phase w/integral fuse
- Standard secondary breaker mechanically interlocked with CPT truck
  - CPT Fuse Single- or three-phase applications
  - For remote or rear mounted CPT
  - 5/15 kVA up to 112.5 kVA 3-ph, 50 kVA 1ph
  - 27 kV up to 45 kVA 3-ph, 50 kVA 1-ph







#### **Customer values**

- Closed-door racking provides a higher degree of operator safety than typical open door racking
- Delrin snuffer contact technology increases product reliability and operator safety
- CPT rollout compartments provide increased flexibility and compactness of design



#### Tools and accessories

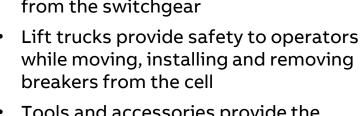
#### **Tools and accessories**

- Breaker operation accessories:
  - Racking crank and lifting yoke
  - Test jumper connects between compartment and externally located breaker
  - Test cabinet allows testing in adjacent room
- SmartRack remote racking system
  - Electrically racks the breakers in and out of the compartment – keeps personnel away from frame
- Hydraulic foot operated lift truck
- Manual and electrically operated Ground & Test devices (up to 50 kA)
  - Safely ground primaries when performing maintenance











- G&T devices provide means to safely test and ground the primary circuits for maintenance personnel
- SmartRack provides personnel safety by allowing operators to rack breakers in and out while being safely away from the switchgear
- while moving, installing and removing
- Tools and accessories provide the means to easily operate and maintain the circuit breakers used in switchgear



## **Advance & Advance 27**

# Key options

#### Ultra Fast Earthing Switch (UFES)

# Incident energy level reduction device

Clears arc faults by grounding system

</= 4 ms to extinguish arc fault

Can work as stand alone or in conjunction with REA arc detection system

Increases personnel safety by reducing the incident energy level

Prevents switchgear damage – increases reliability

Fastest in market from sense to trip

#### **Asset health monitoring**

#### **Options available:**

- IR sensing (wired)
  - Temp & humidity only
- SAW sensing (wireless)
  - Temp, humidity, PD
- HMI for front of switchgear available
- Improves personnel safety as IR ports not needed/less time required by operators to be around equipment
- Increases reliability by detecting potential issues before they create a fault

### **REA arc detection system**

# High speed arc detection <2.5 ms

- Light detection via fiber optic
- Light or light and current can trip
- Multi-shot use
- Can be coordinated with other protective devices
- Clears arc fault in 53-85 ms
- Can be used with the Ultra Fast Earthing Switch - UFES



# Key options

#### **Digital switchgear solutions**

# IEC61850 w/GOOSE messaging and process bus

Voltage and current sensors

Low energy analog input relays

#### **Safety**

- No open secondary CT issue
- Low output voltages
  - ~180 mv for current; ~10 V for voltage

Simple - 80% less wiring

**Reliable** – No CT saturation; No ferro resonance

**P&C flexibility** – Last minute load changes are no problem



#### Fault current protection

#### FC protector and IsLimiter

- Solves problems of short circuit values exceeding equipment ratings
- IsLimiter easily coordinated with P&C systems
- Construction savings
  - Cables, raceway, replacing switchgear
- Can reduce fault current requirements for entire system in greenfield applications





# Key options - enclosures

#### **Enclosure types**

Indoor construction as defined by ANSI C37.20.2 Outdoor enclosures available:

- Outdoor non-walk-in (ODNWI)
  - Designed and tested per ANSI C37.20.2, similar to NEMA 3R
  - Designed and manufactured by ABB
- Outdoor single-row walk-in (ODSRWI) (sheltered aisle)
  - Designed and manufactured by Switchgear Power Systems (SPS)
  - NEMA 3R construction
- Power Distribution Center (PDC) (e-house)
  - PDC's by third-party suppliers



#### **Customer value**

- Enclosures designed and tested to ANSI standards ensure highest quality and reliability
- ODNWI enclosures are a low cost option for unmanned sites
- ODSRWI enclosures provide aisle space for operating and maintaining equipment out of the weather elements



# Key options - utility metering cabinets

#### Advance/Advance 27 – UMC features and ratings

- Voltage ratings of 5, 8.25 and 15 kV
- Fault current ratings of 25, 31.5, 40 and 50 kA
- Continuous current ratings of 1200/2000/3000 A
- Certified to ANSI 37.20.2
- Typical dimensions: 95"h x 85/92"d x 36-60"widths
- Padlockable and sealable PT, metering and CT compartments
- Available in hot or cold sequence configurations
- Top or bottom entry with bus duct or cables
- Custom designs can be made for just about any utility

#### **UMC** customer value

- Flexibility in design to meet most all utility requirements
- Can be integrated into the switchgear line-up, or set as stand alone
- Flexible cable entry options that can accommodate large or multiple cables or bus duct
- Pre-engineered and approved designs for: EUSERC 400 std, Idaho Power, NV Energy, PG&E, Portland Gen. Elec, Power Utility Districts, Puget Sound Energy, Sempra Energy
- ABB can obtain UMC design approval directly with the utility



# Key differentiators and values

#### Differentiator

- Separate low voltage compartment for instrumentation mounting
- Use of hem bending and galvanized steel
- Modular building block design
- 85-inch depth for all 5 and 15 kV applications, 35-inch width and 92-inch depth at 27 kV(competitors average 95 inches deep)
- Optional active arc-mitigating devices such as UFES and REA
- SmartRack remote racking system for all breakers and auxiliary compartments
- ADVAC and AMVAC breakers offer the lowest maintenance in the industry

#### **Value**

- Instrumentation and controls are mounted away from MV presence personnel safety
- Robust construction with natural corrosion resistance reliability
- Field changes or repair times greatly reduced reliability and flexibility
- Space savings means dollars saved in PDC or e-house applications – reduced cost of ownership
- Active arc-mitigation can result in reduced incident energy level – offers increased personnel safety
- · Remote racking means increased operator safety
- Less maintenance = less cost and increased personnel safety

Advance with AMVAC or ADVAC offers the safest, most reliable MV ANSI non-arc-resistant switchgear available



#