

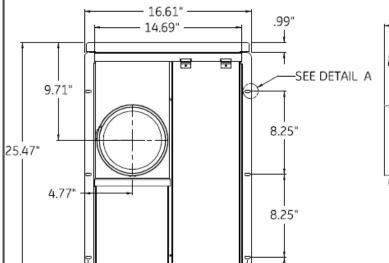
Wire Sizes

Wire Range - Line	Wire Range - Neutral	Wire Range Ground
(CU/AL)	(CU/AL)	(CU/AL)
CU Solid: (1) #14-#8;	CU Solid: (1) #14-#8;	CU: (8) #14-#8 & (3) #14-#4
CU Stranded: (1) #14-2/0	CU Stranded: (1) #14-2/0	
AL Solid: (1) #12-#8	AL Solid: (1) #12-#8	-or- AL: (8) #12-#8 & (3) #6-#4
AL Stranded: (1)#12-2/0	AL Stranded: (1)#12-2/0	AL. (0) #12-#0 & (3) #0-#4



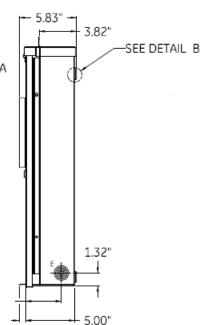


Front View

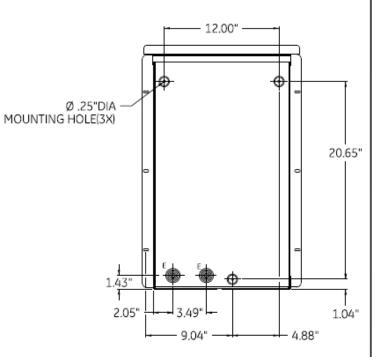


4.10"

Side View



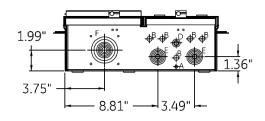
Back View



Bottom View

— 7.33" ---||--- 6.77" ---

- 15.84"



All DIMENSIONS HAVE +/- .125 TOLERANCE

SYMBOL	SIZE	QTY.
Α	9/32 KO	2
В	1/2 KO	10
С	3/4 X 1 KO	1
D	3/8 X 1/2 X 3/4 KO	1
Ε	3/8 X 1/2 X 3/4 X 1 X 1 1/4 X 1 1/2 KO	7
F	1/2 X 3/4 X 1 X 1 1/4 X 1 1/2 X 2 X 2 1/2 KO	2



imagination at work

Main Lug Only - Ring - 100A 10K - 2/4 Circuits - N3R Encl – Side-by-Side-Semiflush Front -UG/OH Incoming Feed- EUSERC

CAT NO	DWG DATE	REV#
TSL210CFCU	6/4/2015	01