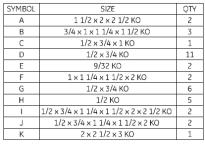


SEE DETAIL A



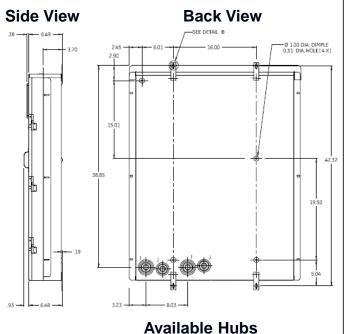
Note: All Dimensions have ±0.125 Tolerance

Detail A

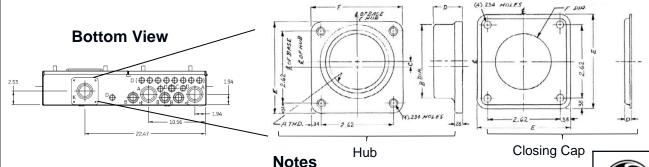


1.00





Hub Dimensions



A-THD "3/4-14" 1.31 0.81 1.03 3.31 TC75 2 1.53 1.03 3.31 "1 - 11 ½ " 0.69 TC100 "1 1/4 - 11 1/2 1 1.88 0.53 1.03 3.31 TC125 "1 ½" - 11 ½ 0.42 1.03 3.31 2 2.12 TC150 1.03 3.31 2 "2 - 11 1/2" 2.62 0.2 TC200 1.22 "2 1/2 - 8" 3.19 NONE 3.31 TC250 TCCP NONE NONE 0.25 3.38 Closing NONE

Utility main breaker (THQMV) factory installed. Optional secondary main can be field installed

Main Wire Size Terminals

1/2" Studs Provisions for UL Listed One or Two Hole NEMA Mounting Terminals

Compression Terminals Limited to 800 KCMIL Single Conductor, HOMAC Series AL-NTN, AL-TN or Equivalent.

Compression Terminals Limited to 400 KCMIL for Stacking Lugs, HOMAC Series ASL-NTN or Equivalent.

Pressure Terminals Limited to 1000 KCMIL Single Conductor, ILSCO Type TA or Equivalent.

Pressure Terminals Limited to 350 KCMIL Single Conductor, ILSCO Type AU or Equivalent.



imagination at work

Main Breaker Dual THQMV - Ring - 400A - 24/42 Circuits - N3R Encl - SBS-Surface/Convertible Front-UG Incoming Feed-Link Bypass-EUSERC

CAT NO	DWG DATE	REV#
TSDA2440UC42	6/4/2015	01