# ReliaGear<sup>TM</sup> neXT Panelboard



# **Replacement Part Instructions**

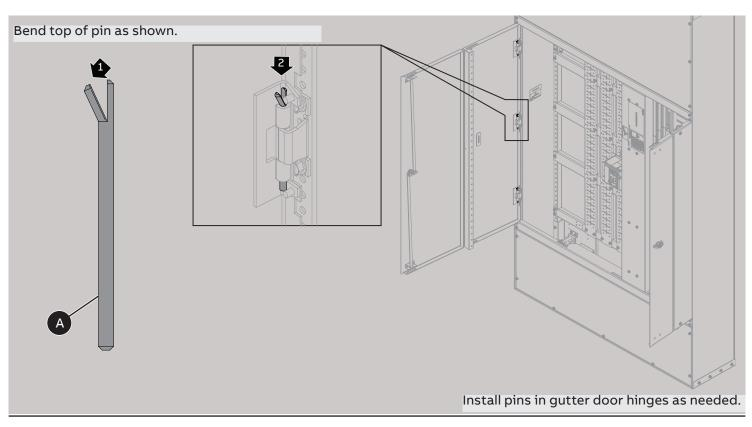
## WARNING

Danger of electrical shock or injury. Turn OFF power ahead of the panel board or switchboard before working inside the equipment or removing any component. Equipment is to be installed and maintained by properly trained and qualified personnel only.

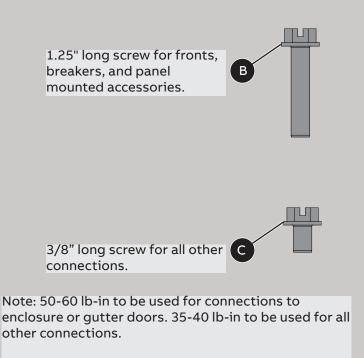


	Kit Catalog Number	Qty.
A	RGRPDPIN	6X
B	RGRPTSCR	10X
C	RGRPTSCR	10X

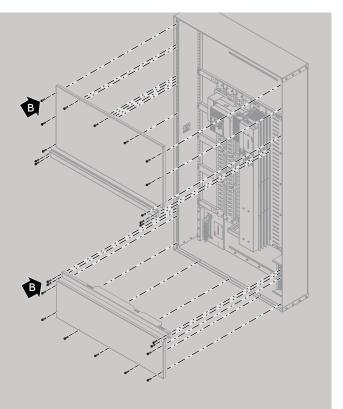
### Replacement Door Pins



Replacement Thread-Forming Screws



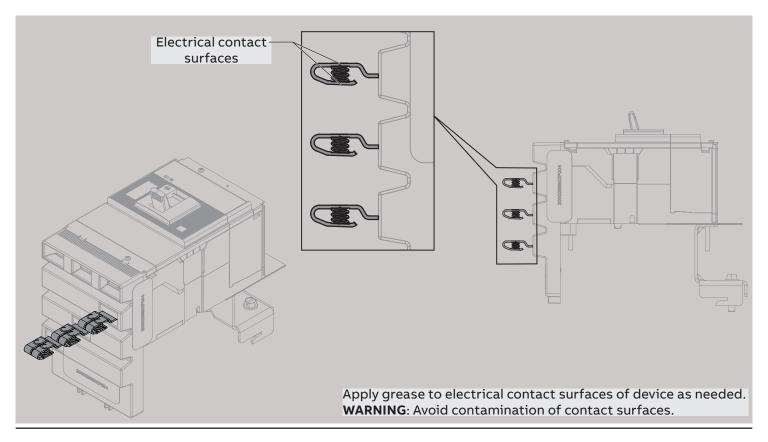
Refer to applicable instruction sheet if needed.



1

2

### **Replacement Electrical Grease**



 Disclaimer : These instructions do not cover all details or variations in equipment nor do they provide for every possible contingency that may be met in connection with installation, operation are covered sufficiently for the purchaser's purposes, the matter should be referred to the ABB Company.

 ABB Inc.
 We reserve the right to make technical changes or modify the contents of this document and in the subject matter and illustrations conument without prior notice. With regard to purchase orders, the agreed particulars shall prevail. ABB AG does not accept any responsibility whatsoever for potential errors or possible lack of information in this document.
 We reserve all rights in this document and in the subject matter and illustrations conument without prior notice. With regard to purchase orders, the agreed particulars shall prevail. ABB AG does not accept any responsibility whatsoever for potential errors or possible lack of information in this document.
 We reserve all rights not contents of ABB AG. Copy- right@ 2019 ABB All rights reserved

 -in whole or in parts - is forbidden without prior written consent of ABB AG. Copy- right@ 2019 ABB All rights reserved

3