Electrical installation solutions for buildings

Arc Fault Detection Devices

Index	
AFDD S-ARC1	3/2
AFDD DS-ARC1	3/8

AFDD S-ARC1:

Arc Fault Detection Device Integrated with MCB

Easy to install

Twin terminals for separate feeding with busbar and cables. Connection possible both from top and bottom side.

Test pushbutton and self test

Test pushbutton to verify the correct functioning of the arc fault detection device.
Internal self test is also continuously running in order to check the arc detection

LED for troubleshooting

LED troubleshooting indicator to monitor the operation of the AFDD and give indication of the cause of the trip. Possibility to recall in memory the last tripping due to arc fault and overvoltage.

Contact position indicator (CPI)

To always know the status of the contacts (red: closed; green: open) Independent from the toggle position



Anti counterfeiting

RFid tag containing a unique serial number assigned to ABB in order to authenticate the product.

Laser printed information

Information on the device are laser printed to ensure readability over time.

Combination with auxiliary elements

Platform suitable for combination with System pro M compact® accessories.

The S-ARC1 is the new 1P+N Arc Fault Detection Device (AFDD) with an integrated Miniature Circuit Breaker (MCB) in only two module width. Besides the overcurrent protection of the MCB, the S-ARC1 provides additional protection against series, parallel and earth arc faults. The series is perfectly integrated with ABB's System pro M compact® range. Combined with a Residual Current Circuit Breaker (RCCB) as upstream device, the S-ARC1 provides the best solution for complete protection of electrical installations in buildings.



LED for easy troubleshooting

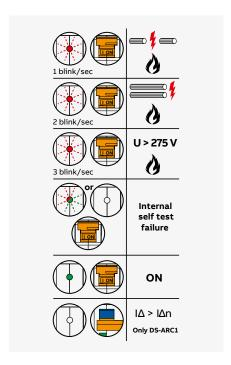
LED to monitor the correct working conditions of the device and have an easier troubleshooting in case of trip. Consequently the downtime for maintenance can be reduced.

- Toggle ON: GREEN LED
- Toggle OFF: LED OFF
- Different indications after the trip, after reclosing the toggle
- Possibility to recall in memory the last tripping due to arc fault and overvoltage



LED color	Blink/ sec	Signalling duration	Cause of trip
Green		Permanent	Manual trip, manual test , overcurrent
Red blinking	1	5 sec	Series arc
Red blinking	2	5 sec	Parallel arc
Red blinking	3	5 sec	Over voltage

In case of internal self test failure, the led can switch off or start blinking green/red alternatively.




Dedicated sticker for LED

Dedicated sticker that summarizes the LED function is present in addition to the instructions sheet.



Double slot terminals

Fail-safe terminals to avoid improper connection. Two slots of different dimensions (25 mm² and 10 mm²) available to allow the connection both with cables and busbars. Connection possible both from top and bottom side. Standard System pro M compact® clip ensures a stable fixing on DIN rail and easy and fast mounting and dismounting operations.



Compatibility with busbars

A quick and easy installation is possible in one step using a standard ABB System pro M compact® busbar: no additional cables required for the wiring.



All information on the device

Main technical information are laserprinted on the front and left side of product to ensure long readability.

Technical features and overall dimensions

				S-ARC1	S-ARC1 M	
	Standards			IEC/EN 62606;	IEC/EN 60898-1	
Electrical	Number of poles			1P	' + N	
Functions	Rated current I _n		Α	6 ≤ I	n ≤ 40	
	Rated voltage U _e		V	230	- 240	
	Insulation voltage U _i		V	500	VAC	
	Overvoltage category				III	
	Pollution degree			2		
	Min. operating voltage		٧	1	70	
	Threshold for protection against overvoltage		٧	275		
	Rated frequency		Hz	50)/60	
	Rated breaking capacity acc. to IEC/EN 60898-1	ultimate I	Α	6000	10000	
	Rated breaking capacity acc. to IEC/EN 60947-2	ultimate I	kA	7.5	10	
	(only referring to short circuit test)	service I _{cs}	kA	6	7.5	
	Rated residual breaking capacity IΔm	C3	Α	60	000	
	Rated impulse withstand voltage (1.2/50) U		kV		4	
	Dielectric test voltage at ind. freq. for 1 min.		kV	2.5 (50/60) Hz, 1 min.)	
		B: $3 I_{n} \le I_{m} \le 5 I_{n}$				
	Thermomagnetic release – characteristic	C: $5 _{n} \le _{m} \le 10 _{n}$				
	Energy limiting class			3		
Mechanical	Housing			Insulation gro	oup I, RAL 7035	
nain features T	Toggle				n group II, able in ON-OFF-positions	
	Contact position indication			Green/re	ed window	
	Electrical life			10000 o	perations	
	Mechanical life			20000 operations		
	Durate ation do avec and to EN COT 20	housing		IP4X		
	Protection degree acc. to EN 60529	terminals		IF	P2X	
	Shock resistance acc. to IEC/EN 60068-2-27			25 g – 2 sh	ocks – 13 ms	
	Vibration resistance acc. to IEC/EN 60068-2-6			0.2 mm or 5 g – 20 cy	cles at 5 150 5 Hz	
	Environmental conditions (damp heat) acc. to IEC/EN 60068-2-30		°C/ RH	28 cycles with 55°C/90 –	96% and 25°C/95 – 100%	
	Reference temperature for setting of thermal element		°C	3	30	
	Ambient temperature (with daily average \leq +35 °C)		°C	-25.	+55	
	Storage temperature		°C	-40	+70	
Assembly	Terminal type	top/bottom			al cylinder-lift terminal protected)	
	Terminal size for cables	top/bottom	mm²	25	5/25	
	Terminal size for busbars	top/bottom	mm²	10)/10	
	Tightening torque	top/bottom	Nm	2	2.8	
	Stripping length of the cable		mm		12	
	Mounting			on DIN rail EN 60715 (35 mr	n) by means of mounting clip	
	Mounting position			a	iny	
	Supply from			Top/botto	m terminals	
Dimensions	Dimensions (H x D x W)		mm	85 × 6	69 × 35	
and weight	Weight		g	1	80	

Technical features and overall dimensions

Installation				
Terminal type	top / bottom		failsafe bi-directional cylinder-lift terminal (shock protected)	failsafe bi-directional cylinder-lift terminal (shock protected)
Terminal size for cables	top/bottom	mm²	25/25	25/25
Terminal size for busbars	top / bottom	mm²	10/10	10/10
Tightening torque	top / bottom	Nm	2.8	2.8
Stripping length of the cable		mm	12,5	12,5
Mounting			on DIN rail EN 60715 (35mm) by means of mounting clip	on DIN rail EN 60715 (35mm) by means of mounting clip
Mounting position			Any	Any
Supply from			Top/Bottom terminals	Top/Bottom terminals
Dimensions and weight				
Dimensions (H x D x W)		mm	85 x 69 x 35 mm	85 x 69 x 35 mm
Weight		g	180	180
Combinable with accessories and auxiliaries	Auxiliary conta	ct, signal	contact/auxiliary switch, shunt trip, und	ervoltage release, overvoltage release

S-ARC1, B and C characteristic



S-ARC1, B and C characteristics

Function: protection of end user single-phase circuits against short-circuit currents, overload, earth arc faults, parallel arc faults and series arc faults.

Application: residential, commercial Standard: IEC 62606; EN 62606; IEC 60898-1; EN 60898-1 Icn = 6 000 A

B-Characteristic

No. of poles	Rated	Bbn 8012542	Order details		Price 1 piece	Weight 1 piece	
	current In A	EAN	Type code	Order code		kg	pc.
	6	750130	S-ARC1 B6	2CSA255901R9065		0.18	1
	10	178132	S-ARC1 B10	2CSA255901R9105		0.18	1
	13	750031	S-ARC1 B13	2CSA255901R9135		0.18	1
	16	178033	S-ARC1 B16	2CSA255901R9165		0.18	1
1+N	20	749936	S-ARC1 B20	2CSA255901R9205		0.18	1
	25	341116	S-ARC1 B25	2CSA255901R9255		0.18	1
	32	341017	S-ARC1 B32	2CSA255901R9325		0.18	1
	40	340812	S-ARC1 B40	2CSA255901R9405		0.18	1

C-Characteristic

No. of poles	Rated	Bbn 8012542	Order details		Price 1 piece	Weight 1 piece	
	current In A	EAN	Type code	Order code		kg	pc.
	6	177937	S-ARC1 C6	2CSA255901R9064		0.18	1
	10	749837	S-ARC1 C10	2CSA255901R9104		0.18	1
	13	500735	S-ARC1 C13	2CSA255901R9134		0.18	1
4.81	16	886136	S-ARC1 C16	2CSA255901R9164		0.18	1
1+N	20	175438	S-ARC1 C20	2CSA255901R9204		0.18	1
	25	374114	S-ARC1 C25	2CSA255901R9254		0.18	1
	32	374015	S-ARC1 C32	2CSA255901R9324		0.18	1
	40	373919	S-ARC1 C40	2CSA255901R9404		0.18	1

S-ARC1 M, B and C characteristic



S-ARC1 M, B and C characteristics

Function: protection of end user single-phase circuits against short-circuit currents, overload, earth arc faults, parallel arc faults and series arc faults.

Application: residential, commercial Standard: IEC 62606; EN 62606; IEC 60898-1; EN 60898-1 Icn = 10 000 A

S-ARC1 M - B characteristics

No. of poles	Rated	Bbn 8012542	Order details		Price 1 piece	Weight 1 piece	
	current In A	EAN	Type code	Order code		kg	pc.
	6	374312	S-ARC1 M B6	2CSA275901R9065		0.18	1
	10	342113	S-ARC1 M B10	2CSA275901R9105		0.18	1
	13	342014	S-ARC1 M B13	2CSA275901R9135		0.18	1
45.11	16	342212	S-ARC1 M B16	2CSA275901R9165		0.18	1
1P+N	20	341215	S-ARC1 M B20	2CSA275901R9205		0.18	1
	25	341413	S-ARC1 M B25	2CSA275901R9255		0.18	1
	32	341314	S-ARC1 M B32	2CSA275901R9325		0.18	1
	40	339915	S-ARC1 M B40	2CSA275901R9405		0.18	1

S-ARC1 M - C characteristics

No. of poles	Rated	Bbn 8012542	Order details		Price 1 piece	Weight 1 piece	Pack unit
	current In A	EAN	Type code	Order code		kg	pc.
	6	339816	S-ARC1 M C6	2CSA275901R9064		0.18	1
	10	339717	S-ARC1 M C10	2CSA275901R9104		0.18	1
	13	339618	S-ARC1 M C13	2CSA275901R9134		0.18	1
1 D . N	16	340416	S-ARC1 M C16	2CSA275901R9164		0.18	1
1P+N	20	340317	S-ARC1 M C20	2CSA275901R9204		0.18	1
	25	340218	S-ARC1 M C25	2CSA275901R9254		0.18	1
	32	340119	S-ARC1 M C32	2CSA275901R9324		0.18	1
	40	340010	S-ARC1 M C40	2CSA275901R9404		0.18	1

AFDD DS-ARC1:

Arc Fault Detection Device Integrated with RCBO

Easy to install

Twin terminals for separate feeding with busbar and cables.
Connection possible both from top and bottom side.

Test pushbutton and self test

White test pushbutton to verify the correct functioning of RCD. Orange test pushbutton to verify the correct functioning of AFDD.

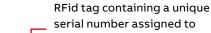
Internal self test is also continuously running in order to check the arc detection circuit.

LED for troubleshooting

LED troubleshooting indicator to monitor the operation of the AFDD and give indication of the cause of the trip. Possibility to recall in memory the last tripping due to arc fault and overvoltage.

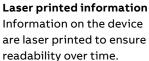
Contact position indicator (CPI)


To always know the status of the contacts (red: closed; green: open) Independent from the toggle position



Anti counterfeiting

ABB in order to authenticate the product.





Combination with auxiliary elements

Platform suitable for combination with System pro M compact® accessories. Combination possible also with auxiliary for bottom fitting.

The DS-ARC1 is the new 1P+N Arc Fault Detection Device (AFDD) with an integrated residual current circuit breaker with overcurrent protection (RCBO) in only three module width.

The series offers a complete protection against arc faults and overvoltage, reducing the risk of fire. The integrated RCBO is adding protection against overcurrent and earth fault currents: compact solution for a complete protection of people and valuable assets.



LED for easy troubleshooting

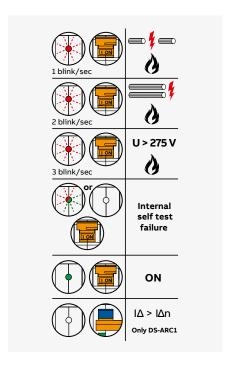
LED to monitor the correct working conditions of the device and have an easier troubleshooting in case of trip. Consequently the downtime for maintenance can be reduced.

- Toggle ON: GREEN LED
- Toggle OFF: LED OFF
- Different indications after the trip, after reclosing the toggle
- Possibility to recall in memory the last tripping due to arc fault and overvoltage



LED color	Blink/ sec	Signalling duration	Cause of trip
Green		Permanent	Manual trip, manual test , overcurrent
Red blinking	1	5 sec	Series arc
Red blinking	2	5 sec	Parallel arc
Red blinking	3	5 sec	Over voltage

In case of internal self test failure, the led can switch off or start blinking green/red alternatively.



Dedicated sticker for LED

Dedicated sticker that summarizes the LED function is present in addition to the instructions sheet.



Double slot terminals

Fail-safe terminals to avoid improper connection. Two slots of different dimensions (25 mm² and 10 mm²) available to allow the connection both with cables and busbars. Connection possible both from top and bottom side. Standard System pro M compact® clip ensures a stable fixing on DIN rail and easy and fast mounting and dismounting operations.



Compatibility with busbars

A quick and easy installation is possible in one step using dedicated busbars for DS-ARC1 installation no additional cables required for the wiring.



Earth fault indicator

Blue flag on the toggle to identify earth fault trips, making the troubleshooting easier while reducing the downtime for maintenance operations. In case of earth fault trip, after reclosing the toggle, the LED becomes green.

DS-ARC1 arc fault detection device with integrated RCBO – technical data

				DS-ARC1	DS-ARC1 M	
	Standards			IEC/EN 62606; IEC/EN 6	51009-1; IEC/EN 61009-2-1	
Electrical	Type (wave form of the earth leakage sensed)				A	
Functions	Number of poles			16	P + N	
	Rated current I _n		Α	6 ≤ l	In ≤ 20	
	Rated sensitivity IΔn		Α	C	0.03	
	Rated voltage U _e		V	230) – 240	
	Insulation voltage U _i		٧	500	O V AC	
	Overvoltage category				III	
	Pollution degree				2	
	Operating voltage of RCD circuit test U,		٧	170	- 264	
	Threshold for protection against overvoltage	٧	2	275		
	Rated frequency		Hz	50/60		
	Rated breaking capacity acc. to IEC/EN 61009-1	ultimate I	Α	6000	10000	
	Rated breaking capacity acc. to IEC/EN 60947-2	ultimate I	kA	7.5	10	
	(only referring to short circuit test)	service I _{cs}	kA	6 7.5		
	Rated residual breaking capacity I∆m	C3	Α	6	000	
	Rated impulse withstand voltage (1.2/50) U _{imp}		kV		4	
	Dielectric test voltage at ind. freq. for 1 min.		kV	2.5 (50/6	0 Hz, 1 min.)	
		B: 3 I _n ≤ I _m ≤ 5 I _n				
	Thermomagnetic release – characteristic	C: 5 I _n ≤ I _m ≤ 10 I _n				
	Energy limiting class				3	
	Surge current resistance (wave 8/20)				NA	
	Housing			Insulation gr	oup I, RAL 7035	
Main features	Toggle				on group II, able in ON-OFF-positions	
	Contact position indication			Green/re	ed window	
	Earth fault trip indication			Blue flag on toggle		
	Electrical life			10000 operations		
	Mechanical life			20000 0	perations	
	Protection degrees as to EN COE 20	housing		II	P4X	
	Protection degree acc. to EN 60529	terminals		I	P2X	
	Shock resistance acc. to IEC/EN 60068-2-27			25 g – 2 sh	ocks – 13 ms	
	Vibration resistance acc. to IEC/EN 60068-2-6			0.2 mm or 5 g – 20 c	ycles at 5 150 5 Hz	
	Environmental conditions (damp heat) acc. to IEC/EN 60068-2-30		°C/ RH	28 cycles with 55°C/90 -	- 96% and 25°C/95 – 100%	
	Reference temperature for setting of thermal element		°C		30	
	Ambient temperature (with daily average ≤ +35 °C)		°C	-25	+55	
	Storage temperature		°C	-40	+70	
Assembly	Terminal type	top/bottom			rlinder-lift terminal (shock- rected)	
	Terminal size for cables	top/bottom	mm²	25	5/25	
	Terminal size for busbars	top/bottom	mm²	10	0/10	
	Tightening torque	top/bottom	Nm		2.8	
	Stripping length of the cable		mm		12	
	Mounting			on DIN rail EN 60715 (35 mi	m) by means of mounting cli	
	Mounting position				any	
	Supply from			Top/botto	om terminals	
Dimensions	Dimensions (H x D x W)		mm	85 × 6	69 × 52.5	
and weight	Weight		g	2	240	

DS-ARC1 and DS-ARC1 M



DS-ARC1, 6 kA, B and C characteristics

Function: protection of end user single-phase circuits against short-circuit currents, overload, earth arc faults, parallel arc faults, series arc faults, earth faults currents.

Application: residential, commercial Standard: IEC/EN 62606; IEC/EN 61009-1; IEC/EN 61009-2-1 Icn = 6 000 A

Number of poles	Rated residual currrent I∆m mA	Charac- teristics	Rated current I _n A	Bbn 8012542 EAN	Ordering details Type code	Order code	Weight 1 pcs kg	Pkg qty pce
			6	736516	DS-ARC1 B6 A30	2CSA255103R1065	0.240	1
			10	735618	DS-ARC1 B10 A30	2CSA255103R1105	0.240	1
1P+N	30	В	13	736417	DS-ARC1 B13 A30	2CSA255103R1135	0.240	1
			16	735519	DS-ARC1 B16 A30	2CSA255103R1165	0.240	1
			20	736318	DS-ARC1 B20 A30	2CSA255103R1205	0.240	1
			6	736110	DS-ARC1 C6 A30	2CSA255103R1064	0.240	1
			10	735212	DS-ARC1 C10 A30	2CSA255103R1104	0.240	1
1P+N	30	С	13	748311	DS-ARC1 C13 A30	2CSA255103R1134	0.240	1
			16	611110	DS-ARC1 C16 A30	2CSA255103R1164	0.240	1
			20	735113	DS-ARC1 C20 A30	2CSA255103R1204	0.240	1



DS-ARC1 M, 10 kA, B and C characteristics

Function: protection of end user single-phase circuits against short-circuit currents, overload, earth arc faults, parallel arc faults, series arc faults, earth faults currents.

Application: residential, commercial Standard: IEC/EN 62606; IEC/EN 61009-1; IEC/EN 61009-2-1 Icn = 10 000 A

Number of poles	Rated residual currrent IΔm mA	Charac- teristics	Rated current I _n A	Bbn 8012542 EAN	Ordering details Type code	Order code	Weight 1 pcs kg	Pkg qty pce
			6	734710	DS-ARC1 M B6 A30	2CSA275103R1065	0.240	1
			10	733812	DS-ARC1 M B10 A30	2CSA275103R1105	0.240	1
1P+N	30	В	13	734611	DS-ARC1 M B13 A30	2CSA275103R1135	0.240	1
			16	733713	DS-ARC1 M B16 A30	2CSA275103R1165	0.240	1
			20	734512	DS-ARC1 M B20 A30	2CSA275103R1205	0.240	1
			6	734314	DS-ARC1 M C6 A30	2CSA275103R1064	0.240	1
			10	733416	DS-ARC1 M C10 A30	2CSA275103R1104	0.240	1
1P+N	30	С	13	748113	DS-ARC1 M C13 A30	2CSA275103R1134	0.240	1
			16	611011	DS-ARC1 M C16 A30	2CSA275103R1164	0.240	1
			20	748014	DS-ARC1 M C20 A30	2CSA275103R1204	0.240	1