

TECHNICAL DATA SHEET

Stanilite®

Economy e-Luna circular LED



Ra	ng	jе

Economy range

Product group

Circular LED



Features

AC/EM unit



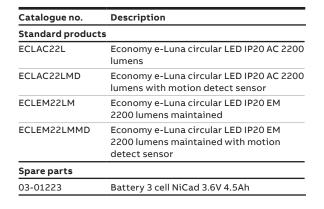
- · Ceiling or wall mount
- IP20
- Indoor use only

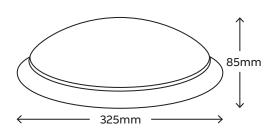


- High efficiency LEDs
 Long LED life 50,000 hours with low maintenance suitable for difficult to access areas
- Colour temperature 4,000K
- High colour rendering index CRI >80
- High temperature NiCad batteries

Motion detect option

- Microwave motion detect sensor with settings for delay time, detection range and light value function
- Luminaire is not switched on if there is adequate ambient illumination in the area sensed
- Energy-efficient and cost-effective operation thanks to "corridor function" which dims the light to only 10% output with no movements detected and increase the light back to 100% when presence is detected
- Maximum installation height 5m; variable 0.5 5.0m



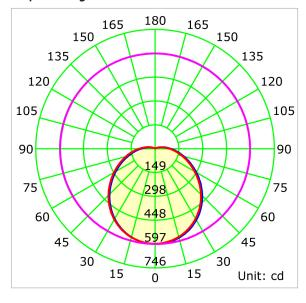


Dimensions					
	Diameter	Height (incl. diffuser)			
	325mm	85mm			
Weight					
	Model	Weight			
	AC	1.2kg			
	EM	1.7kg			
Construction					
	Part	Construction			
	Base	Metal white powder coated finish			
	Diffuser	Acrylic			

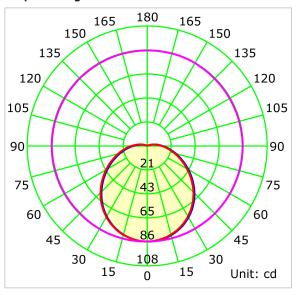
Light source					
	Model	Light sour	ce		
	AC/EM	LED strip 23W			
Power consumption					
	Model	Normal	S/A off	Standby	
	AC	26.5W	N/A	N/A	
	AC motion detect	28.0W	N/A	4.0W	
	EM	31.0W	4.6W	N/A	
	EM motion detect	32.5W	4.5W	9.0W	
			Note: Standby f	or motion detect versions only, AC l	ight dimme
Photometrics					
	Model	Class	Classificat	ion	
	EM ceiling mount	Co	D32		
		C 90	D32		
	EM wall mount	Co	D16		
		C 90	D16		
				Note: Prelin	ninary resul

- AC designed to comply with AS/NZS60598.2.1 and meet relevant Australian EMC standards
- EM designed to comply with AS2293.3 and meet relevant Australian EMC standards

AC polar diagram



EM polar diagram



Note on AC/EM polar diagrams:
- Legend C0-C180 blue, C90-C270 red, G1 pink