# **Type DSM Current Transformer**

600 Volt, 10 kV BIL, Indoor Product Bulletin 1VAP428621-DB





# **Product Features**

- 600 Volt Indoor
- 10 kV BIL
- 25 through 400 Hertz
- Primary Amperes 100-6000
- Mechanical Rating: 180 x rated current
- Thermal Rating: Refer to table on page 4
- Continuous Current Rating Factor: Refer to table on page 4
- UL Recognized Component; File No. E96461



# **Application**

The DSM current transformer is dimensioned for bus structure mounting on Cutler Hammer DS circuit breakers for metering applications.

## **Construction Features**

The DSM-16 and DSM-32 have a ring-type core that is insulated and toroidally wound with a fully distributed secondary winding. The protective case, made of an impact-resistant polycarbonate, is assembled using self-tapping screws.

The DSM-40 has a ring-type core that is insulated and toroidally wound with a fully distributed secondary winding. The entire assembly is encapsulated in polyurethane.

# **Secondary Terminals**

Secondary terminals are 10-32 brass terminal studs with hardware.

#### Curves

Saturation, overcurrent, ratio correction factor, and phase-angle curves are available upon request.

#### **Test Reports**

IEEE test reports are stored electronically and can be e-mailed in various formats at the time of shipment.

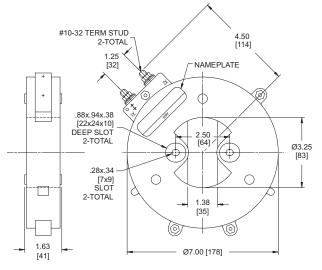
#### **Standards**

This unit meets all applicable IEEE and NEMA standards and is a UL Recognized Component.

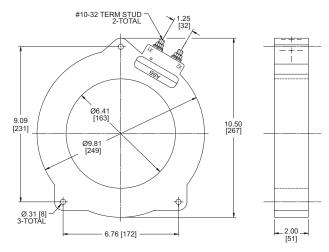
# **Unit Dimensions**





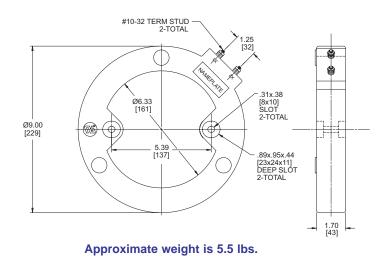


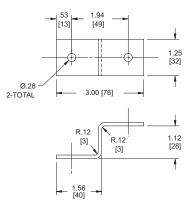
Approximate weight is 5 lbs.



Approximate weight is 7 lbs.

## Type DSM-32 with Optional Mounting Feet





Note: Mounting feet required on Phase B only.

Note: Metric dimensions are displayed in [mm].

# **Selection Guide**

Primary Ampere	Continuous Current Rating		IEEE Metering Accuracy					Thermal	Style
Rating	30° C	55° C	B-0.1	B-0.2	B-0.5	B-0.9	B-1.8	Rating*	Number
Type DSM-16 (800-2000 A DS Breaker)									
100	2.0	1.5	1.2	-	-	-	-	100	449D701G01
150	2.0	1.5	1.2	-	-	-	-	100	449D701G02
200	2.0	1.5	1.2	1.2	-	-	-	100	449D701G03
300	2.0	1.5	0.6	0.6	1.2	2.4	-	100	449D701G04
400	2.0	1.5	0.3	0.6	1.2	1.2	-	100	449D701G05
600	1.5	1.0	0.3	0.3	0.6	1.2	1.2	80	449D701G06
800	1.5	1.0	0.3	0.3	0.3	0.6	1.2	80	449D701G07
1200	1.33	1.0	0.3	0.3	0.3	0.3	0.6	60	449D701G08
1500	1.33	1.0	0.3	0.3	0.3	0.3	0.6	60	449D701G18
1600	1.33	1.0	0.3	0.3	0.3	0.3	0.3	60	449D701G09
2000	1.33	1.0	0.3	0.3	0.3	0.3	0.3	60	449D701G10
Type DSM-32 (3200 A DS Breaker)									
2400	1.33	1.0	0.3	0.3	0.3	0.3	0.6	60	449D701G11
2500	1.33	1.0	0.3	0.3	0.3	0.3	0.6	60	449D701G14
3000	1.33	1.0	0.3	0.3	0.3	0.3	0.3	60	449D701G15
3200	1.33	1.0	0.3	0.3	0.3	0.3	0.3	60	449D701G12
4000	1.33	1.0	0.3	0.3	0.3	0.3	0.3	60	449D701G13
Type DSM-40 (4000 A DS Breaker)									
4000	1.33	1.0	0.3	0.3	0.3	0.3	0.3	60	151D026G01
5000	1.33	1.0	0.3	0.3	0.3	0.3	0.3	60	151D026G02
6000	1.33	1.0	0.3	0.3	0.3	0.3	0.3	60	151D026G03

Additional styles available upon request. Contact your ABB Sales Representative or call +1-252-827-3212 for more information. \* times normal, 1 second

# **Optional Accessories**

• Mounting Feet

809A495H01



ABB Inc. 3022 NC 43 North Pinetops, NC 27864 Tel: +1-252-827-3212 www.abb.com/mediumvoltage